

STORE SALES DASHBOARD

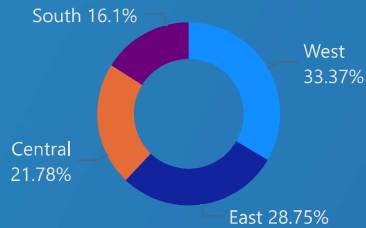
Central

East

South

West

Sum of Sales by Region



ORDERS

22K

SALES

1.57M

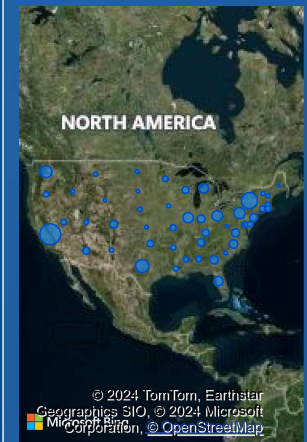
PROFITS

0.18M

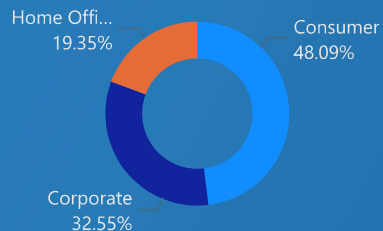
SHIP DAYS

4

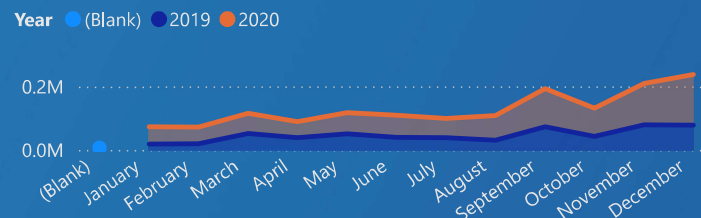
Sum of Sales and Sum of Profit by State



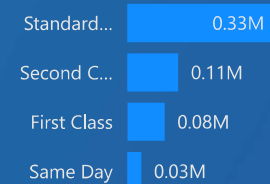
Sum of Sales by Segment



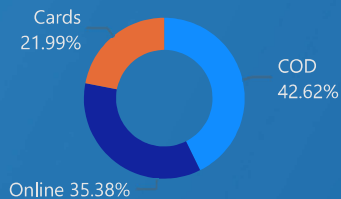
Sum of Sales by Month and Year



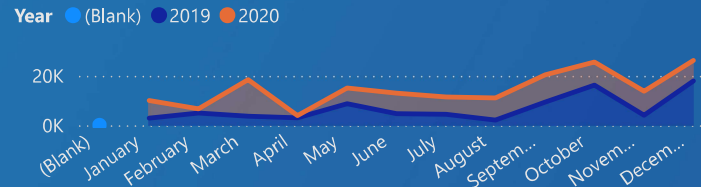
Sum of Sales by Ship Mode




Sum of Sales by Payment Mode



Sum of Profit by Month and Year



Sum of Sales by Category



Sum of Sales by Sub-Category

