

# HR ANALYTICS DASHBOARD

Count Of Employee

1470

Attrition

237

Attrition Rate

16.1%

Avg Age

37

Avg Salary

6.50K

Avg Years

7.0

Attrition Count by Gender

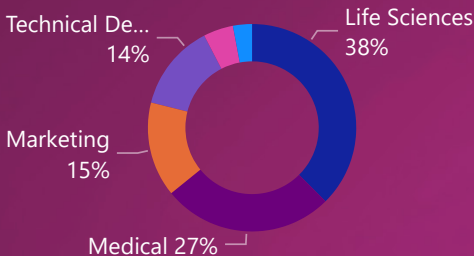
Male

Fem...

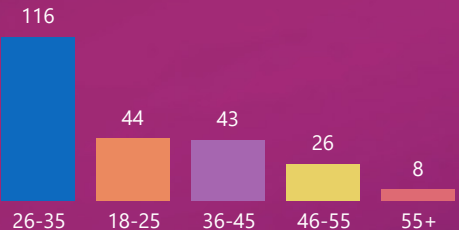
140

79

Attrition Count by EducationField




Attrition Count by AgeGroup



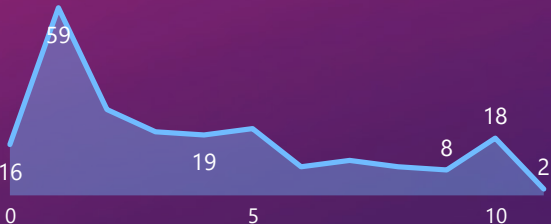
JobRole

	1	2	3	4	Total
Healthcare Representative	2	2	1	4	9
Human Resources	5	2	3	2	12
Laboratory Technician	20	8	21	13	62
Manager	1	2	1	1	5
Manufacturing Director	2	2	4	2	10
Research Director	0	1	1	0	2
Research Scientist	13	10	15	9	47
Sales Executive	16	9	18	14	57
Sales Representative	7	10	9	7	33
Total	66	46	73	52	237

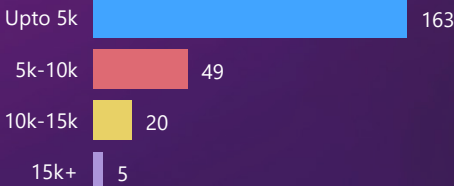
Attrition Count by JobRole



Attrition Count by YearsAtCompany



Attrition Count by SalarySlab



Department

- ☐ Select all
- ☐ Human Resources
- ☐ Research & Development
- ☐ Sales