

Credit Card Transaction Report

Q4

Q3

Q2

Q1

week_start_date

All

Revenue

55M

Total Interest

8M

Amount

45M

Count

656K

F

M

Silver

Blue

Gold

Platinum

Med


LOW

High

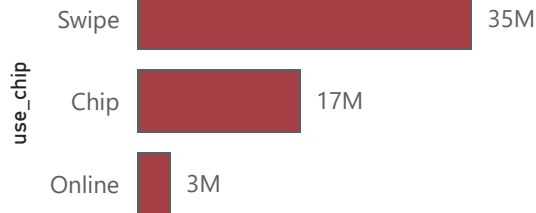
card_category	Sum of Revenue	Sum of total_trans_amt	Sum of interest_earned
Blue	46139521	36957875	64,95,887.74
Silver	5586343	4586746	8,12,081.28
Gold	2454073	2024078	3,73,784.16
Platinum	1135608	953314	1,61,629.05
Total	55315545	44522013	78,43,382.23

Sum of Revenue and Sum of total_trans_ct by qtr

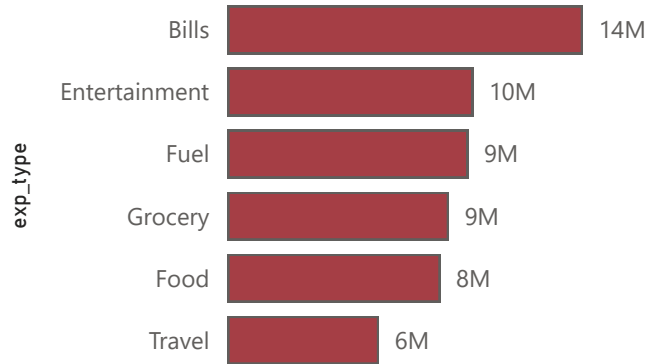
Sum of Revenue Sum of total_trans_ct



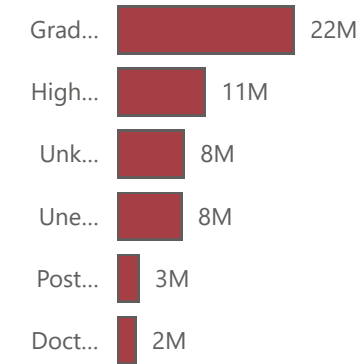
Use Chip



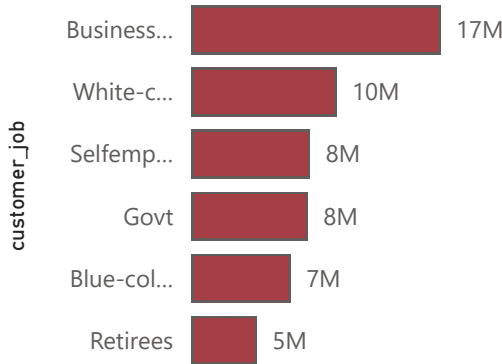
Revenue by exp_type



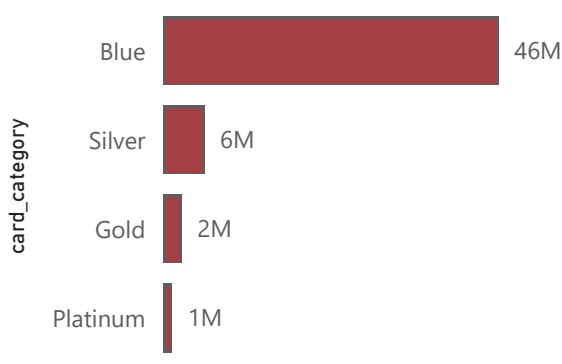
Education level



Sum of Revenue



Revenue by card category



Credit Card Customer Report

Q4

Q3

Q2

Q1

week_start_date

All

Revenue

55M

Total Interest

8M

Income

57...

CSS

3

M

F

Silver

Blue

Gold

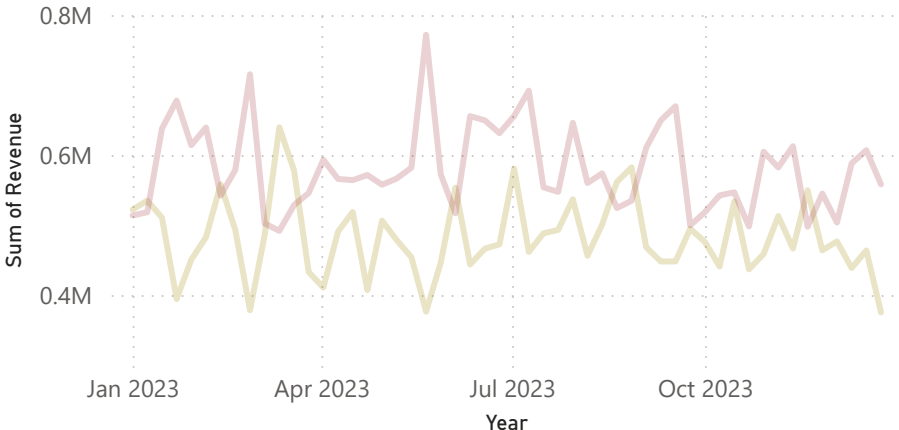
Platinum

Swipe

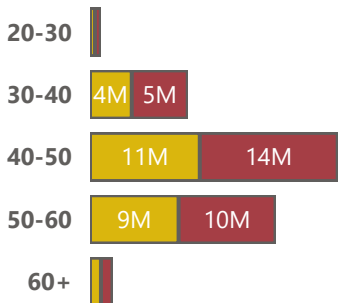
Online

Chip

Revenue by Week

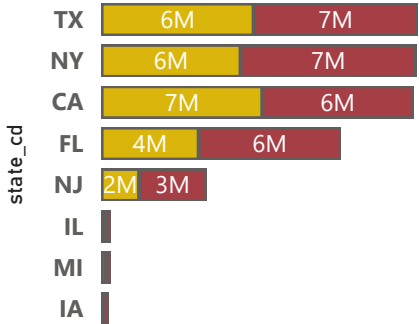


Revenue by Age group




Sum of Revenue	Sum of total_trans_amt	Sum of interest_earned	customer_job
17387850	14285412	25,39,390.31	Businessmar
10114685	8221742	14,41,073.93	White-collar
8261781	6395026	11,19,741.81	Selfemploye
8111727	6507875	11,60,016.37	Govt
6904307	5488838	9,52,800.57	Blue-collar
4535195	3623120	6,30,359.24	Retirees
55315545	44522013	78,43,382.23	

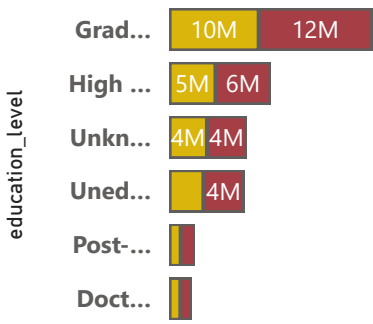
Revenue by state cd



Revenue by Income group



Revenue by education lvl



Revenue by customer job

