



MOBILE SALES DASHBOARD



Mobile Model

All

Payment Method

All

Brand

All

MTD

Same Period
Last Year

Total_Sales

769M



Total_Quantity

19K



Transaction

4K

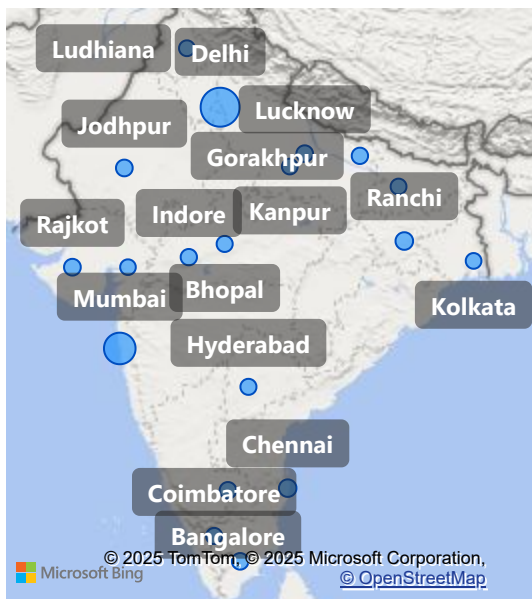


Average_Price

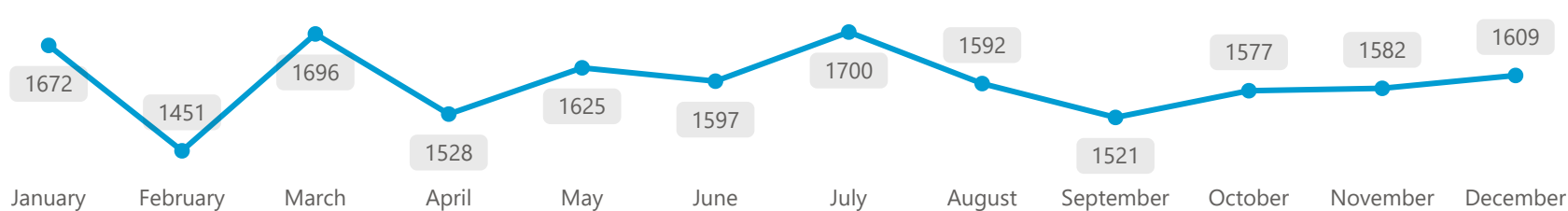
40.11K



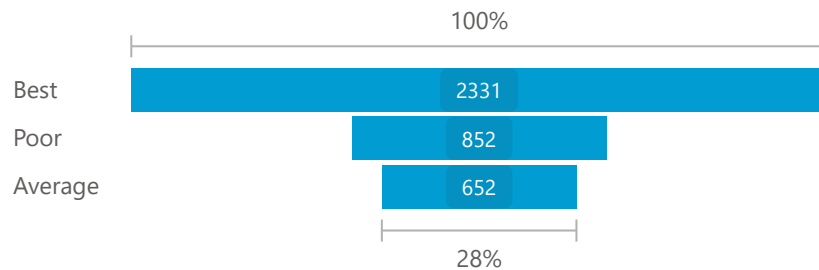
Total_Sales by City



Total_Quantity by Month



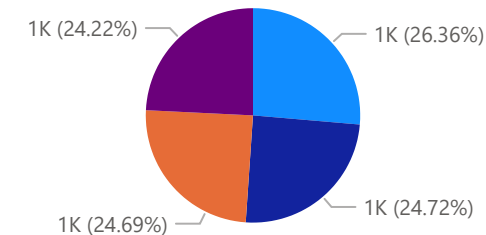
Customer Ratings by Rating Status



Transaction by Payment Method

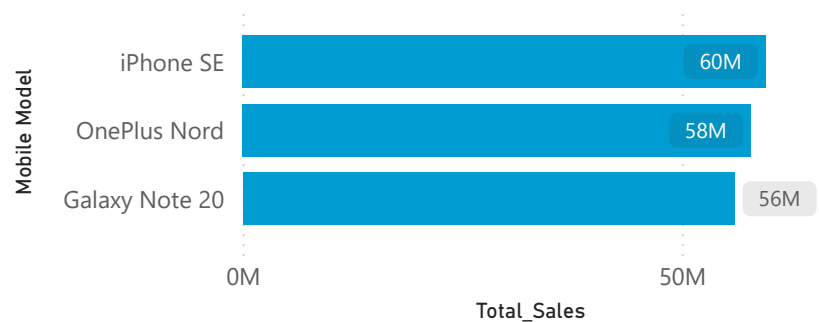
Payment Method

- UPI
- Debit Card
- Credit Card
- Cash




Brand	Total_Sales	Transaction
Apple	161615730	783
OnePlus	153719439	768
Samsung	160038055	775
Vivo	150078428	766
Xiaomi	143753337	743
Total	769204988	3835

Total_Sales by Mobile Model



Total_Sales by Day Name





MOBILE SALES DASHBOARD



Mobile Model

All

Payment Method

All

Year

2022

Dashboard

Same Period
Last Year

Total_Sales
23M



Total_Quantity
588



Transaction
110



Average_Price
39.95K



January

February

March

April

May

June

July

August

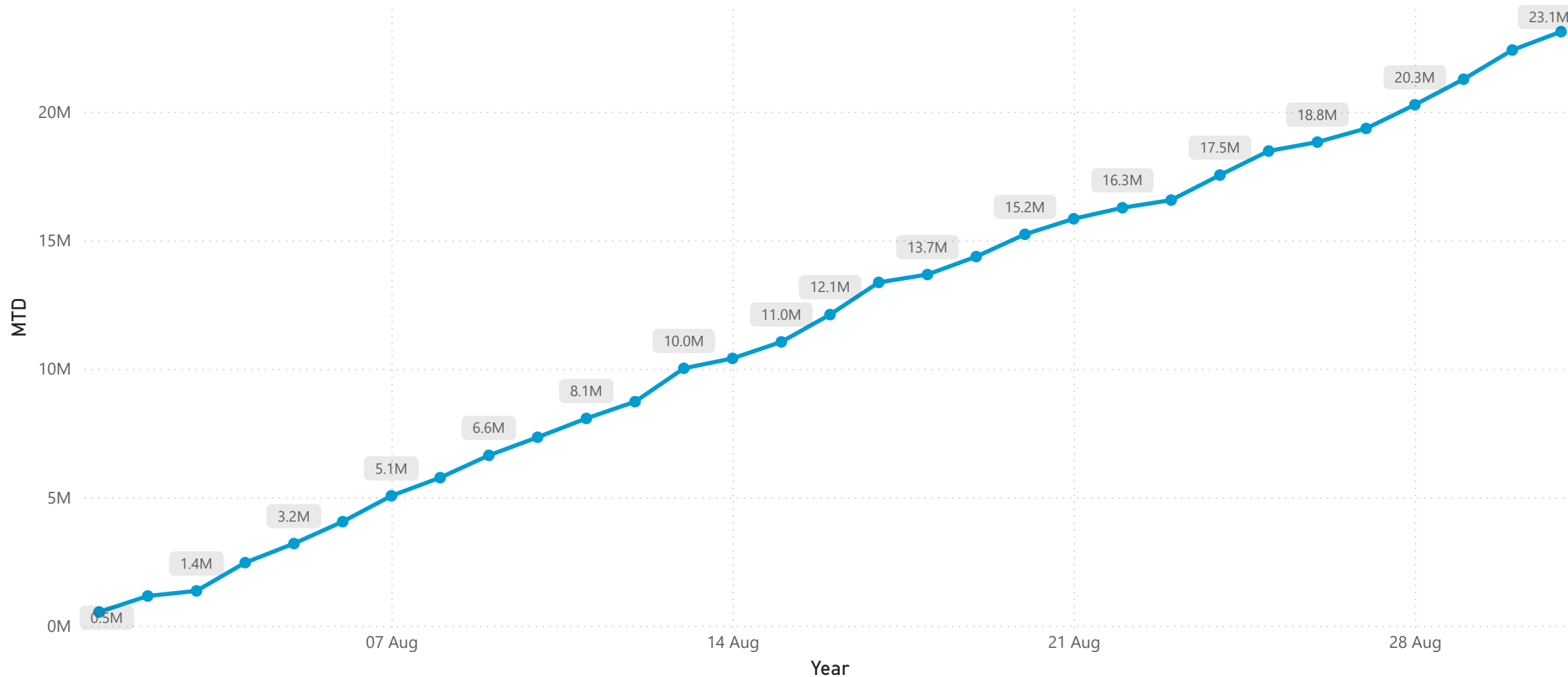
September

October

November

December

MTD by Year, Quarter, Month and Day





MOBILE SALES DASHBOARD



Mobile Model

All

Payment Method

All

Year, Quarter, Month, Day

2023

Dashboard

MTD

Total_Sales
253M



Total_Quantity
6K



Transaction
1K



Average_Price
39.73K



January

February

March

April

May

June

July

August

September

October

November

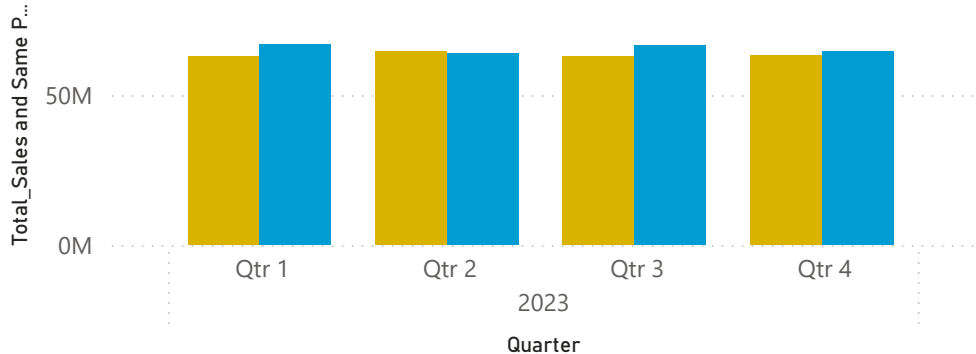
December

Year	Quarter	Month	Day	Total_Sales	Same Period Last Year
2023	Qtr 3	July	1	348477	1455650
2023	Qtr 4	October	10	677381	1426185
2023	Qtr 3	September	12	605333	1405440
2023	Qtr 4	November	30	722584	1399711
2023	Qtr 1	January	4	442307	1396072
2023	Qtr 1	March	29	230855	1362097
2023	Qtr 2	May	20	1274015	1325045
2023	Qtr 3	July	2	958916	1311359
2023	Qtr 4	November	11	508754	1303562
Total				253314219	261989840

2023	Qtr 3	July	1	348477	1455650
2023	Qtr 4	October	10	677381	1426185
2023	Qtr 3	September	12	605333	1405440
2023	Qtr 4	November	30	722584	1399711
2023	Qtr 1	January	4	442307	1396072
2023	Qtr 1	March	29	230855	1362097
2023	Qtr 2	May	20	1274015	1325045
2023	Qtr 3	July	2	958916	1311359
2023	Qtr 4	November	11	508754	1303562

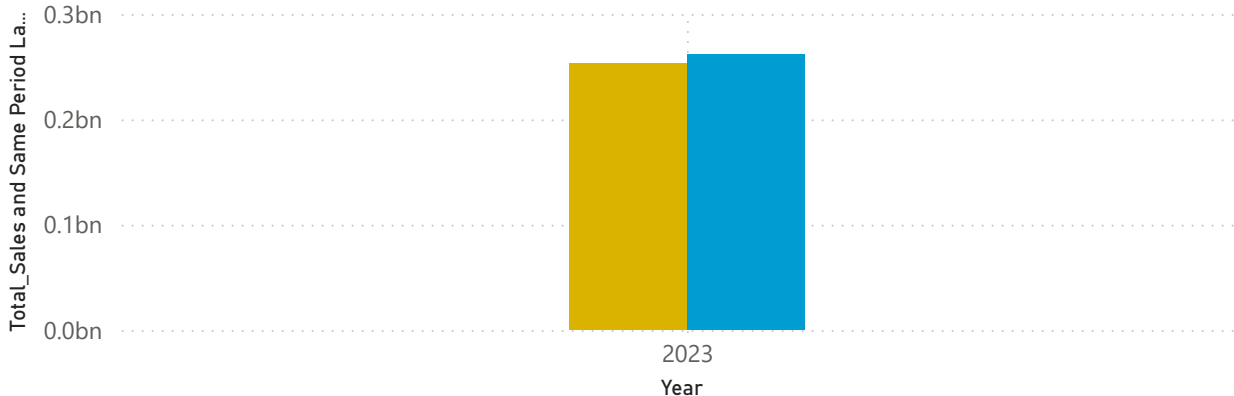
Total_Sales and Same Period Last Year by Year and Quarter

Total_Sales Same Period Last Year



Total_Sales and Same Period Last Year by Year

Total_Sales Same Period Last Year



Total_Sales and Same Period Last Year by Month

Total_Sales Same Period Last Year

