

## Credit Card Customer Report

Revenue

55M

Income

576M

Transaction Count

656K

CSS

3.19

Q4 Q3 Q2 Q1

M

30M

F

25M

Week\_Start\_Date

All

F

M

Medium

Low

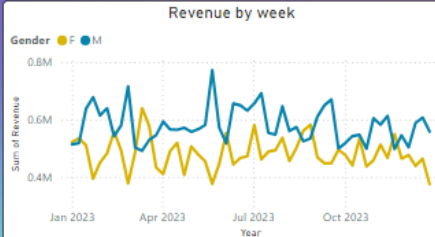
High

Silver

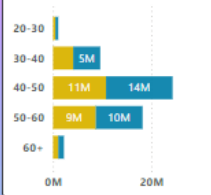
Blue

Gold

Platinum

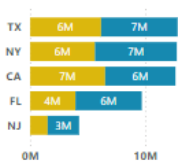


Revenue by Age group

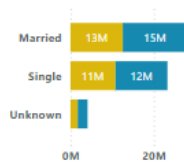


Customer_Job	Sum of Revenue	Sum of Income	Sum of Interest_Earned
Blue-collar	6904279	72262158	952801
Businessman	17387832	186959919	2539390
Govt	8111701	88773989	1160016
Retirees	4535184	48675030	630359
Selfemployed	8261758	75313288	1119742
White-collar	10114656	103930055	1441074
<b>Total</b>	<b>55315410</b>	<b>575914439</b>	<b>7843382</b>

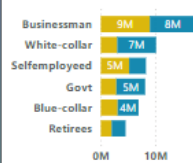
Revenue by state code



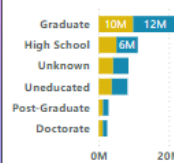
Revenue by Marital Status



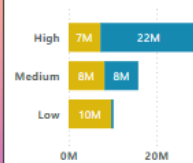
Revenue by job



Revenue by Education level



Revenue by Income group



## Credit Card Transaction Report

Revenue

55M

Transaction Amount

45M

Transaction Count

656K

Total interest

8M

Q4 Q3 Q2 Q1

Silver

Blue

Gold

Platinum

F

M

Week\_Start\_Date

All

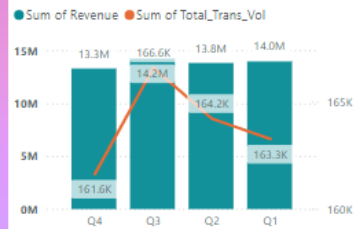
Medium

Low

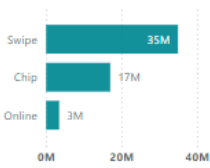
High

Card_Category	Sum of Revenue	Sum of Total_Trans_Amt	Sum of Interest_Earned
Blue	46139398	36957875	6495888
Silver	5586332	4586746	812081
Gold	2454072	2024078	373784
Platinum	1135608	953314	161629
<b>Total</b>	<b>55315410</b>	<b>44522013</b>	<b>7843382</b>

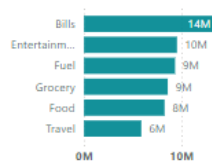
Qtr Revenue and Sum of Total\_Trans\_Vol by Qtr



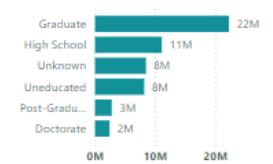
Revenue by use chip type



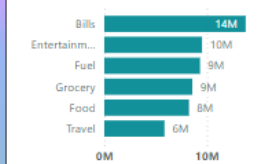
Sum of Revenue by Exp Type



Sum of Revenue by Education\_Level



Revenue by Exp Type



Revenue by Card Category

