

Credit Card Transaction Report

Revenue

55M

Total Interest

7.8M

Transaction
Amount

45M

Transaction
Count

656K

Card_Category	Sum of Revenue	Sum of Total_Trans_Amt	Sum of Interest_Earned
---------------	----------------	------------------------	------------------------

Blue	46139398	36957875	6495888
------	----------	----------	---------

Silver	5586332	4586746	812081
--------	---------	---------	--------

Gold	2454072	2024078	373784
------	---------	---------	--------

Platinum	1135608	953314	161629
----------	---------	--------	--------

Total	55315410	44522013	7843382
-------	----------	----------	---------

Q4

Q3

Q2

Q1

Week_Start_Date

All

F

M

Silver

Blue

Gold

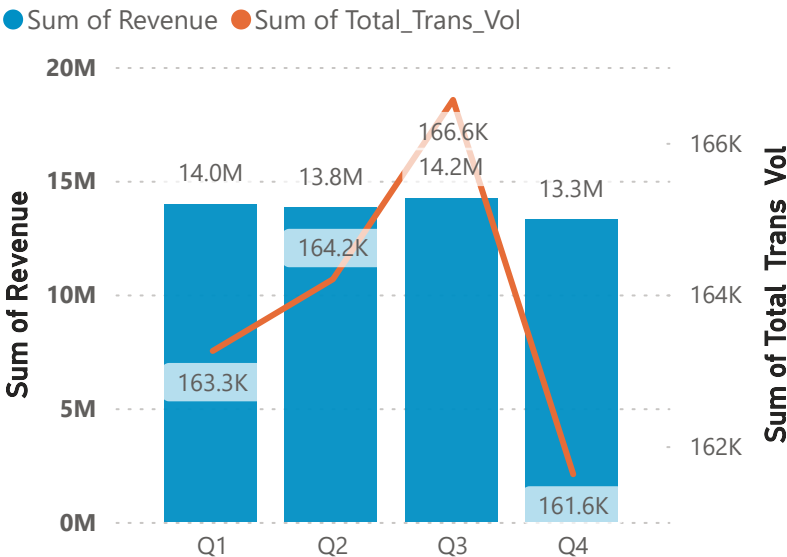
Platinum

Med

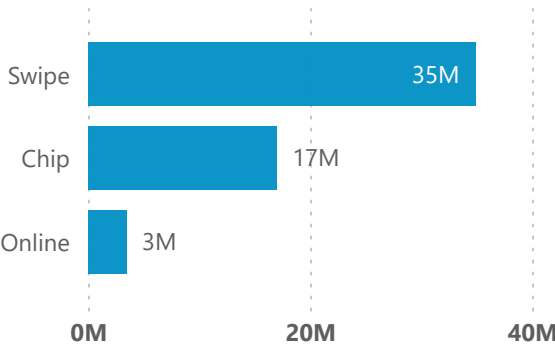
Low

High

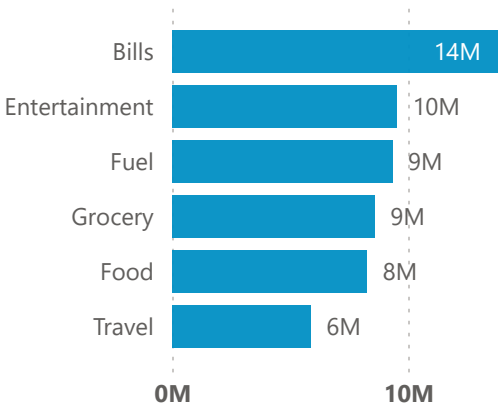
QTR Revenue and total trans count



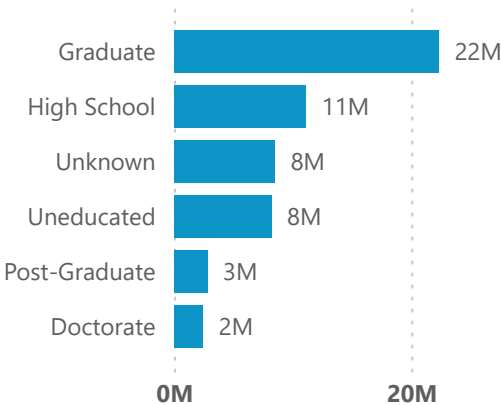
Revenue by use chip



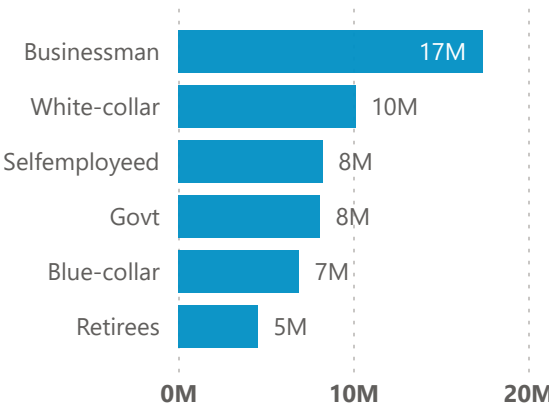
Revenue by Expenditure Type



Revenue by Education level



Revenue by Job



Revenue by Card Category

