

Home

Details

Actions

Others

HR Dashboard

Full Insights

Total Employees

1,470

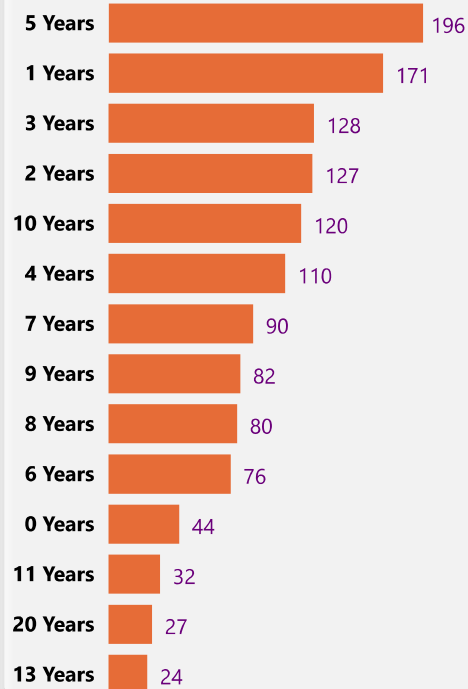


Male
882
60%

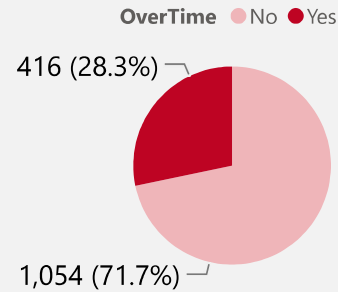


Female
588
40%

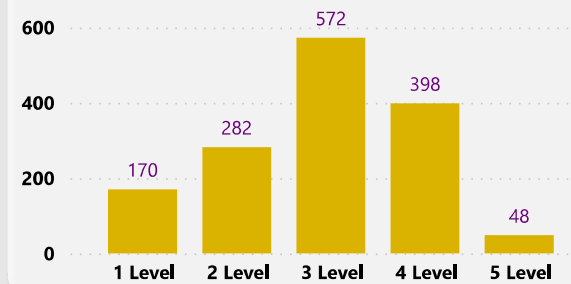
Service Years



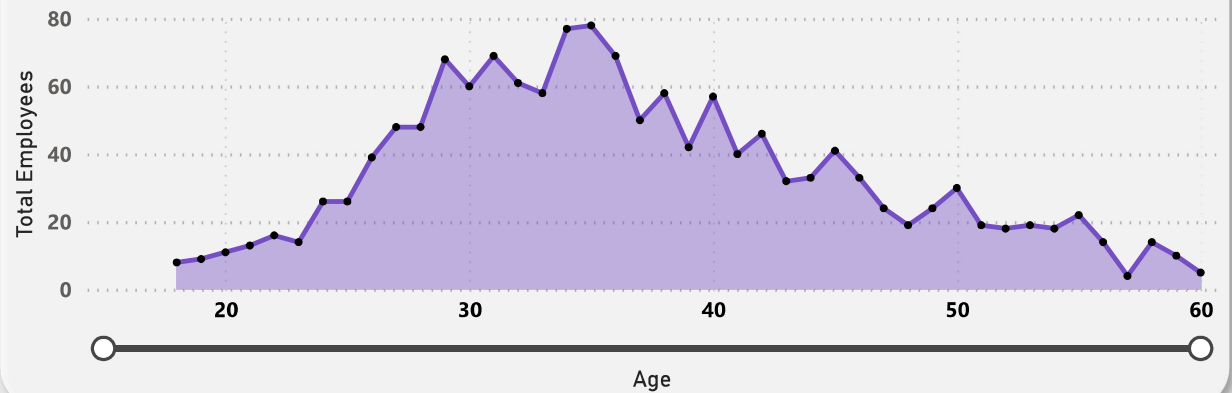
Emp by OverTime



Total Employees by Job level



Total Employees by Age





Home

Details

Actions

Others

HR Dashboard

Full Insights

Total Employees

1,470



Male
882
60%



Female
588
40%

Due for
Promotion

72

4.9%

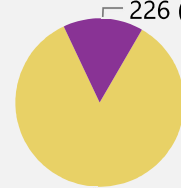
Not due for
Promotion

1398

95.1%

Emp Rating

● 3
● 4



1,244 (84...)

226 (15...)

On Services

1445

98.30%

Retrenched

25

1.70%

Emp No.	Employee Name	% Salary Hike	Monthly Income	Promotion
259	Valene Z Woodmansee	14	19999	1
1282	Garrett S Nolette	24	19847	1
1740	Taylor Thill	14	19833	1
1867	Jamel Meaney	12	19665	1
549	Laurena P Caston	11	19566	1
58	Stephan Q Ranger	12	19545	1
162	Walton S Keim	13	19537	1
444	Therese Q Belden	15	19272	1
Total		1118	922248	72

Employee name	Age	Retrenched
Adalberto W Creek	52	1
Bennie E Manfredi	55	1
Detra D Rymer	52	1
Eldridge B Bose	51	1
Elsy B Latta	50	1
Fernando S Korhonen	46	1
Garnett Dryer	50	1
Garrett Nolette	55	1
Total	1299	25

Home

Details

Actions

Others

HR Dashboard

Full Insights

Total Employees

1,470



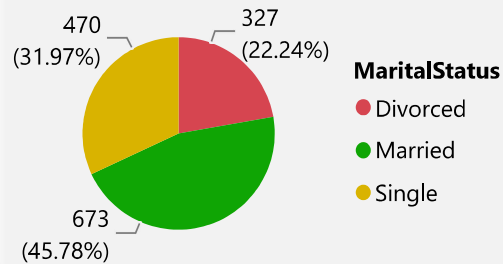
Male
882
60%



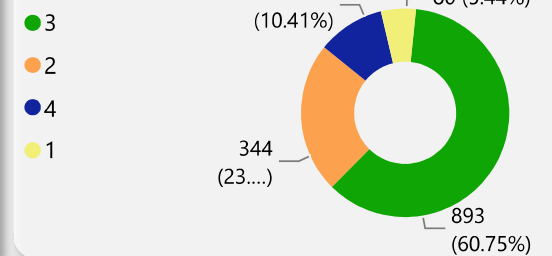
Female
588
40%

Job Role	Total Employees
Healthcare Representative	131
Human Resources	52
Laboratory Technician	259
Manager	102
Manufacturing Director	145
Research Director	80
Research Scientist	292
Sales Executive	326
Sales Representative	83
Total	1,470

Marital Status

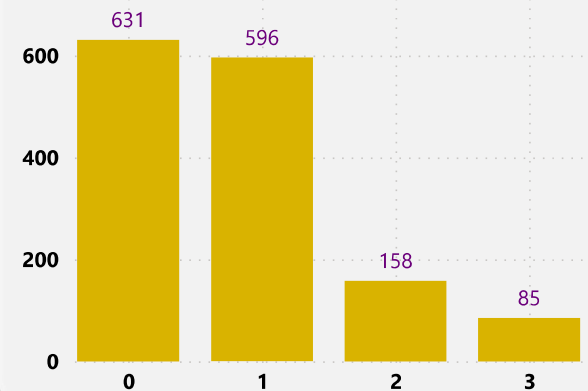


WorkLifeBalance



Education Field	Total Emp
Human Resources	27
Life Sciences	606
Marketing	159
Medical	464
Other	82
Technical Degree	132
Total	1,470

Stock Option Level



Home

Details

Actions

Others

HR Dashboard

Full Insights

Total Employees

1,470

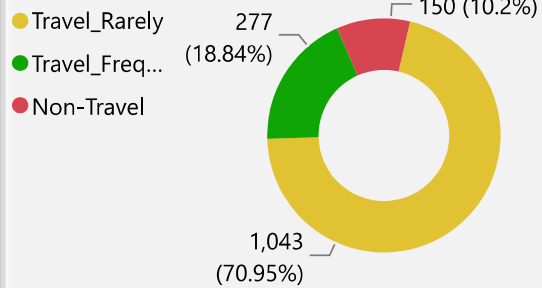


Male
882
60%

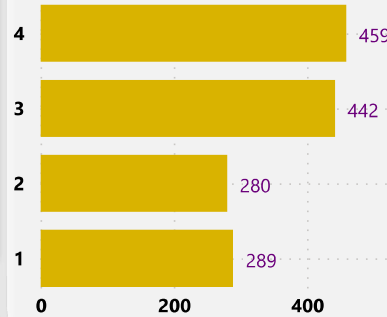


Female
588
40%

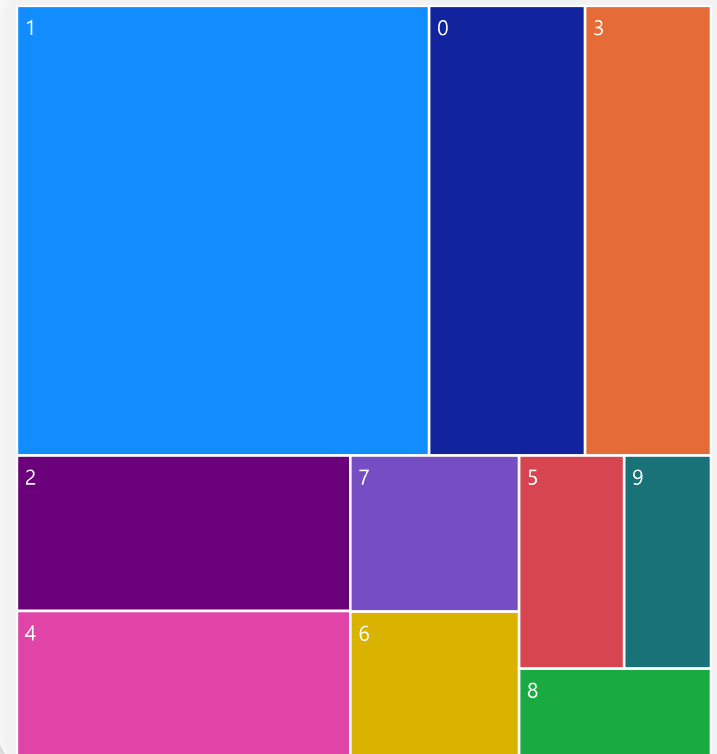
Business Travel



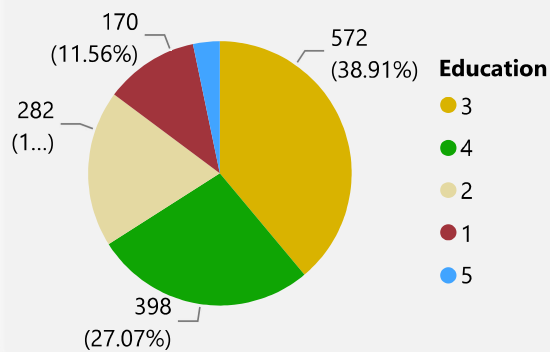
Total Employees by JobSatisfaction



No. of Companies Worked by emp



Emp by Education



Department	Total Emp
Research & Development	961
Sales	446
Human Resources	63
Total	1,470