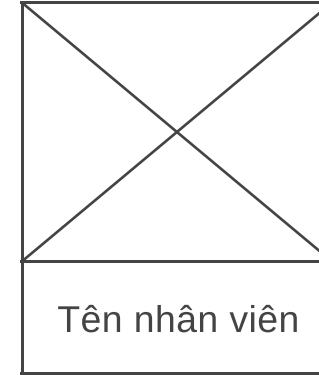
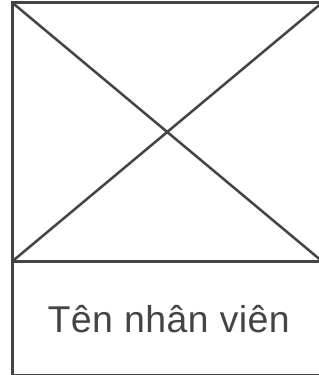
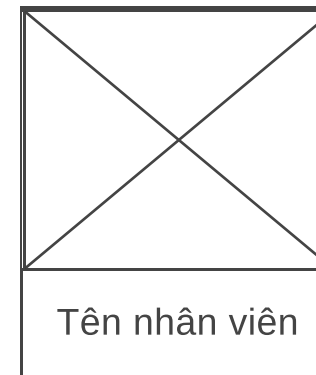
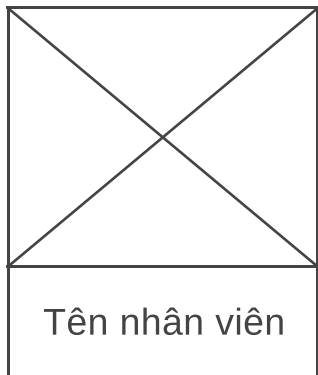
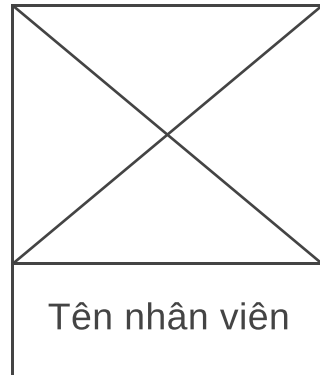
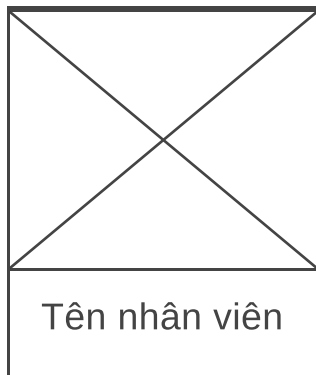
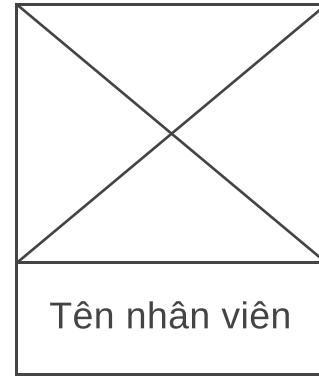
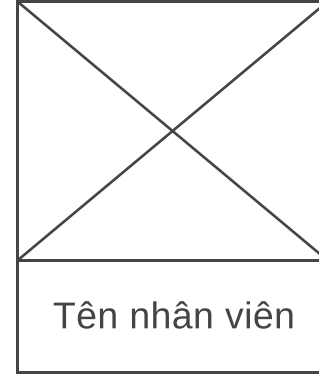
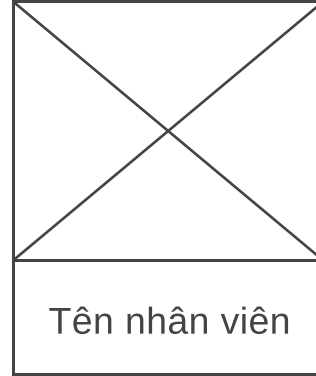
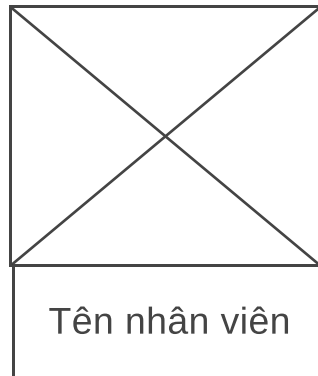
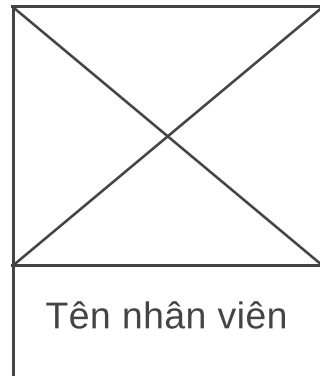
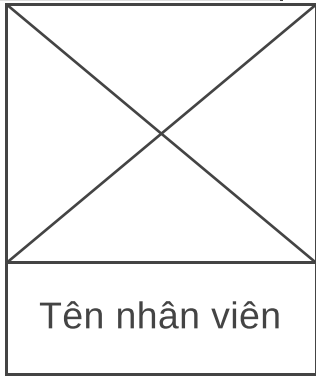
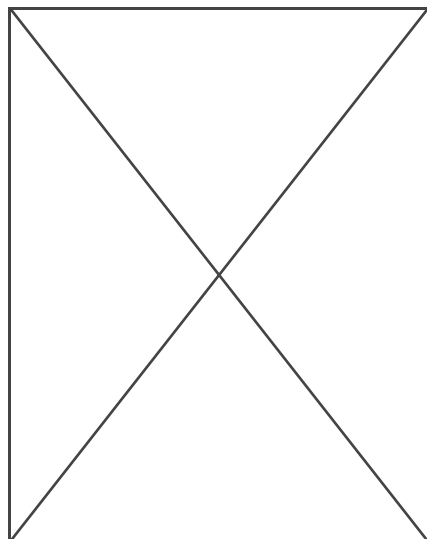


Nhân viên



Nhân viên / Tên NV



A horizontal bar chart titled 'U.S. should take action to address climate change' showing the percentage of respondents who believe the U.S. should take action to address climate change, broken down by age group. The x-axis represents the percentage from 0 to 100. The y-axis lists age groups. The bars are dark gray.

Age Group	Percentage
18-29	88%
30-49	98%
50-69	100%
70+	97%
18-29	40%
30-49	98%
50-69	98%
70+	97%
18-29	97%
30-49	97%
50-69	93%



Response	Percentage
Yes, the president is a threat to the country's security	85%
No, the president is not a threat to the country's security	15%

Response	Percentage
Yes, the current administration is responsible	85%
No, the current administration is not responsible	15%

Response	Percentage
Yes, the U.S. should take action to address climate change	90%
No, the U.S. should not take action to address climate change	10%

Response	Percentage
Yes, the president is a threat to the country's security	85%
No, the president is not a threat to the country's security	15%

Response	Percentage
Yes, the president is a threat to the country's security	85%
No, the president is not a threat to the country's security	15%

Response	Percentage
Yes, the president is a threat to the country's security	85%
No, the president is not a threat to the country's security	15%