

Cucumber Report

21-Jan-2024, 9:37:14 am

Start : Jan 21, 9:35:46.837 am

End : Jan 21, 9:37:13.115 am

Duration : 1 m 26.278 s

Features

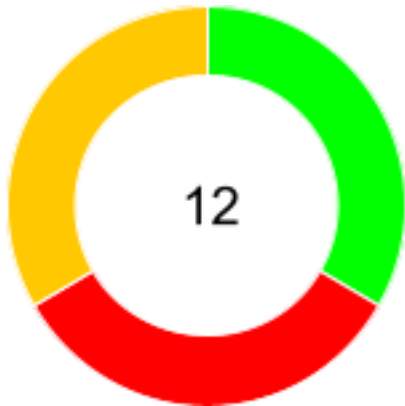
Scenarios

Steps

PASSED - 0
FAILED - 1
SKIPPED - 0

PASSED - 0
FAILED - 4
SKIPPED - 0

PASSED - 4
FAILED - 4
SKIPPED - 4



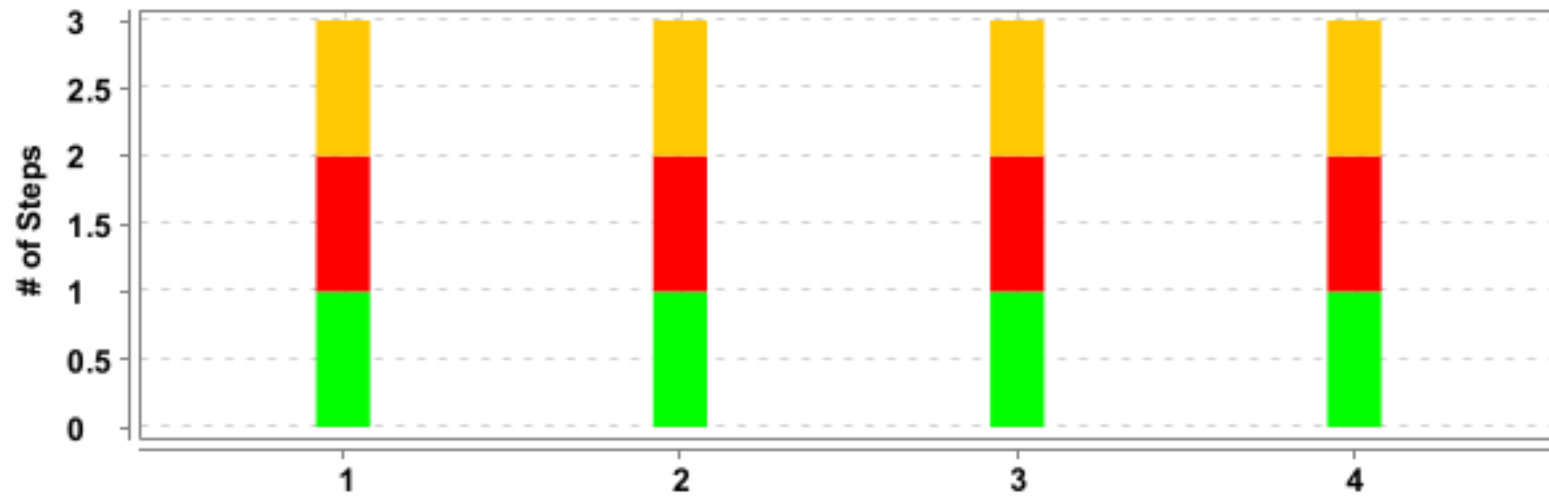
Feature		Scenario				Step			
Name	Duration	T	P	F	S	T	P	F	S
<u>Test Background Feature</u>	1 m 26.278 s	4	0	4	0	12	4	4	4

#	Feature Name	Scenario Name
1	<u>Test Background Feature</u>	<u>Login with valid credentials</u>
2		<u>Login with invalid credentials</u>
3		<u>Login with invalid credentials</u>
4		<u>Login with invalid credentials</u>

TAG	Scenario				Feature			
Name	<i>T</i>	<i>P</i>	<i>F</i>	<i>S</i>	<i>T</i>	<i>P</i>	<i>F</i>	<i>S</i>
@ValidCredentials	1	0	1	0	1	0	1	0
@InvalidCredentials	3	0	3	0	1	0	1	0





#	Feature Name	T	P	F	S	Duration
1	<u>Test Background Feature</u>	4	0	4	0	1 m 26.278 s

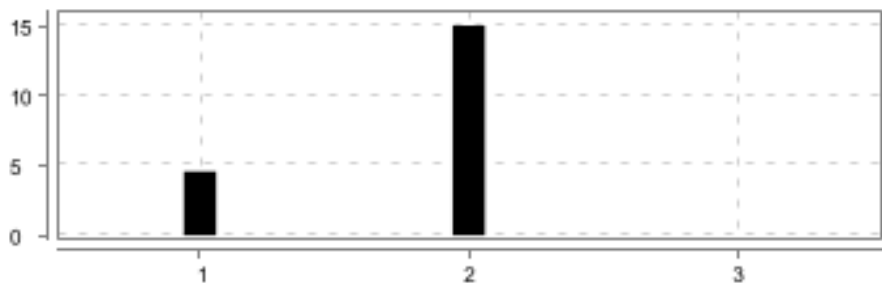



#	Feature Name	Scenario Name	T	P	F	S	Duration
1	<u>Test Background Feature</u>	<u>Login with valid credentials</u>	3	1	1	1	23.536 s
2		<u>Login with invalid credentials</u>	3	1	1	1	21.095 s
3		<u>Login with invalid credentials</u>	3	1	1	1	20.244 s
4		<u>Login with invalid credentials</u>	3	1	1	1	21.330 s

Test Background Feature

FAILED	DURATION - 1 m 26.278 s	Scenarios Total - 4 Pass - 0 Fail - 4 Skip - 0		Steps Total - 12 Pass - 4 Fail - 4 Skip - 4	
/ 9:35:46.837 am // 9:37:13.115 am /					

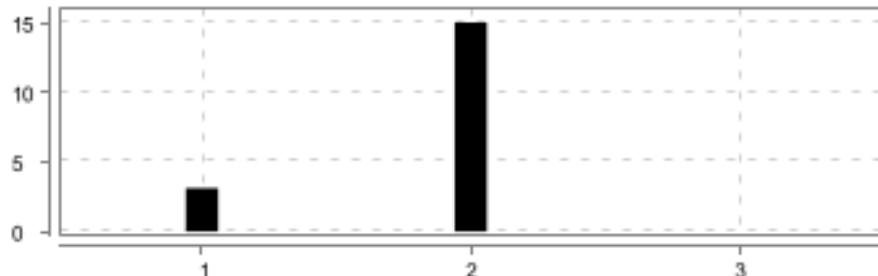

Login with valid credentials

FAILED	DURATION - 23.536 s		Steps Total - 3 Pass - 1 Fail - 1 Skip - 1	
/ 9:35:46.845 am // 9:36:10.381 am /				
Test Background Feature				
@ValidCredentials				

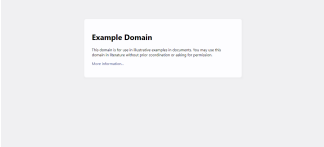
#	Step / Hook Details	Status	Duration
1	Given User is on HRMLLogin page "https://example.com"	PASSED	4.571 s
2	When User enters username as "Admin" and password as "admin123" org.openqa.selenium.NoSuchElementException: no such element: Unable to locate element: {"method":"css selector","selector":"*[name='username']"} (Session info: chrome=120.0.6099.225) For documentation on this error, please visit: https://www.selenium.dev/documentation/webdriver/troubleshooting/errors#no-such-element-exception Build info: version: '4.16.1', revision: '9b4c83354e' System info: os.name: 'Windows 10', os.arch: 'amd64', os.version: '10.0', java.version: '21.0.1' Driver info: org.openqa.selenium.chrome.ChromeDriver Command: [739c204c294e44a5bb5db64255ee2f9a, findElement {using=name, value=username}] Capabilities {acceptInsecureCerts: false, browserName: chrome, browserVersion: 120.0.6099.225, chrome: {chromedriverVersion: 120.0.6099.109 (3419140ab66..., userDataDir: C:\WINDOWS\SystemTemp\scope...}, fedcm:accounts: true, goog:chromeOptions: {debuggerAddress: localhost:58156}, networkConnectionEnabled: false, pageLoadStrategy: normal, platformName: windows, proxy: Proxy(), se:cdp: ws://localhost:58156/devtoo..., se:cdpVersion: 120.0.6099.225, setWindowRect: true, strictFileInteractability: false, timeouts: {implicit: 0, pageLoad: 300000, script: 30000}, unhandledPromptBehavior: dismiss and notify, webauthn:extension:credBlob: true, webauthn:extension:largeBlob: true, webauthn:extension:minPinLength: true, webauthn:extension:prf: true, webauthn:virtualAuthenticators: true} Session ID: 739c204c294e44a5bb5db64255ee2f9a at java.base/jdk.internal.reflect.DirectConstructorHandleAccessor.newInstance(DirectConstructorHandleAccessor.java:62) at java.base/java.lang.reflect.Constructor.newInstanceWithCaller(Constructor.java:502) at java.base/java.lang.reflect.Constructor.newInstance(Constructor.java:486) at org.openqa.selenium.remote.codec.w3c.W3CHttpResponseCodec.createException(W3CHttpResponseCodec.java:200) at org.openqa.selenium.remote.codec.w3c.W3CHttpResponseCodec.decode(W3CHttpResponseCodec.java:133)	FAILED	15.048 s

#	Step / Hook Details	Status	Duration
	<pre> at org.openqa.selenium.remote.codec.w3c.W3CHttpResponseCodec.decode(W3CHttpResponseCodec.java:52) at org.openqa.selenium.remote.HttpCommandExecutor.execute(HttpCommandExecutor.java:191) at org.openqa.selenium.remote.service.DriverCommandExecutor.invokeExecute(DriverCommandExecutor.java:200) at org.openqa.selenium.remote.service.DriverCommandExecutor.execute(DriverCommandExecutor.java:175) at org.openqa.selenium.remote.RemoteWebDriver.execute(RemoteWebDriver.java:523) at org.openqa.selenium.remote.ElementLocation\$ElementFinder\$2.findElement(ElementLocation.java:165) at org.openqa.selenium.remote.ElementLocation.findElement(ElementLocation.java:66) at org.openqa.selenium.remote.RemoteWebDriver.findElement(RemoteWebDriver.java:360) at org.openqa.selenium.remote.RemoteWebDriver.findElement(RemoteWebDriver.java:354) at org.openqa.selenium.support.pagefactory.DefaultElementLocator.findElement(DefaultElementLocator.java:68) at org.openqa.selenium.support.pagefactory.internal.LocatingElementHandler.invoke(LocatingElementHandler.java:38) at jdk.proxy2/jdk.proxy2.\$Proxy24.sendKeys(Unknown Source) at org.harender.actions.LoginPageActions.setUserName(LoginPageActions.java:26) at org.harender.actions.LoginPageActions.login(LoginPageActions.java:76) at org.harender.definitions.LoginPageDefinitions.goToHomePage(LoginPageDefinitions.java:26) at ?.User enters username as "Admin" and password as "admin123"(file:///C:/Users/User/Documents/GitHub/SeleniumWithTestng/src/test/ resources/features/loginTest.feature:10) * Not displayable characters are replaced by '?'. </pre>		
3	Then User should be able to login successfully and new page open	SKIPPED	0.000 s
	AFTER - org.harender.definitions.Hooks.tearDown(io.cucumber.java.Scenario)	PASSED	0.577 s
	Login with valid credentials		
			

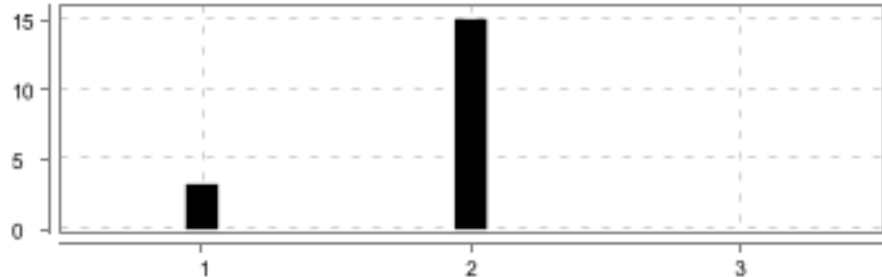

Login with invalid credentials

FAILED		DURATION - 21.095 s			<div>Steps</div> <div>Total - 3</div> <div>Pass - 1</div> <div>Fail - 1</div> <div>Skip - 1</div>	
/ 9:36:10.424 am // 9:36:31.519 am /						
Test Background Feature						
@InvalidCredentials						

#	Step / Hook Details	Status	Duration
1	Given User is on HRMLLogin page "https://example.com"	PASSED	3.129 s
2	<p>When User enters username as "Admin" and password as "admin12\$\$"</p> <pre>org.openqa.selenium.NoSuchElementException: no such element: Unable to locate element: {"method":"css selector","selector":"*[name='username']"} (Session info: chrome=120.0.6099.225) For documentation on this error, please visit: https://www.selenium.dev/documentation/webdriver/troubleshooting/errors#no-such-element-exception Build info: version: '4.16.1', revision: '9b4c83354e' System info: os.name: 'Windows 10', os.arch: 'amd64', os.version: '10.0', java.version: '21.0.1' Driver info: org.openqa.selenium.chrome.ChromeDriver Command: [6b49a53a72b10dd04bb988d54e3c1fa2, findElement {using=name, value=username}] Capabilities {acceptInsecureCerts: false, browserName: chrome, browserVersion: 120.0.6099.225, chrome: {chromedriverVersion: 120.0.6099.109 (3419140ab66..., userDataDir: C:\WINDOWS\SystemTemp\scope...}, fedcm:accounts: true, goog:chromeOptions: {debuggerAddress: localhost:58179}, networkConnectionEnabled: false, pageLoadStrategy: normal, platformName: windows, proxy: Proxy(), se:cdp: ws://localhost:58179/devtoo..., se.cdpVersion: 120.0.6099.225, setWindowRect: true, strictFileInteractability: false, timeouts: {implicit: 0, pageLoad: 300000, script: 30000}, unhandledPromptBehavior: dismiss and notify, webauthn:extension:credBlob: true, webauthn:extension:largeBlob: true, webauthn:extension:minPinLength: true, webauthn:extension:prf: true, webauthn:virtualAuthenticators: true} Session ID: 6b49a53a72b10dd04bb988d54e3c1fa2 at java.base/jdk.internal.reflect.DirectConstructorHandleAccessor.newInstance(DirectConstructorHandleAccessor.java:62) at java.base/java.lang.reflect.Constructor.newInstanceWithCaller(Constructor.java:502) at java.base/java.lang.reflect.Constructor.newInstance(Constructor.java:486) at org.openqa.selenium.remote.codec.w3c.W3CHttpResponseCodec.createException(W3CHttpResponseCodec.java:200) at org.openqa.selenium.remote.codec.w3c.W3CHttpResponseCodec.decode(W3CHttpResponseCodec.java:133) at org.openqa.selenium.remote.codec.w3c.W3CHttpResponseCodec.decode(W3CHttpResponseCodec.java:52) at org.openqa.selenium.remote.HttpCommandExecutor.execute(HttpCommandExecutor.java:191) at org.openqa.selenium.remote.service.DriverCommandExecutor.invokeExecute(DriverCommandExecutor.java:200) at org.openqa.selenium.remote.service.DriverCommandExecutor.execute(DriverCommandExecutor.java:175) at org.openqa.selenium.remote.RemoteWebDriver.execute(RemoteWebDriver.java:523) at org.openqa.selenium.remote.ElementLocation\$ElementFinder\$2.findElement(ElementLocation.java:165) at org.openqa.selenium.remote.ElementLocation.findElement(ElementLocation.java:66) at org.openqa.selenium.remote.RemoteWebDriver.findElement(RemoteWebDriver.java:360) at org.openqa.selenium.remote.RemoteWebDriver.findElement(RemoteWebDriver.java:354) at org.openqa.selenium.support.pagefactory.DefaultElementLocator.findElement(DefaultElementLocator.java:68) at org.openqa.selenium.support.pagefactory.internal.LocatingElementHandler.invoke(LocatingElementHandler.java:38) at jdk.proxy2/jdk.proxy2.\$Proxy24.sendKeys(Unknown Source) at org.harender.actions.LoginPageActions.setUserName(LoginPageActions.java:26) at org.harender.actions.LoginPageActions.login(LoginPageActions.java:76) at org.harenderdefinitions.LoginPageDefinitions.goToHomePage(LoginPageDefinitions.java:26) at ?.User enters username as "Admin" and password as "admin12\$\$" (file:///C:/Users/User/Documents/GitHub/SeleniumWithTestng/src/test/resources/features/loginTest.feature:16) * Not displayable characters are replaced by '?'. </pre>	FAILED	15.031 s
3	Then User should be able to see error message "Invalid credentials"	SKIPPED	0.000 s
	AFTER - org.harender.definitions.Hooks.tearDown(io.cucumber.java.Scenario)	PASSED	0.509 s
	Login with invalid credentials		

#	Step / Hook Details	Status	Duration
			

Login with invalid credentials

<div>FAILED</div> <div>DURATION - 20.244 s</div>			<div>Steps</div> <div>Total - 3</div> <div>Pass - 1</div> <div>Fail - 1</div> <div>Skip - 1</div>	
/ 9:36:31.529 am // 9:36:51.773 am /				
Test Background Feature				
@InvalidCredentials				

#	Step / Hook Details	Status	Duration
1	Given User is on HRMLLogin page "https://example.com"	PASSED	3.229 s
2	When User enters username as "admin\$\$" and password as "admin123" <pre>org.openqa.selenium.NoSuchElementException: no such element: Unable to locate element: {"method":"css selector","selector":"*[name='username']"} (Session info: chrome=120.0.6099.225) For documentation on this error, please visit: https://www.selenium.dev/documentation/webdriver/troubleshooting/errors#no-such-element-exception Build info: version: '4.16.1', revision: '9b4c83354e' System info: os.name: 'Windows 10', os.arch: 'amd64', os.version: '10.0', java.version: '21.0.1' Driver info: org.openqa.selenium.chrome.ChromeDriver Command: [6544ff9786d3ba85eca2f7e14ece121f, findElement {using=name, value=username}] Capabilities {acceptInsecureCerts: false, browserName: chrome, browserVersion: 120.0.6099.225, chrome: {chromedriverVersion: 120.0.6099.109 (3419140ab66..., userDataDir: C:\WINDOWS\SystemTemp\scope...}, fedcm:accounts: true, goog:chromeOptions: {debuggerAddress: localhost:58199}, networkConnectionEnabled: false, pageLoadStrategy: normal, platformName: windows, proxy: Proxy(), se:cdp: ws://localhost:58199/devtoo..., se:cdpVersion: 120.0.6099.225, setWindowRect: true, strictFileInteractability: false, timeouts: {implicit: 0, pageLoad: 300000, script: 30000}, unhandledPromptBehavior: dismiss and notify, webauthn:extension:credBlob: true, webauthn:extension:largeBlob: true, webauthn:extension:minPinLength: true, webauthn:extension:prf: true, webauthn:virtualAuthenticators: true} Session ID: 6544ff9786d3ba85eca2f7e14ece121f at java.base/jdk.internal.reflect.DirectConstructorHandleAccessor.newInstance(DirectConstructorHandleAccessor.java:62) at java.base/java.lang.reflect.Constructor.newInstanceWithCaller(Constructor.java:502) at java.base/java.lang.reflect.Constructor.newInstance(Constructor.java:486) at org.openqa.selenium.remote.codec.w3c.W3CHttpResponseCodec.createException(W3CHttpResponseCodec.java:200) at org.openqa.selenium.remote.codec.w3c.W3CHttpResponseCodec.decode(W3CHttpResponseCodec.java:133) at org.openqa.selenium.remote.codec.w3c.W3CHttpResponseCodec.decode(W3CHttpResponseCodec.java:52) at org.openqa.selenium.remote.HttpCommandExecutor.execute(HttpCommandExecutor.java:191) at org.openqa.selenium.remote.service.DriverCommandExecutor.invokeExecute(DriverCommandExecutor.java:200)</pre>	FAILED	15.068 s

#	Step / Hook Details	Status	Duration
	<pre> at org.openqa.selenium.remote.service.DriverCommandExecutor.execute(DriverCommandExecutor.java:175) at org.openqa.selenium.remote.RemoteWebDriver.execute(RemoteWebDriver.java:523) at org.openqa.selenium.remote.ElementLocation\$ElementFinder\$2.findElement(ElementLocation.java:165) at org.openqa.selenium.remote.ElementLocation.findElement(ElementLocation.java:66) at org.openqa.selenium.remote.RemoteWebDriver.findElement(RemoteWebDriver.java:360) at org.openqa.selenium.remote.RemoteWebDriver.findElement(RemoteWebDriver.java:354) at org.openqa.selenium.support.pagefactory.DefaultElementLocator.findElement(DefaultElementLocator.java:68) at org.openqa.selenium.support.pagefactory.internal.LocatingElementHandler.invoke(LocatingElementHandler.java:38) at jdk.proxy2/jdk.proxy2.\$Proxy24.sendKeys(Unknown Source) at org.harender.actions.LoginPageActions.setUserName(LoginPageActions.java:26) at org.harender.actions.LoginPageActions.login(LoginPageActions.java:76) at org.harender.definitions.LoginPageDefinitions.goToHomePage(LoginPageDefinitions.java:26) at ?.User enters username as "admin\$\$" and password as "admin123"(file:///C:/Users/User/Documents/GitHub/SeleniumWithTestng/src/test/resources/features/loginTest.feature:16) * Not displayable characters are replaced by '?'. </pre>		
3	Then User should be able to see error message "Invalid credentials"	SKIPPED	0.000 s
	AFTER - org.harender.definitions.Hooks.tearDown(io.cucumber.java.Scenario)	PASSED	0.445 s
	Login with invalid credentials		

Login with invalid credentials

FAILED DURATION - 21.330 s / 9:36:51.785 am // 9:37:13.115 am / Test Background Feature @InvalidCredentials		Steps Total - 3 Pass - 1 Fail - 1 Skip - 1	
---	--	--	--

#	Step / Hook Details	Status	Duration
1	Given User is on HRMLogin page "https://example.com"	PASSED	3.750 s
2	When User enters username as "abc123" and password as "xyz\$\$"	FAILED	15.065 s

#	Step / Hook Details	Status	Duration
	<p>org.openqa.selenium.NoSuchElementException: no such element: Unable to locate element: {"method":"css selector","selector":"*[name='username']"} (Session info: chrome=120.0.6099.225) For documentation on this error, please visit: https://www.selenium.dev/documentation/webdriver/troubleshooting/errors#no-such-element-exception Build info: version: '4.16.1', revision: '9b4c83354e' System info: os.name: 'Windows 10', os.arch: 'amd64', os.version: '10.0', java.version: '21.0.1' Driver info: org.openqa.selenium.chrome.ChromeDriver Command: [4d73e3cc1485facd88abd2b60037afcd, findElement {using=name, value=username}] Capabilities {acceptInsecureCerts: false, browserName: chrome, browserVersion: 120.0.6099.225, chrome: {chromedriverVersion: 120.0.6099.109 (3419140ab66..., userDataDir: C:\WINDOWS\SystemTemp\scope...}, fedcm:accounts: true, goog:chromeOptions: {debuggerAddress: localhost:58220}, networkConnectionEnabled: false, pageLoadStrategy: normal, platformName: windows, proxy: Proxy(), se:cdp: ws://localhost:58220/devtoo..., se.cdpVersion: 120.0.6099.225, setWindowRect: true, strictFileInteractability: false, timeouts: {implicit: 0, pageLoad: 300000, script: 30000}, unhandledPromptBehavior: dismiss and notify, webauthn:extension:credBlob: true, webauthn:extension:largeBlob: true, webauthn:extension:minPinLength: true, webauthn:extension:prf: true, webauthn:virtualAuthenticators: true} Session ID: 4d73e3cc1485facd88abd2b60037afcd</p> <p>at java.base/jdk.internal.reflect.DirectConstructorHandleAccessor.newInstance(DirectConstructorHandleAccessor.java:62) at java.base/java.lang.reflect.Constructor.newInstanceWithCaller(Constructor.java:502) at java.base/java.lang.reflect.Constructor.newInstance(Constructor.java:486) at org.openqa.selenium.remote.codec.w3c.W3CHttpResponseCodec.createException(W3CHttpResponseCodec.java:200) at org.openqa.selenium.remote.codec.w3c.W3CHttpResponseCodec.decode(W3CHttpResponseCodec.java:133) at org.openqa.selenium.remote.codec.w3c.W3CHttpResponseCodec.decode(W3CHttpResponseCodec.java:52) at org.openqa.selenium.remote.HttpCommandExecutor.execute(HttpCommandExecutor.java:191) at org.openqa.selenium.remote.service.DriverCommandExecutor.invokeExecute(DriverCommandExecutor.java:200) at org.openqa.selenium.remote.service.DriverCommandExecutor.execute(DriverCommandExecutor.java:175) at org.openqa.selenium.remote.RemoteWebDriver.execute(RemoteWebDriver.java:523) at org.openqa.selenium.remote.ElementLocation\$ElementFinder\$2.findElement(ElementLocation.java:165) at org.openqa.selenium.remote.ElementLocation.findElement(ElementLocation.java:66) at org.openqa.selenium.remote.RemoteWebDriver.findElement(RemoteWebDriver.java:360) at org.openqa.selenium.remote.RemoteWebDriver.findElement(RemoteWebDriver.java:354) at org.openqa.selenium.support.pagefactory.DefaultElementLocator.findElement(DefaultElementLocator.java:68) at org.openqa.selenium.support.pagefactory.internal.LocatingElementHandler.invoke(LocatingElementHandler.java:38) at jdk.proxy2/jdk.proxy2.\$Proxy24.sendKeys(Unknown Source) at org.harender.actions.LoginPageActions.setUserName(LoginPageActions.java:26) at org.harender.actions.LoginPageActions.login(LoginPageActions.java:76) at org.harender.definitions.LoginPageDefinitions.goToHomePage(LoginPageDefinitions.java:26) at ?.User enters username as "abc123" and password as "xyz\$\$"(file:///C:/Users/User/Documents/GitHub/SeleniumWithTestng/src/test/resources/features/loginTest.feature:16) * Not displayable characters are replaced by '?'. </p>		
3	Then User should be able to see error message "Invalid credentials"	SKIPPED	0.001 s
	AFTER - org.harender.definitions.Hooks.tearDown(io.cucumber.java.Scenario)	PASSED	0.591 s
	Login with invalid credentials		

[illegible]