

**An-Najah National University**  
Faculty of Engineering and Information Technology  
Department of Network and Information Security

# **Setup Microsoft Defender for Endpoint (EDR)**

Yazan AL Balawi



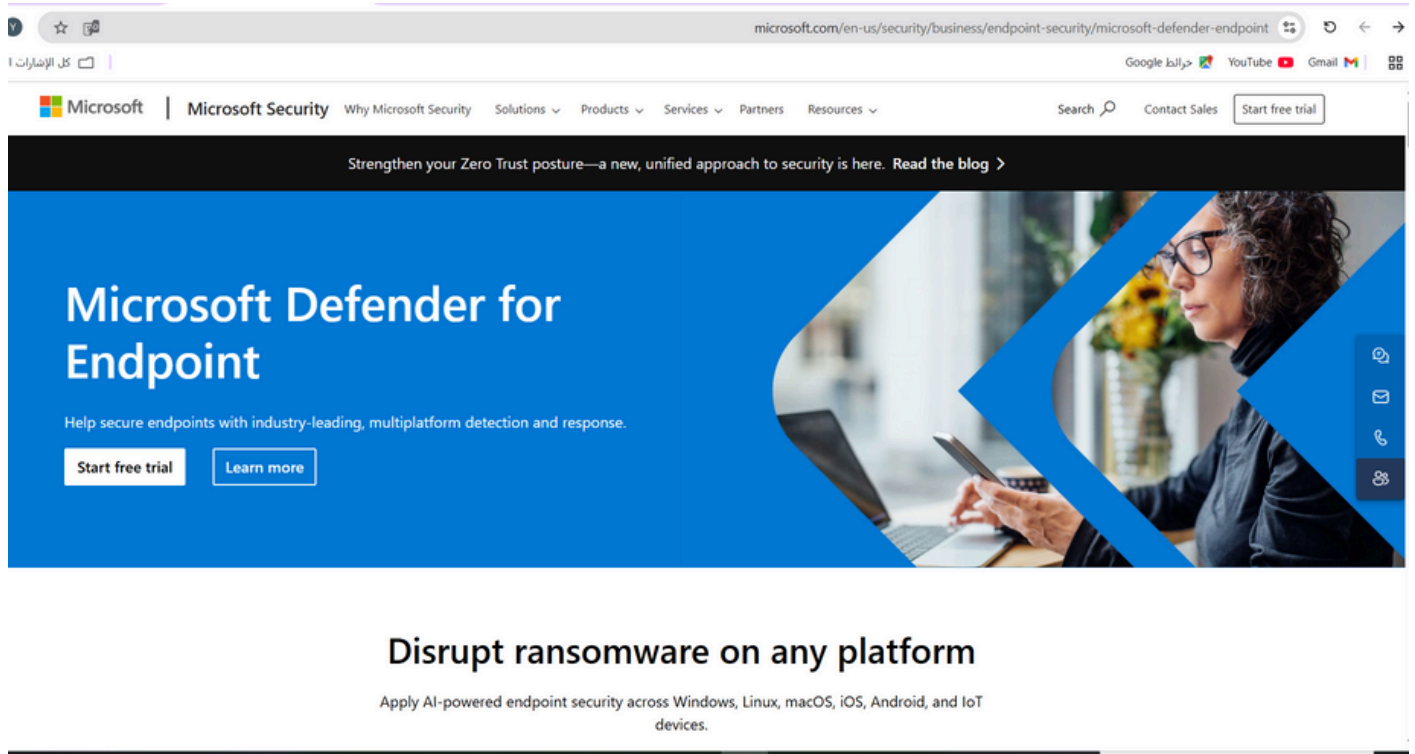
## Step 1: Access the Trial Page

Image: microsoft def free.png



Description:

Start from the official Microsoft Defender for Endpoint page.  
Click “Start free trial” to begin the registration process.



## Step 2: Enter Your Work/School Email

Image: putemail.png

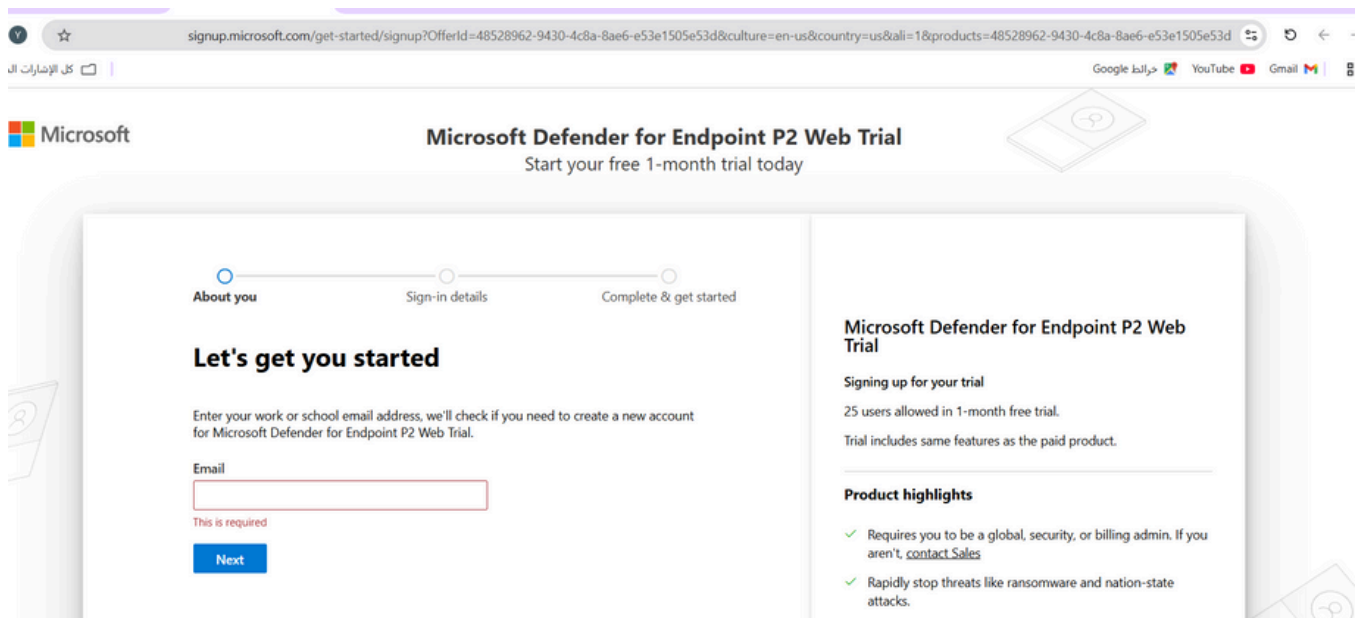


Description:

Enter your work or school email address.

Example: yzanhere2000@hotmail.com

Click Next to continue.



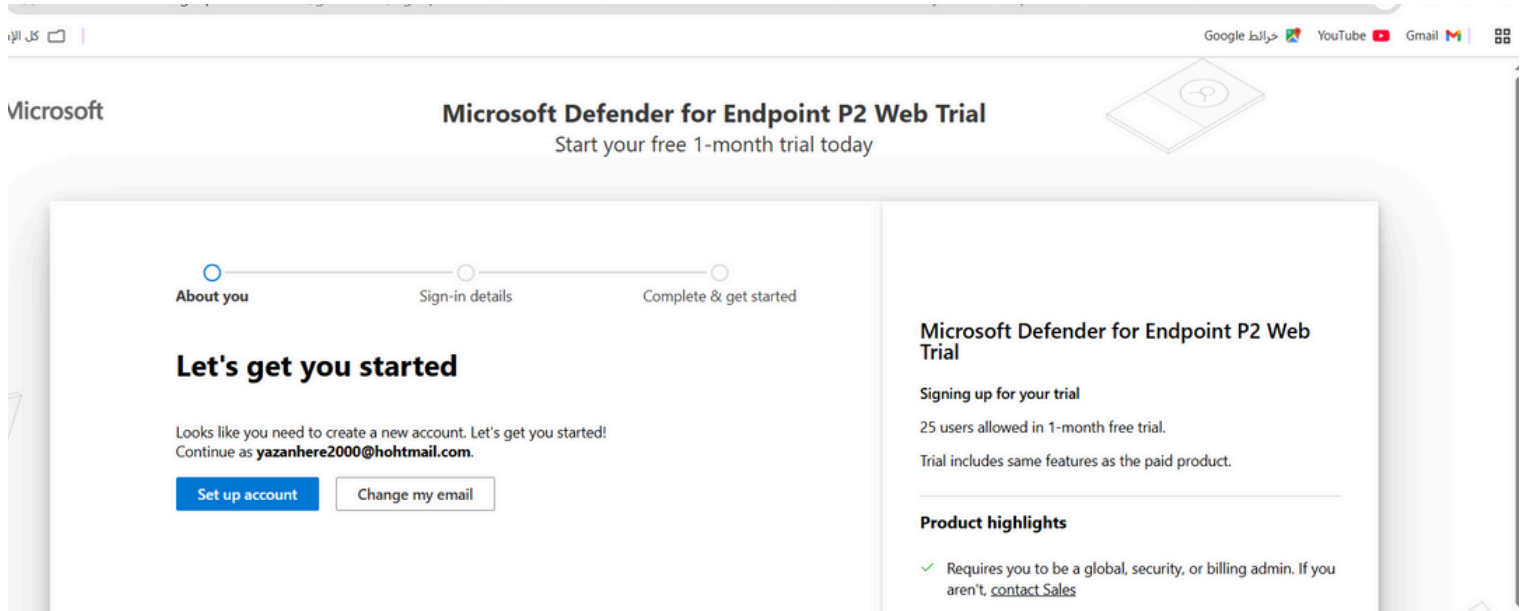
### Step 3: Create a New Account

📷 Image: signup account.png

📝 Description:

Since your email isn't associated with a Microsoft organization, you'll be prompted to create a new account.

Click "Set up account" to proceed.



### Step 4: Set Login Details (Username & Password)

📷 Image: information for login.png

📝 Description:

Here you define how you'll sign in: (example)

Username: yazanhere

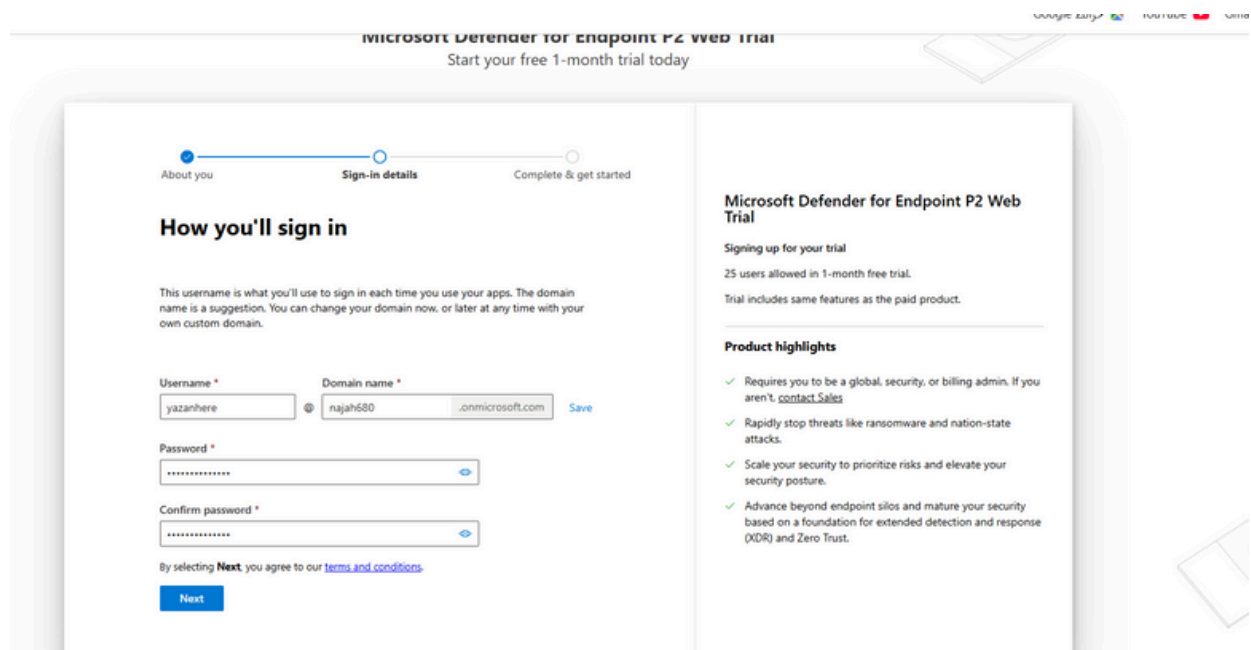
Domain name: najah680

➡ Your full username will be:

yazanhere@najah680.onmicrosoft.com

Set a strong password and confirm it.

Click Next.



## Step 5: Add Payment Method (Verification Only)

Image: put payment here.png

Description:

Microsoft requires credit/debit card info for identity verification only. You won't be charged.

Fill in:

Card number

Security code (CVV)

Expiry date

Name and address

Country: Palestinian Authority

Click Save.

signup.microsoft.com/get-started/signup?OfferId=48528962-9430-4c8a-8ae6-e53e1505e53d&culture=en-us&country=us&ali=1&products=48528962-9430-4c8a-8ae6-e53e1505e53d

Google Chrome YouTube

About you Sign-in details Complete & get started

### Add payment method

We need to verify your identity using a credit card or debit card. Your card is only used for verification purposes and won't be charged until you buy something.

We accept the following cards:

VISA

Card number \*

Security code \*

Expiration month \* Expiration year \*

Name on card \*

Address line 1 \*

Address line 2 (Optional)

City \*

Postal Code (Optional)

Country/Region \*

Palestinian Authority

This payment option will be saved with your account.  
Read our [Privacy Statement](#) for how your data is handled.

Save

#### Microsoft Defender for Endpoint P2 Web Trial

Signing up for your trial  
25 users allowed in 1-month free trial.  
Trial includes same features as the paid product.

##### Product highlights

- ✓ Requires you to be a global, security, or billing admin. If you aren't, [contact Sales](#).
- ✓ Rapidly stop threats like ransomware and nation-state attacks.
- ✓ Scale your security to prioritize risks and elevate your security posture.
- ✓ Advance beyond endpoint silos and mature your security based on a foundation for extended detection and response (XDR) and Zero Trust.

## Step 6: Confirm Subscription Details

Image: get it now.png

Description:

Congratulations! Your trial account has been created.

Username: yzanhere@najah680.onmicrosoft.com

A confirmation email is sent to: yzanhere2000@hotmail.com

Click "Get Started" to continue.

signup.microsoft.com/get-started/signup?OfferId=48528962-9430-4c8a-8ae6-e53e1505e53d&culture=en-us&country=us&ali=1&products=48528962-9430-4c8a-8ae6-e53e1505e53d

Google Chrome YouTube

### Microsoft Defender for Endpoint P2 Web Trial

Start your free 1-month trial today

About you Sign-in details Complete & get started

#### Confirmation details

Thanks for signing up for Microsoft Defender for Endpoint P2 Web Trial

Your username is **yzanhere@najah680.onmicrosoft.com**

We've sent a confirmation email to **yzanhere2000@hotmail.com**

Get Started Manage your subscription

#### Microsoft Defender for Endpoint P2 Web Trial

Signing up for your trial  
25 users allowed in 1-month free trial.  
Trial includes same features as the paid product.

##### Product highlights

- ✓ Requires you to be a global, security, or billing admin. If you aren't, [contact Sales](#).
- ✓ Rapidly stop threats like ransomware and nation-state attacks.
- ✓ Scale your security to prioritize risks and elevate your security posture.
- ✓ Advance beyond endpoint silos and mature your security based on a foundation for extended detection and response (XDR) and Zero Trust.

## Step 7: Choose the Correct Account for Login

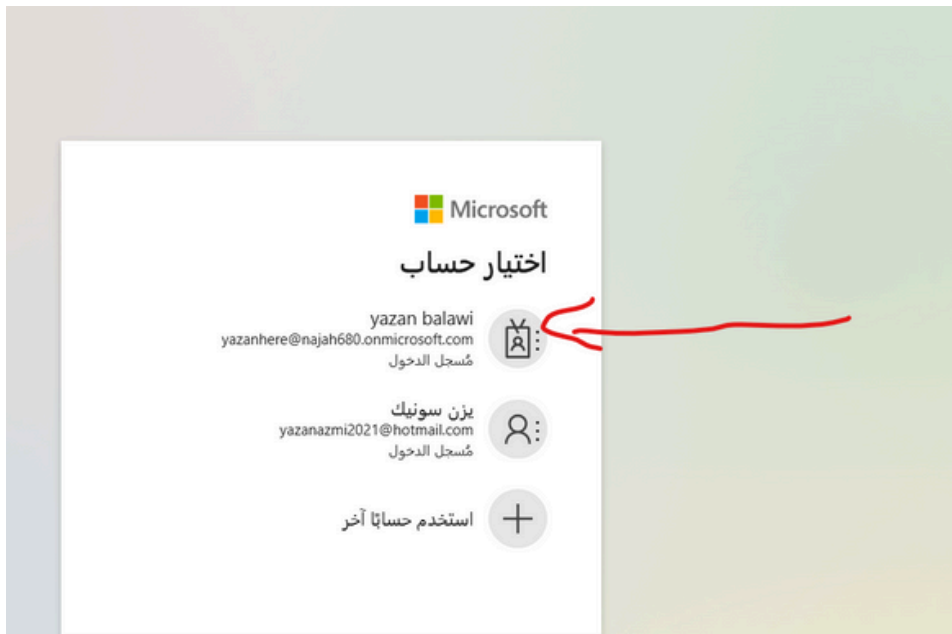
📷 Image: use frist account.png

📝 Description:

When signing in to Microsoft portals, select the newly created work account:

✶ yzanhere@najah680.onmicrosoft.com

This is your organization identity for Defender and other services.



## Step 7: Admin Center Access

📷 Image: now he open.png

📝 Description:

You now have access to the Microsoft 365 Admin Center.

From here, you can:

Add users

Manage licenses

Access Microsoft Defender for Endpoint

Control device protection settings

