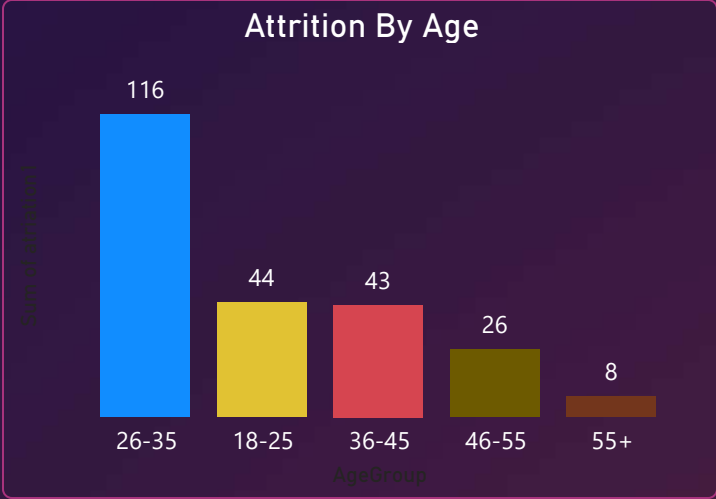
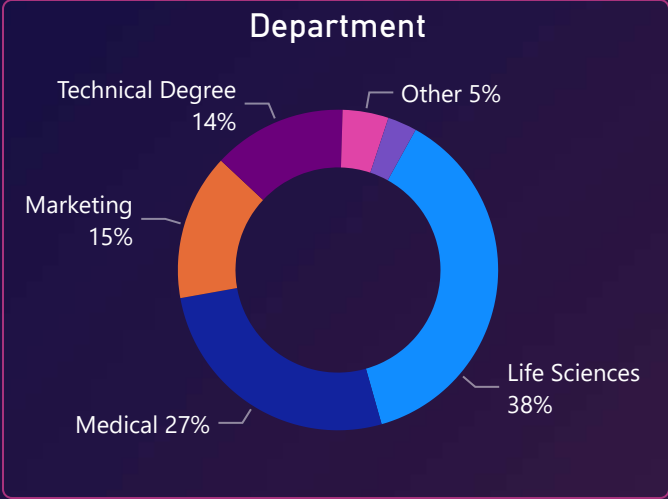
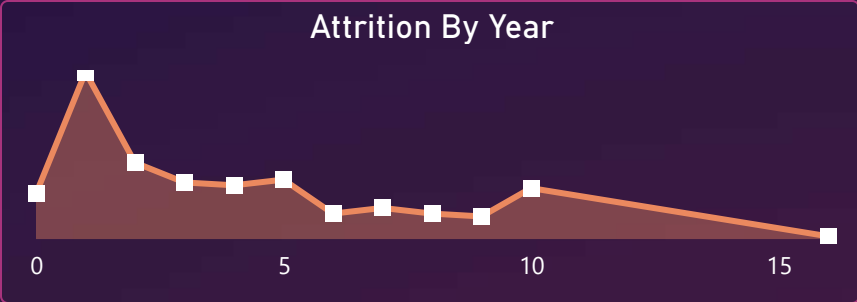


# Attrition Analysis



### Job Satisfaction Rating

JobRole	1	2	3	4	Total
Healthcare Representative	2.00	2.00	1.00	4.00	9.00
Human Resources	5.00	2.00	3.00	2.00	12.00
Laboratory Technician	20.00	8.00	21.00	13.00	62.00
Manager	1.00	2.00	1.00	1.00	5.00
Manufacturing Director	2.00	2.00	4.00	2.00	10.00
Research Director	0.00	1.00	1.00	0.00	2.00
Research Scientist	13.00	10.00	15.00	9.00	47.00
Sales Executive	16.00	9.00	18.00	14.00	57.00
Sales Representative	7.00	10.00	9.00	7.00	33.00
Total	66.00	46.00	73.00	52.00	237.00

