

Project Name

Network Marketing (Shukla)

Date : 19-02-2023

Module : 1

Main Site(Index)

1. Header must have fixed

2. Content

Home About Contact Login Register

3. Footer

4. Content

About Company Quick Links Connect us Contact Info

page
link

Social
medial

number
email

Module : 2

Registration

Member Registration

[HOME](#) > [Registration](#)

Sponcer ID	Father Name
<input type="text" value="Sponcer ID"/>	<input type="text"/>
Position	DOB
<input type="text" value="ORG-1ORG-2"/>	<input type="text" value="19-02-2023"/>
Name	City
<input type="text" value="Name"/>	<input type="text" value="City"/>
Contact No.	Address
<input type="text" value="Contact No."/>	<input type="text" value="Address"/>
Email	Password
<input type="text" value="Email"/>	<input type="password"/>
Gender	Confirm Password
<input type="radio"/> Male <input type="radio"/> Female	<input type="password"/>
State	
<input type="text" value="Andhra Pradesh"/>	

Accept Condition

☐ I accept all the terms and conditions

SAVE

Schema

a. Sponcer Id	String	required
b. Position	String	required
c. Name	String	required
d. Phone	String	required
e. Email	String	required
f. Gender	String	required
g. Country	String	required
h. State	String	required
i. City	String	required
j. pincode	string	required
k. address	string	not required
l. father name	string	not required

m. DOB	string	required
n. password	string	not required
o. c password	string	not required

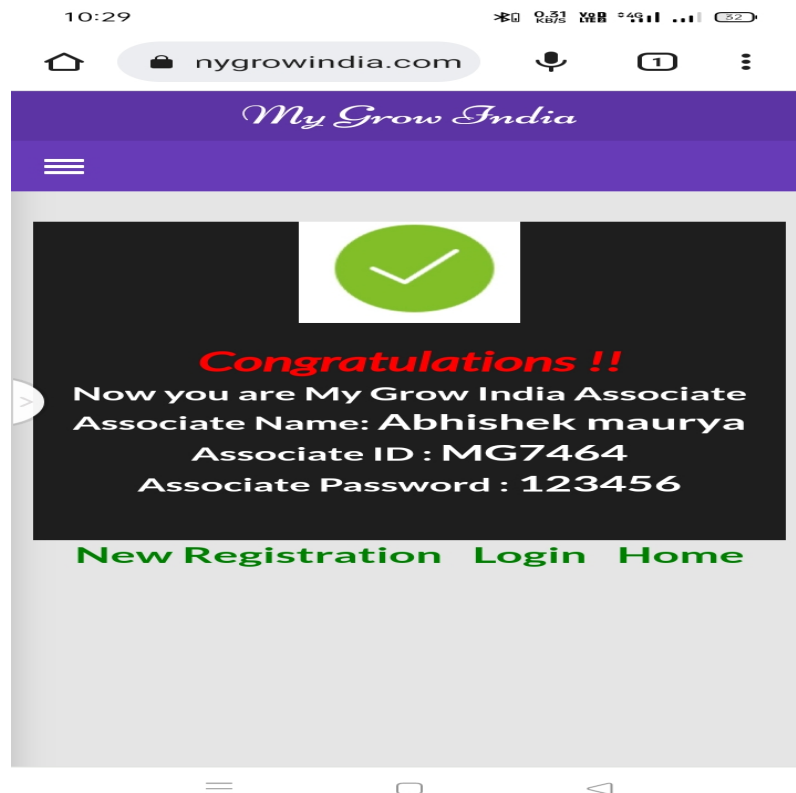
Bussiness Logic

1. Sponcer ID should be valid and exist
2. position left or right (Not medatory only left or right or combo)
3. No need to login for registration
4. Required Field
5. phone should be country wise and must have validation
6. Registration only success it registred person fill their otp
7. valid email
8. unique Sponcer id
9. admin has unique Sponcer id
10. if password not have than give random password
11. password status

normal : 3 length (any)
good : 6 length (char + num)
strong : 8 length (char + num + special char)

12. min password length 3
13. Sponcer id and phone has tick mark
14. else has red strip
15. phone otp validation should have same row
16. after registration Sponcer id and password should have shown

17. after all goto payment gateway
18. than show password and id with success
19. payment gateway (pay-pal)
20. twilio otp



Module : 3

Login

1. One Root Login
2. if Admin Login Admin (On Dashboard company logo)

3. if user login (On Dashboard user logo)
4. Login Page



Cloud Operating Console



[Terms & Conditions](#) [Blog](#) [Support](#) [Sales](#)

Welcome Back!

Enter your Login credentials

Email



Password



[Forgot Password?](#)

LOGIN


[LOGIN AS PARTNER](#)

5. username / Sponcer id
6. password
7. forget password
 - a. otp bassed
 - b. email / phone
8. forget password => Sponcer id => select otp
platform => email / phone => verify otp =>
choose password => password , confirm
password => Done => back to login

Module : 4

Dashboard

1. User / Admin
2. User has own access
4. User profile / edit except Sponcer id and position-pair(left or right)

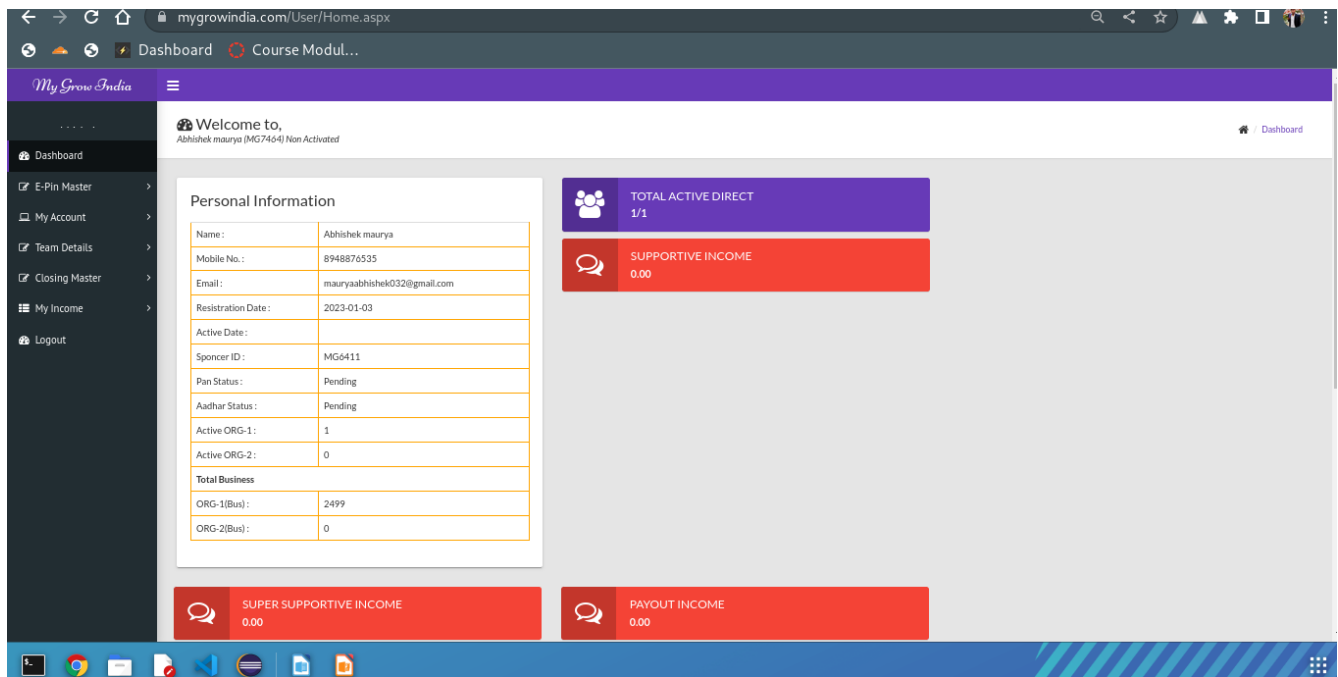


5. show all node login
6. refer identification color code (direct refered green other yellow)
7. only admin can see the registration charge history

<https://mygrowindia.com/Default.aspx>

user name : MG7464

pass : 123456



Dashboard

My Account

My Team

KYC (aadhar , pan card)

Bank Details

payout

automate (minimum 500) invoice based
completed
cancel
history

1. KYC OTP validation

2. KYC Image Medatory

3. Bank Details

name , ifsc , a/c no , branch , bank name , photo

Note

1. Buduget

2. Target 30-60 Days

3. deployment

4. service nhe chaheya

.....