



# ELECTRIC VEHICLE ANALYSIS

Total Vehicles

150.42K

Avg Electric Range

67.83

BEV Vehicles

117K

% of Total

78%

PHEV Vehicles

34K

% of Total

22%

FILTER PANEL

City

All



Electric Utility

All

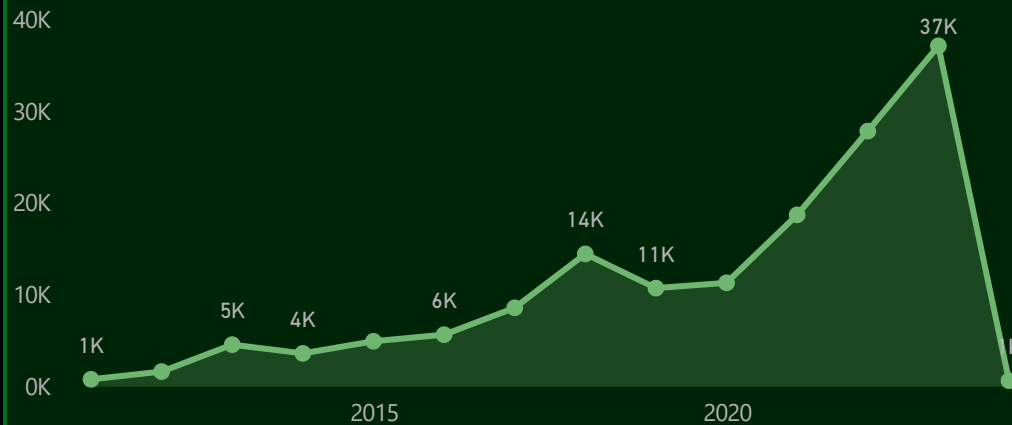


Electric Vehicle Type

All



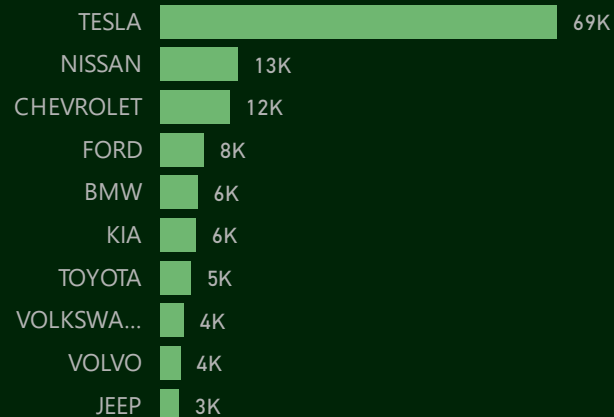
Total Vehicles by Model Year



Total Vehicles by State

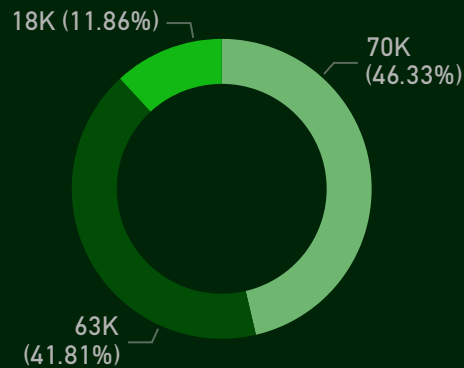


Total Vehicles by Make



Total Vehicles by (CAFV) Eligibility

● Eligibility unk... ● Clean Alter... ● Not eligibl...



Total Vehicles by Model

MODEL Y	LEAF	MO...
29K	13K	8K
MODEL 3	BOLT EV	ID.4
28K	MODEL X	NIRO
	VOLT	PACI...