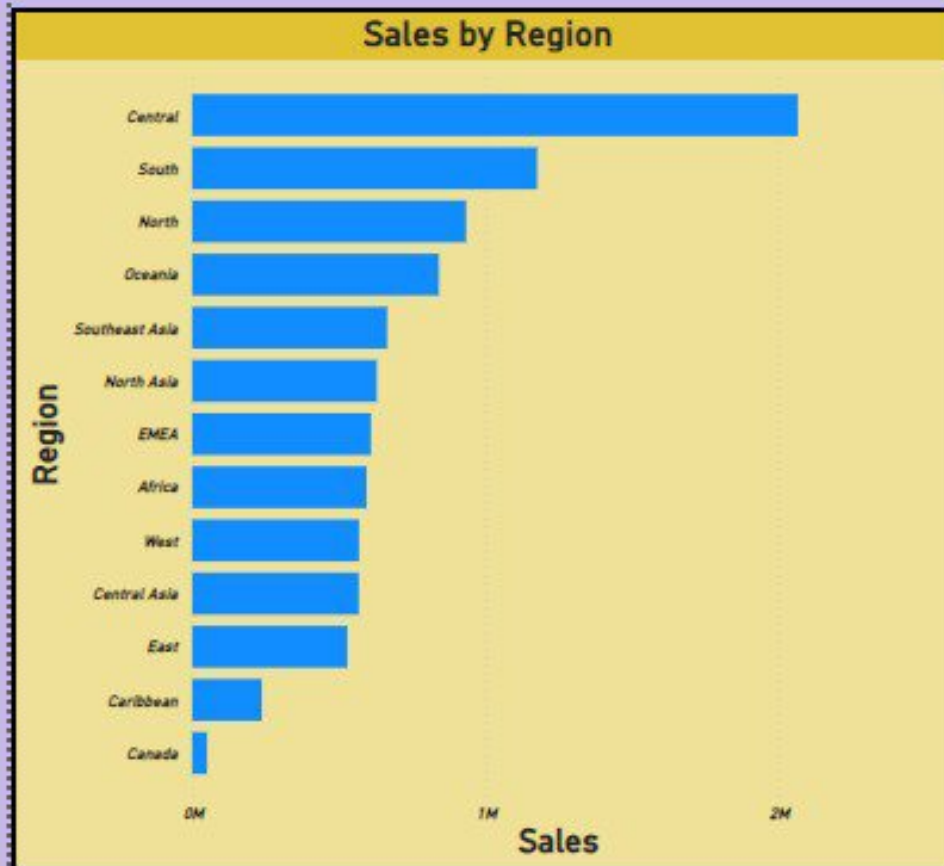



### Sales by State

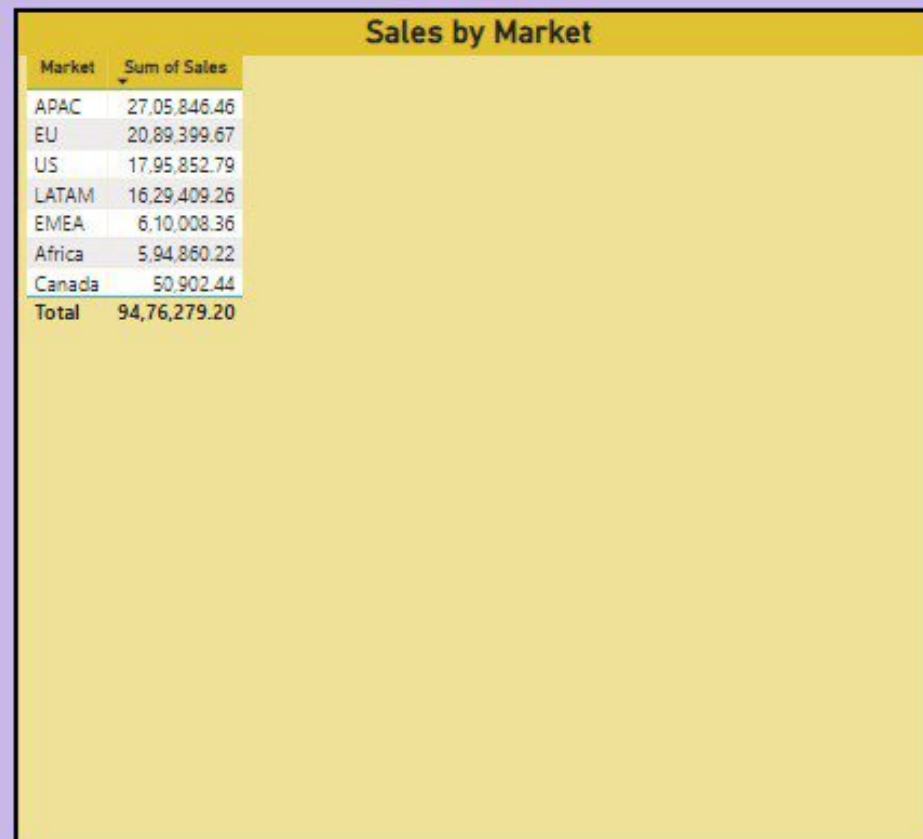
State	Sum of Sales
England	3,59,648.87
California	3,56,612.06
New York	2,35,700.66
Ile-de-France	2,20,743.90
New South Wales	2,08,875.54
Queensland	1,85,907.32
North Rhine-Westphalia	1,39,725.58
Texas	1,32,726.83
San Salvador	1,19,316.00
National Capital	1,16,861.28
Victoria	1,14,629.18
Washington	1,12,273.77
Distrito Federal	99,855.64
Pennsylvania	95,674.59
Western Australia	84,861.50
Guatemala	82,372.92
Provence-Alpes-Côte d'Azur	79,985.99
Maharashtra	75,272.29
São Paulo	75,123.05
Jawa Barat	70,915.33
Jakarta	70,094.10
Managua	70,018.47
Guangdong	68,794.69
Illinois	67,488.13
Total	94,76,279.20

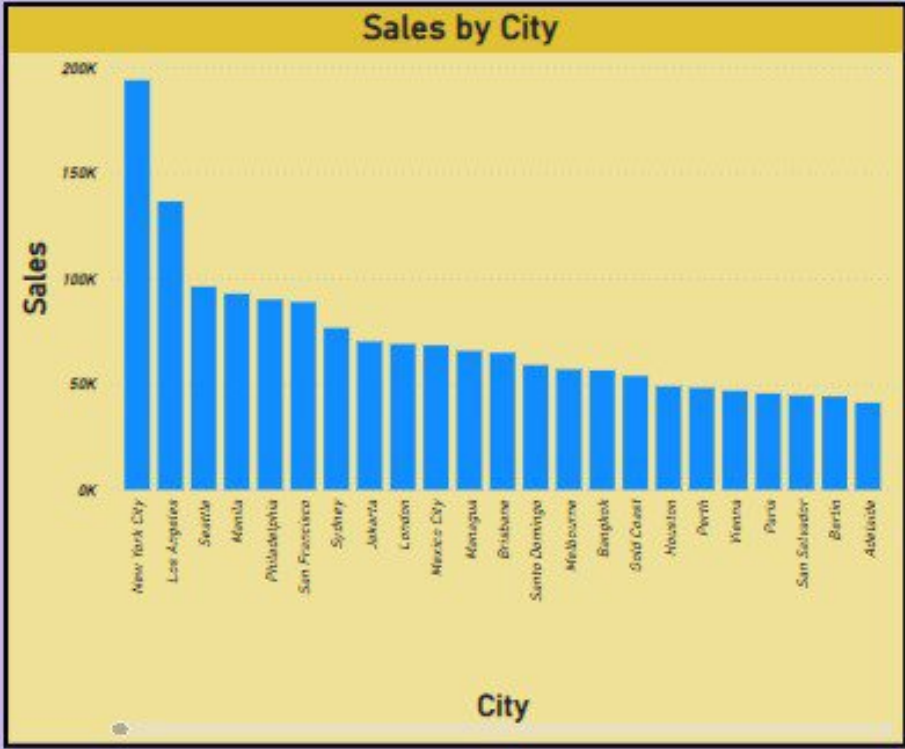


### Sales by Region

Region	Sum of Sales
Central	20,66,692.21
South	11,77,092.35
North	9,34,655.55
Oceania	8,41,788.25
Southeast Asia	6,65,363.54
North Asia	6,30,040.92
EMEA	6,10,008.36
Africa	5,94,860.22
West	5,69,357.94
Central Asia	5,68,653.75
East	5,29,490.70
Caribbean	2,37,372.95
Canada	50,902.44
Total	94,76,279.20







Sales by City

City	Sum of Sales
New York City	1,93,689.77
Los Angeles	1,36,394.18
Seattle	96,061.52
Manila	92,708.43
Philadelphia	90,017.76
San Francisco	88,796.76
Sydney	76,521.72
Jakarta	70,094.10
London	68,906.55
Mexico City	68,302.99
Managua	65,674.59
Brisbane	64,771.55
Santo Domingo	58,963.93
Melbourne	56,898.72
Bangkok	56,506.00
Gold Coast	53,851.63
Houston	48,950.41
Perth	48,235.84
Vienna	46,803.30
Paris	46,558.43
San Salvador	45,558.43
Berlin	45,558.43
Adeleide	45,558.43
Total	94,76,279.20