

How The Audio Features of Coldplay's Discography Have Changed Over Time

Sophia Brothers Bruce Zhang Deyi Kong Ruizi Liu
Yuechen Zhang Caichen Sun

October 10, 2024

1 Introduction

Coldplay is a rock group founded in London 1998 by Chris Martin and Jonny Buckland. They were later joined by Guy Berryman and Will Champion to form the group they are today. Their debut album, called *Parachutes*, was released in 2000 and featured the hit single “Yellow.” Over the years, Coldplay has released multiple successful albums, including *A Rush of Blood to the Head* and *Viva la Vida*, earning them numerous awards, including multiple Grammy Awards (Encyclopaedia Britannica 2024).

2 Analysis

We fetched audio features for Coldplay's songs, focusing on the following characteristics:

- Duration: the length of a song measured in minutes (**spotifydocumentation?**).
- Valence: The valence is the positivity of the musical piece. This is measured as a numerical value between 0.0 and 1.0. The higher the valence, the more the song can be described as positive, upbeat, and joyful. On the other end of the spectrum, the lower the valence value, the more the song will be described as down, sad, and sorrowful (Spotify 2024b).
- Danceability: The danceability of a song is how suitable the song is to be danced to. Danceability can usually be characterized by tempo, rhythm stability, beat strength, and overall regularity. This is also a numerical value that is between 0.0 to 1.0, where the closer the value is to 1.0, the more danceable the song is characterized to be (Spotify 2024b).

- **Energy:** The level of energy in a song is a numerical value between 0.0 and 1.0 that is shown by intensity and activity of the song. More energetic songs are usually faster, louder, and noisier. This measure is a perceptual measure (Spotify 2024b).
- **Instrumentalness:** Instrumentalness is defined as the amount of non-vocal sounds of a song. It is a value between 0.0 and 1.0, where values above 0.5 are songs that do not contain vocals. The closer the value gets to 1.0, the higher confidence that no vocal sounds are included. In this case, vocalizations such as “ooh” or “aah” are included as non-vocal sounds (Spotify 2024b).

We first analyzed the duration of Coldplay’s songs over time. Figure 1 illustrates how the lengths of Coldplay’s songs have evolved across various albums. Overall, the average duration of songs has gone down with the release of a new album, although remains relatively stable.

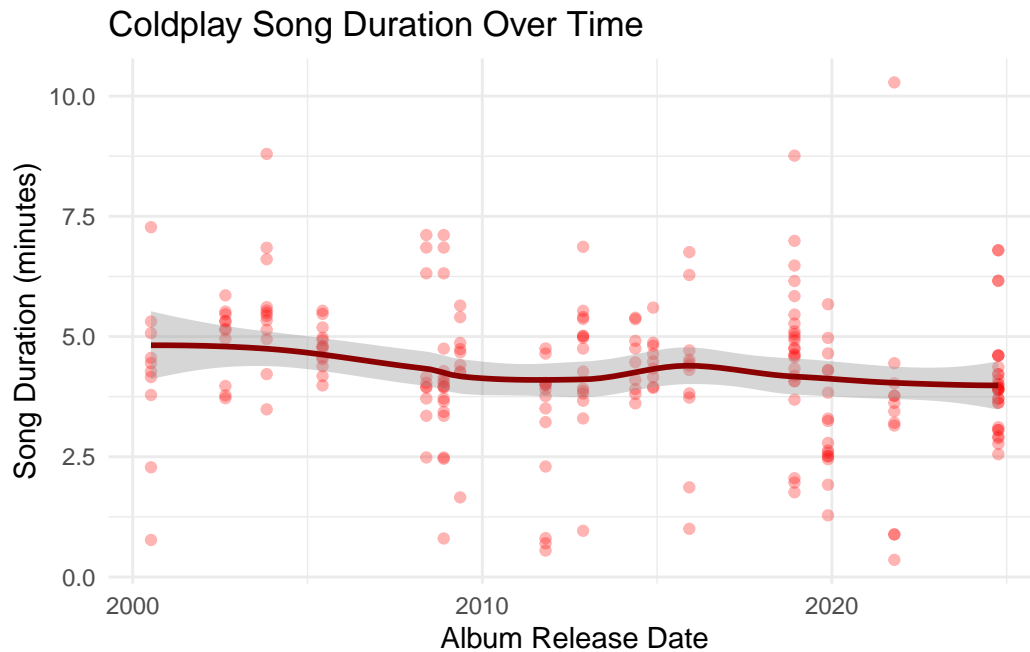


Figure 1: Coldplay Song Duration Over Time

Next we looked at valence, which measures how ‘positive’ a song is, has steadily gone up over time. As displayed in Figure 2, Coldplay’s first album had it’s lowest valence score and their most recent album has had the highest valence score of their discography yet, showing that the albums they release now are on average more positive than those they released towards the start of their career.

Next, in Figure 3, we examined the relationship between danceability and energy in Coldplay’s music over time. Figure 3 displays how these two features correlate across albums. We see here that Coldplay’s albums start with high danceability, before decreasing and going back up again.

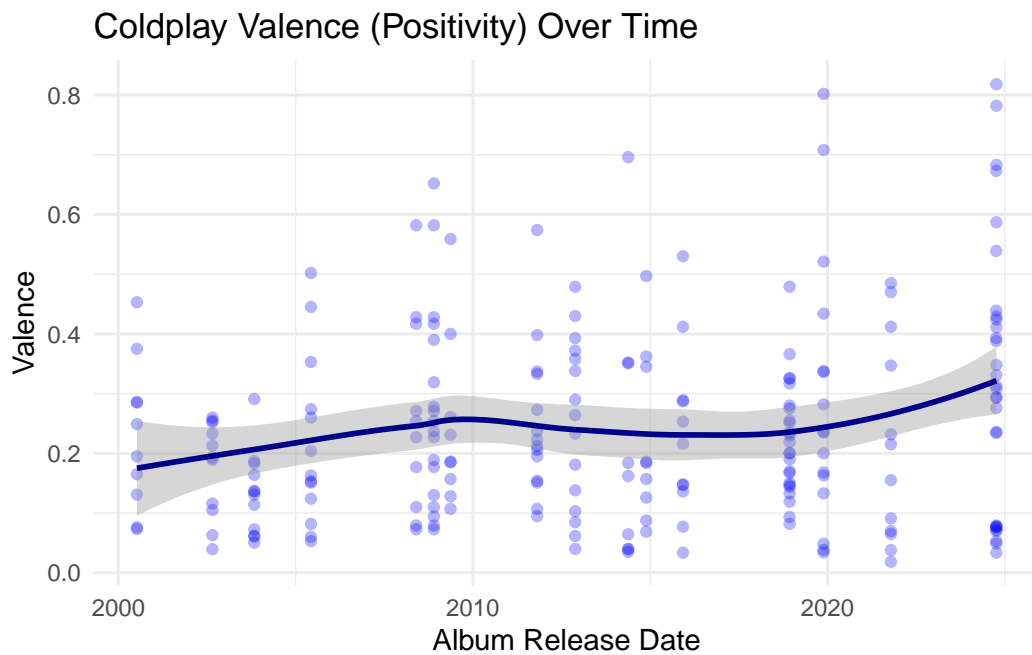


Figure 2: Coldplay Valence Over Time

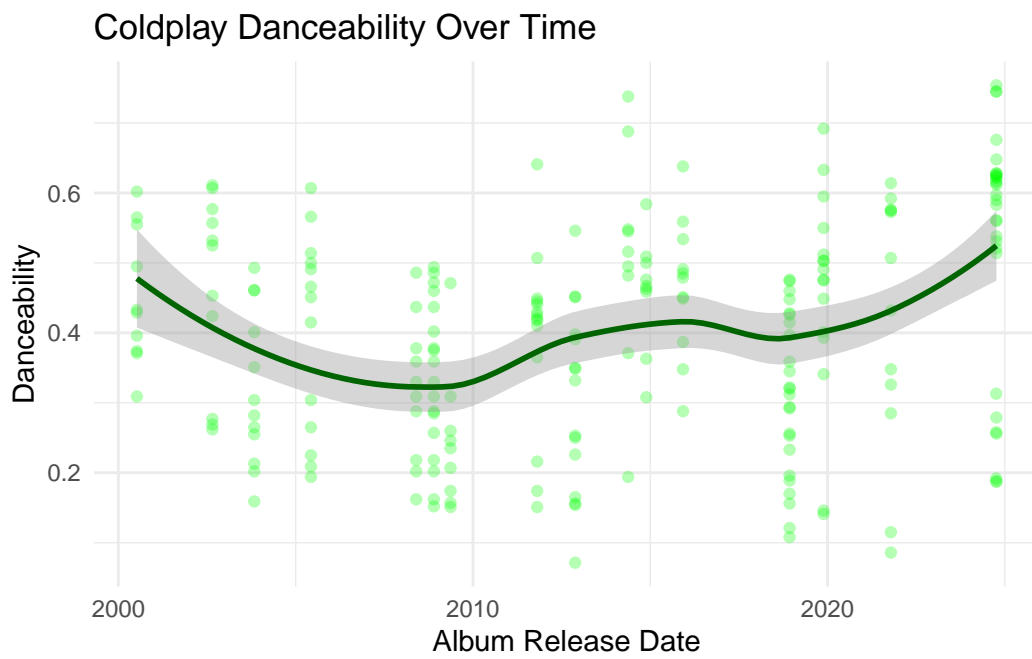


Figure 3: Coldplay Danceability Over Time

Energy follows the opposite pattern of danceability. In Figure 4 we see that energy starts low while rising steadily and reaches it's peak between 2010 and 2015, before going back down until the present year.

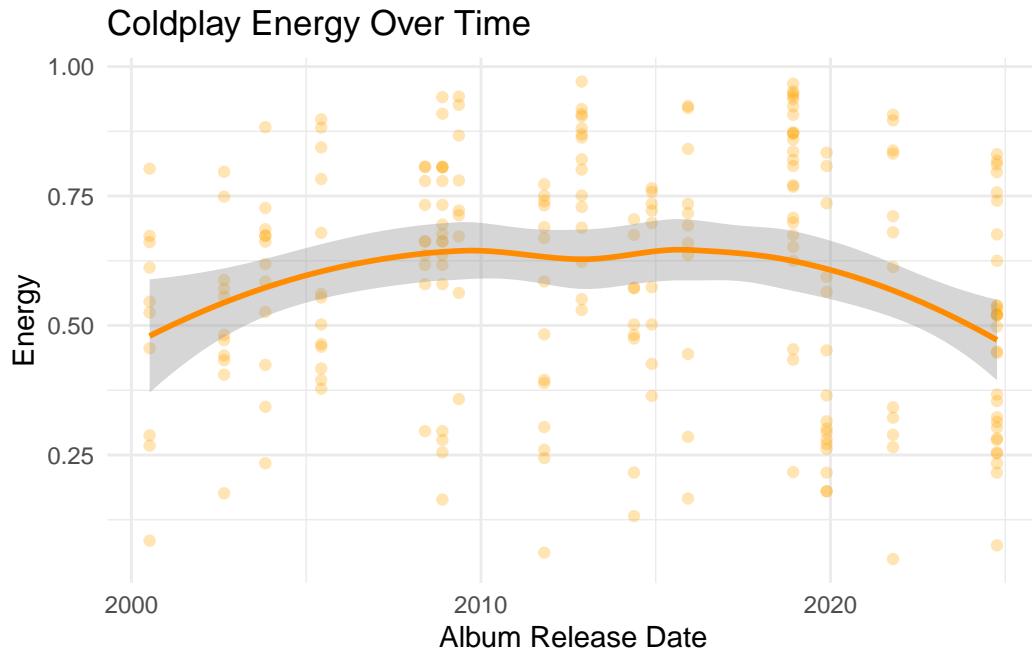


Figure 4: Coldplay Energy Over Time

Lastly, we looked at the instrumentalsness of Coldplay's songs and how this feature has varied over their discography. As shown in Figure 5, Instrumentalsness went up with each subsequent album release before plateauing at it's current level. Since reaching it's peak, all albums subsequently released by Coldplay have had the same level of instrumentalsness.

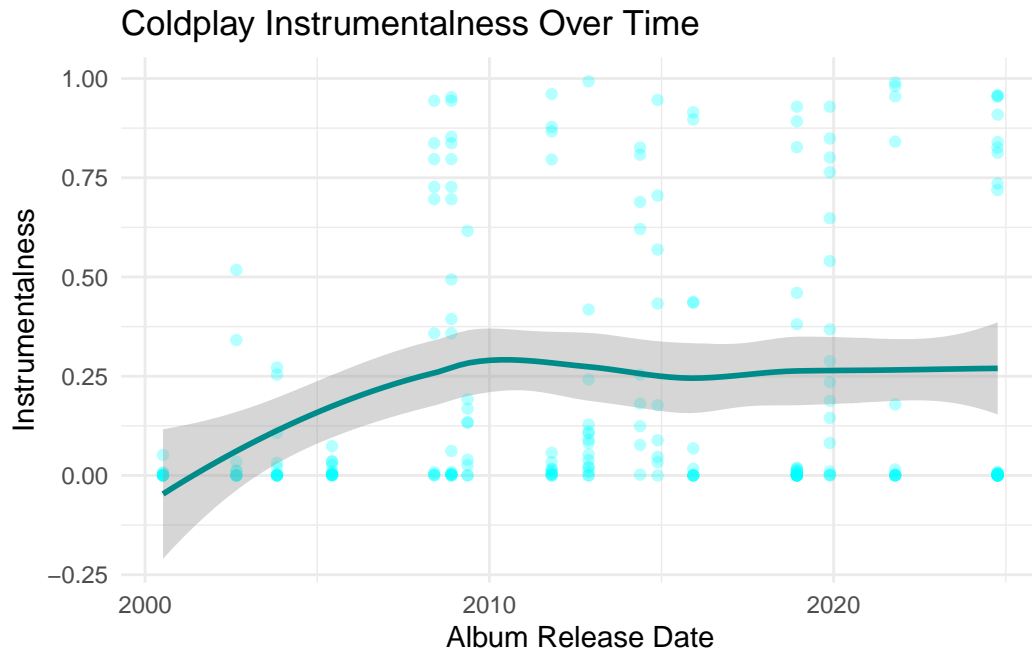


Figure 5: Coldplay Instrumentalness Over Time

3 Appendix

This data comes from Spotify and uses the Spotify for Developers platform (Spotify 2024a). We used R (R Core Team 2023) and the R Packages tidyverse (Wickham et al. 2019) and spotifyr (Thompson et al. 2024) to analyze this data and access the Spotify API.

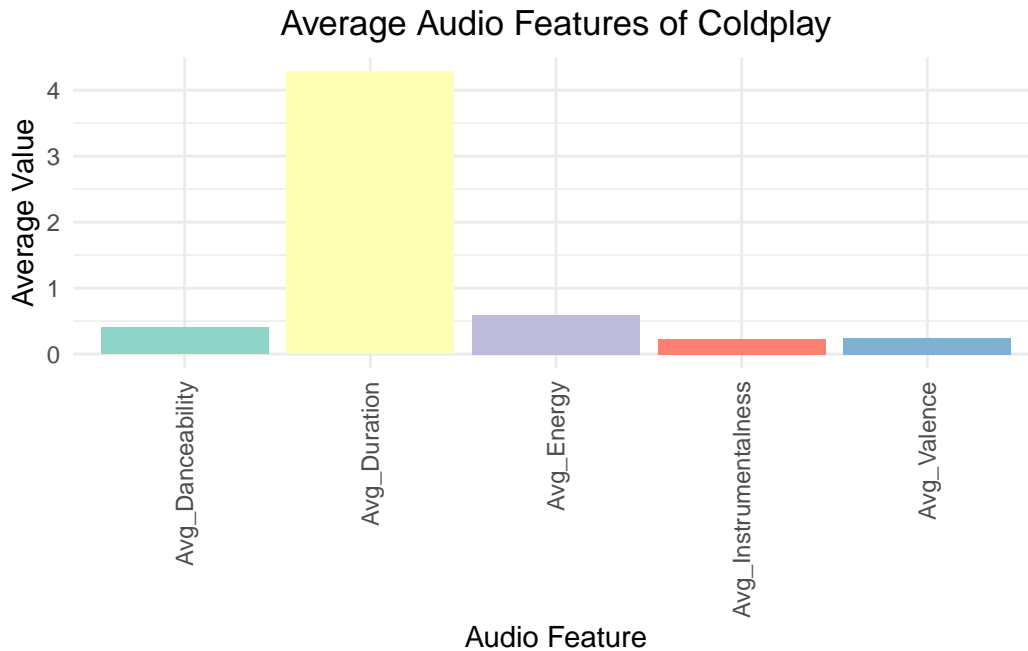


Figure 6: Summary statistics for the audio features of Coldplay’s discography.

References

- Encyclopaedia Britannica, Editors of. 2024. “Coldplay.” *Encyclopedia Britannica*. <https://www.britannica.com/topic/Coldplay>.
- R Core Team. 2023. *R: A Language and Environment for Statistical Computing*. Vienna, Austria: R Foundation for Statistical Computing. <https://www.R-project.org/>.
- Spotify. 2024a. “Coldplay.” <https://developer.spotify.com/>.
- . 2024b. “Get Track’s Audio Features.” <https://developer.spotify.com/documentation/web-api/reference/get-audio-features>.
- Thompson, Charlie, Josiah Parry, Donal Phipps, and Tom Wolff. 2024. “Spotifyr: R Wrapper for the Spotify Web API.” <https://www.rcharlie.com/spotifyr/>.
- Wickham, Hadley, Mara Averick, Jennifer Bryan, Winston Chang, Lucy D’Agostino McGowan, Romain François, Garrett Golemund, et al. 2019. “Welcome to the tidyverse.” *Journal of Open Source Software* 4 (43): 1686. <https://doi.org/10.21105/joss.01686>.