

Filter by City

All

Filter by room class

All

Filter by room class

All

Revenue

1.69bn

↑ 0.2%

RevPar

7,337

↑ 0.2%

DSRN

2528

↑ 0.2%

Occupancy %

57.8%

↑ 0.0%

ADR

12.70K

↑ 0.2%

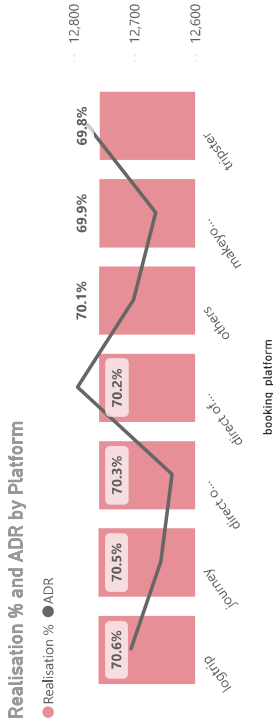
Realisation

70.1%

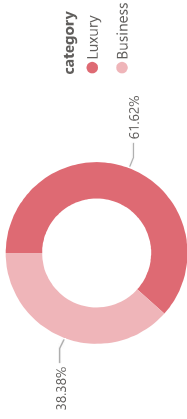
↓ -0.0%

% values in bottom are Week on Week Change

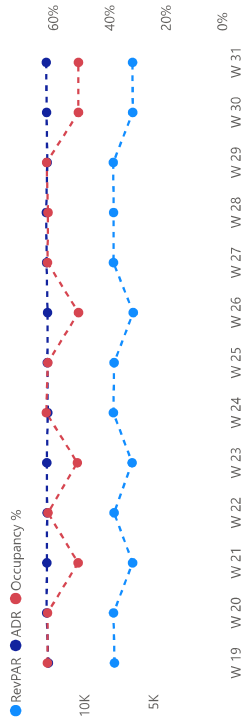
Day Type	RevPAR	Occupancy %	ADR	Realisation %
Weekend	7,972	62.6%	12,725	70.6%
Weekday	7,083	55.8%	12,682	69.9%
Total	7,337	57.8%	12,696	70.1%



% Revenue by category



Trend by Key Metrics

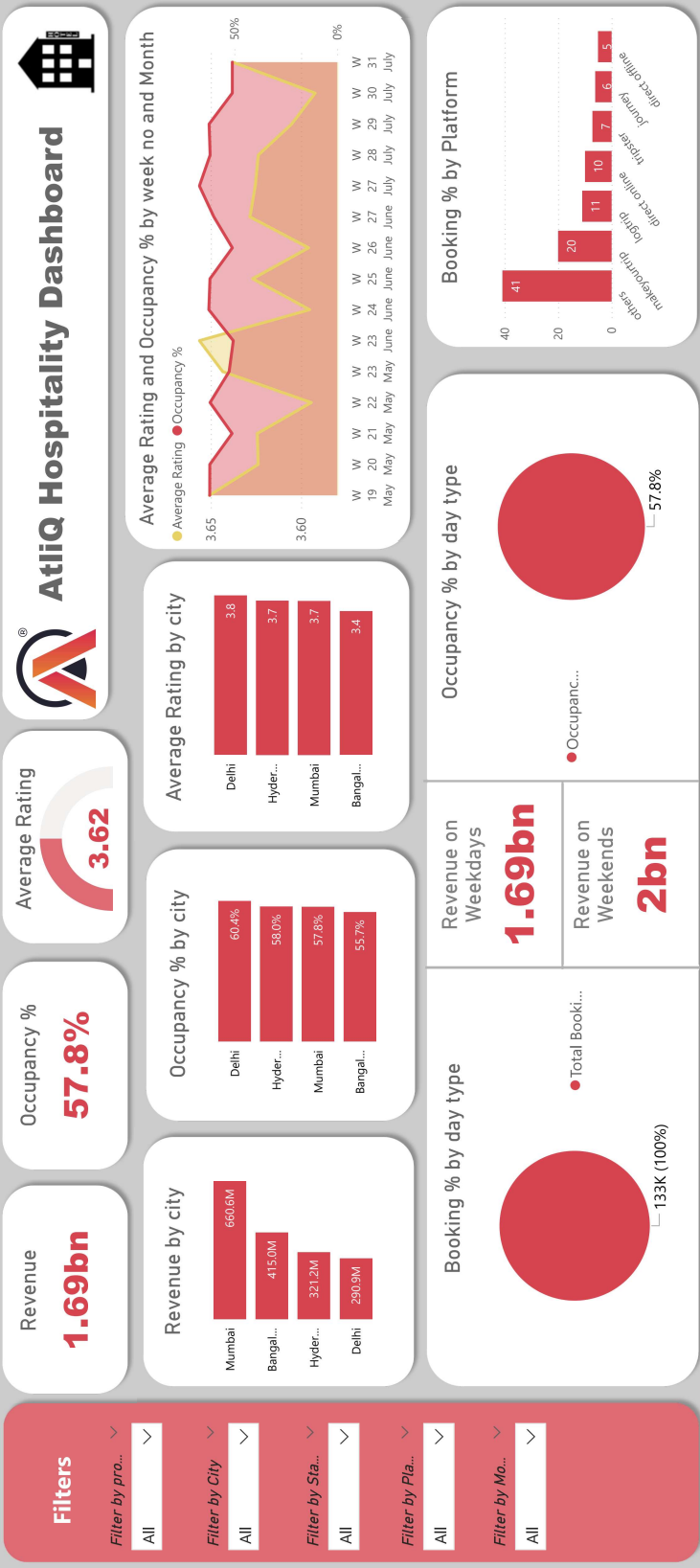


Property by Key Metrics

property_id	property_name	city	Revenue	Total Bookings	RevPAR	Occupancy %	ADR	DSRN	DBRN	DURN	Realisation %	Cancellation %	Average Rating
19558	Atliq Grands	Bangalore	54M	4316	5,527	44.3%	12,468	107	47	33	70.1%	24.5%	2.37
17564	Atliq Seasons	Mumbai	65M	3934	7,397	44.6%	16,597	97	43	31	70.6%	24.8%	2.30
18559	Atliq Exotica	Hyderabad	47M	5192	4,061	44.6%	9,111	128	57	40	70.6%	24.3%	2.33
17562	Atliq Bay	Mumbai	51M	3388	6,803	44.9%	15,167	83	37	26	69.6%	25.4%	2.37
18563	Atliq Palace	Hyderabad	44M	4669	5,014	52.9%	9,480	97	51	36	69.6%	26.0%	3.07
17560	Atliq City	Mumbai	87M	5940	7,763	53.1%	14,629	123	65	45	69.5%	25.1%	3.04
19561	Atliq Blu	Bangalore	72M	5669	6,774	53.2%	12,722	117	62	43	69.8%	24.6%	3.08
18558	Atliq Grands	Hyderabad	46M	4420	5,514	53.4%	10,331	91	49	34	69.7%	25.1%	3.06
16562	Atliq Bay	Delhi	56M	4762	6,254	53.4%	11,712	98	52	36	69.3%	25.2%	3.07
Total			1688M	132939	7,337	57.8%	12,696	2528	1461	1025	70.1%	24.8%	3.62



RevPAR - Revenue per available room | DSRN - Daily sellable room nights | ADR - Average Daily Rate | DBRN - Daily Booked Room Nights | DURN - Daily Utilized Room Nights



Filters

Filter by pro...

>

>

All

Filter by City

>

>

All

Filter by Sta...

>

>

All

Filter by Pla...

>

>

All

Filter by Mo...

>

>

All

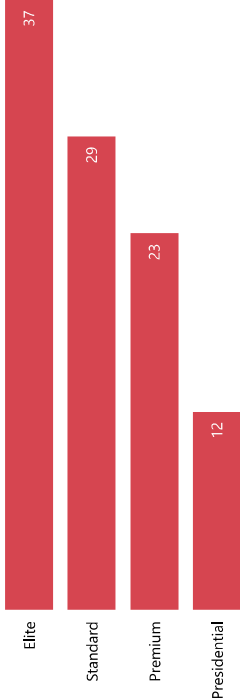
Property by Key Metrics

property_id	property_name	city	Average Rating	Occupancy %	Cancellation %	Rev
16559	Atliq Exotica	Mumbai	4.32	65.9%	24.6%	117
17563	Atliq Palace	Mumbai	4.29	66.1%	24.4%	100
17559	Atliq Exotica	Mumbai	4.32	66.1%	24.0%	92
16563	Atliq Palace	Delhi	4.27	66.3%	25.2%	88
17560	Atliq City	Mumbai	3.04	53.1%	25.1%	88
19562	Atliq Bay	Bangalore	4.28	65.7%	24.3%	87
19560	Atliq City	Bangalore	4.28	65.5%	26.5%	80
17558	Atliq Grands	Mumbai	3.05	53.6%	25.7%	73
17561	Atliq Blu	Mumbai	4.30	66.2%	24.4%	73
19561	Atliq Blu	Bangalore	3.08	53.2%	24.6%	72
18562	Atliq Bay	Hyderabad	4.31	65.8%	24.7%	68
19563	Atliq Palace	Bangalore	3.02	53.4%	25.4%	67
17564	Atliq Seasons	Mumbai	2.30	44.6%	24.8%	65
18560	Atliq City	Hyderabad	4.26	66.1%	24.1%	60
19559	Atliq Exotica	Bangalore	3.04	53.7%	24.5%	59
16561	Atliq Blu	Delhi	4.28	65.7%	25.6%	57
16562	Atliq Bay	Delhi	3.07	53.4%	25.2%	55
18561	Atliq Blu	Hyderabad	4.25	65.5%	24.3%	55
16560	Atliq City	Delhi	3.01	53.6%	24.0%	54
19558	Atliq Grands	Bangalore	2.37	44.3%	24.5%	53
17562	Atliq Bay	Mumbai	2.37	44.9%	25.4%	51
18559	Atliq Exotica	Hyderabad	2.33	44.6%	24.3%	47
18558	Atliq Grands	Hyderabad	3.06	53.4%	25.1%	45
18563	Atliq Palace	Hyderabad	3.07	52.9%	26.0%	44
16558	Atliq Grands	Delhi	4.25	65.8%	25.1%	39



AtliQ Hospitality Dashboard

Booking % by Room class



Revenue by property name

