

# BANK LOAN REPORT | SUMMARY



## Summary

Overview

Details

## Purpose

All

## State

All

## Grade

All

### Total Loan Applications

38.6K

MTD

4.3K

MoM

6.9%

### Total Funded Amount

\$435.8M

\$54.0M

13.0%

### Total Amount Recived

\$473.1M

MTD

\$58.1M

MoM

15.8%

### Avg Interest Rate

12.0%

MTD

12.4%

MoM

3.5%

### Avg DTI

13.3%

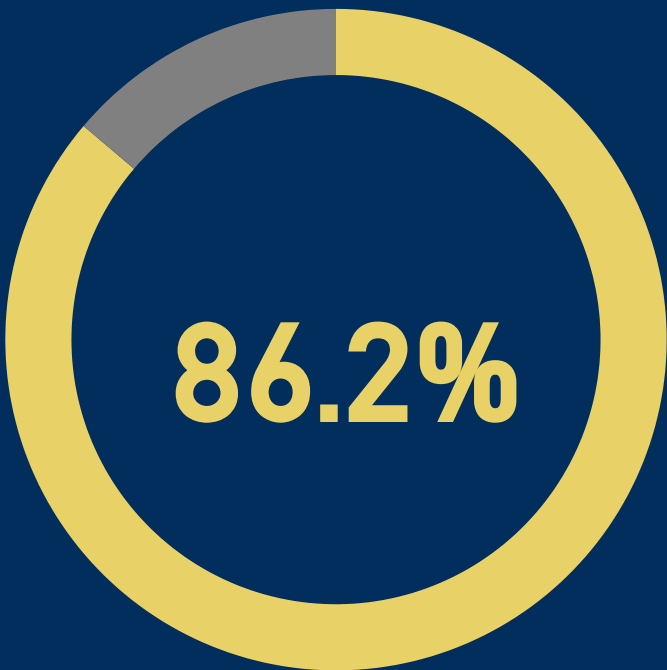
MTD

13.7%

MoM

2.7%

### GOOD LOAN ISSUED



Good Loan Applications

\$33.2K

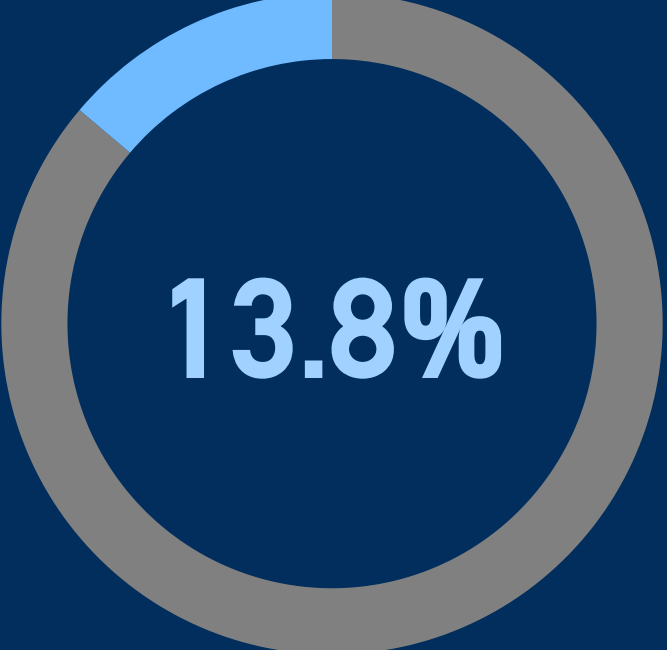
Good Loan Funded Amount

\$370.2M

Good Loan Recived Amount

\$435.8M

### BAD LOAN ISSUED



Bad Loan Applications

5.3K

Bad Loan Funded Amount

\$65.5M

Bad Loan Recived Amount

\$37.3M

### LOAN STATUS

Loan Status	Total Loan Applications	Total Funded Amount	Total Amount Recived	MTD Funded Amount	MTD Amount Recived	Avg Interest Rate	Avg DTI
Fully Paid	32145	\$351,358,350	\$411,586,256	\$41,302,025	\$47,815,851	11.64%	13.17%
Charged Off	5333	\$65,532,225	\$37,284,763	\$8,732,775	\$5,324,211	13.88%	14.00%
Current	1098	\$18,866,500	\$24,199,914	\$3,946,625	\$4,934,318	15.10%	14.72%
Grand Total	38576	\$435,757,075	\$473,070,933	\$53,981,425	\$58,074,380	12.05%	13.33%



# BANK LOAN REPORT | OVERVIEW

Total Loan Applications

5333

MTD

0.6K

MoM

15.7%

Total Funded Amount

\$65.5M

\$8.7M

16.3%

Total Amount Recived

\$37.3M

MTD

\$5.3M

MoM

33.3%

Avg Interest Rate

13.9%

MTD

14.3%

MoM

-0.4%

Avg DTI

14.0%

MTD

14.7%

MoM

4.3%

Summary

Overview

Details

Selection Measure

Total Amount Recived

Good Vs Bad Loan

Bad Loan

State

All

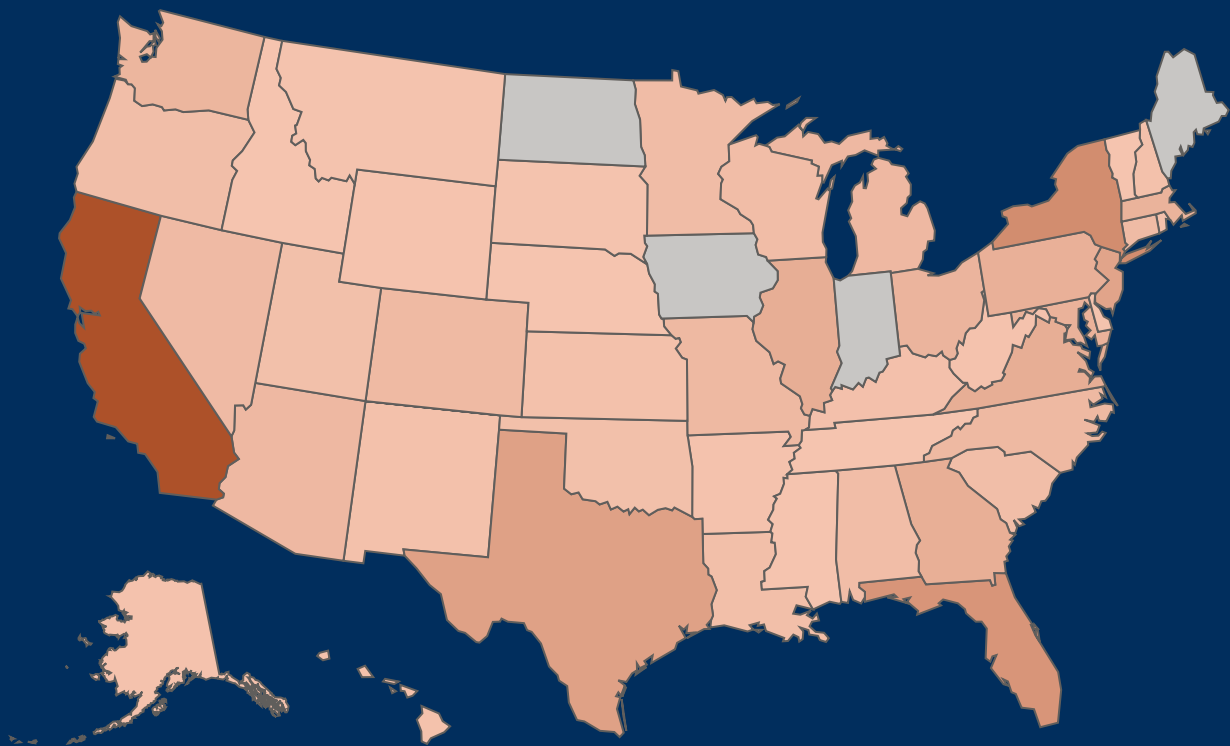
Grade

All

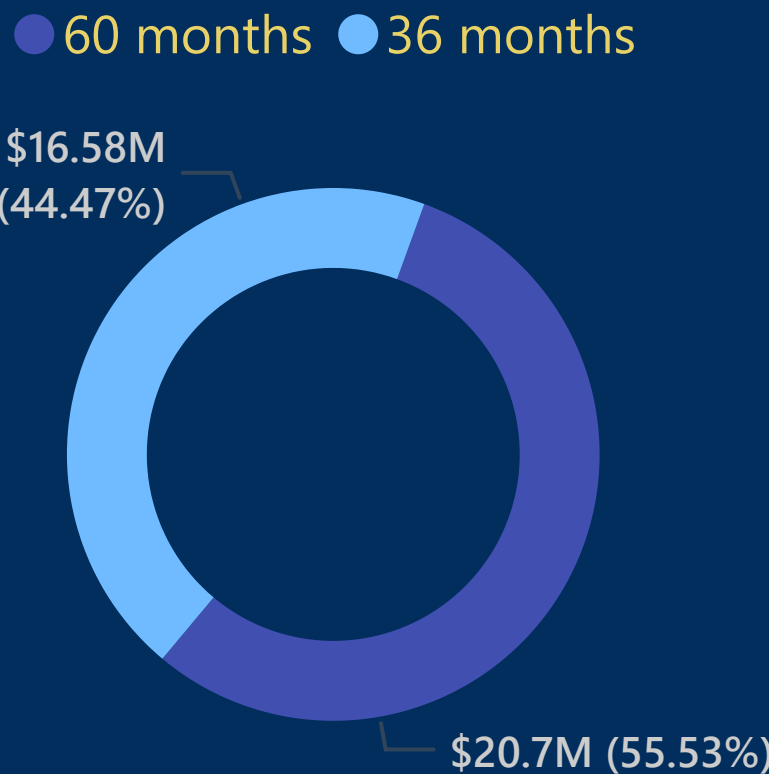
Total Amount Recived by Month



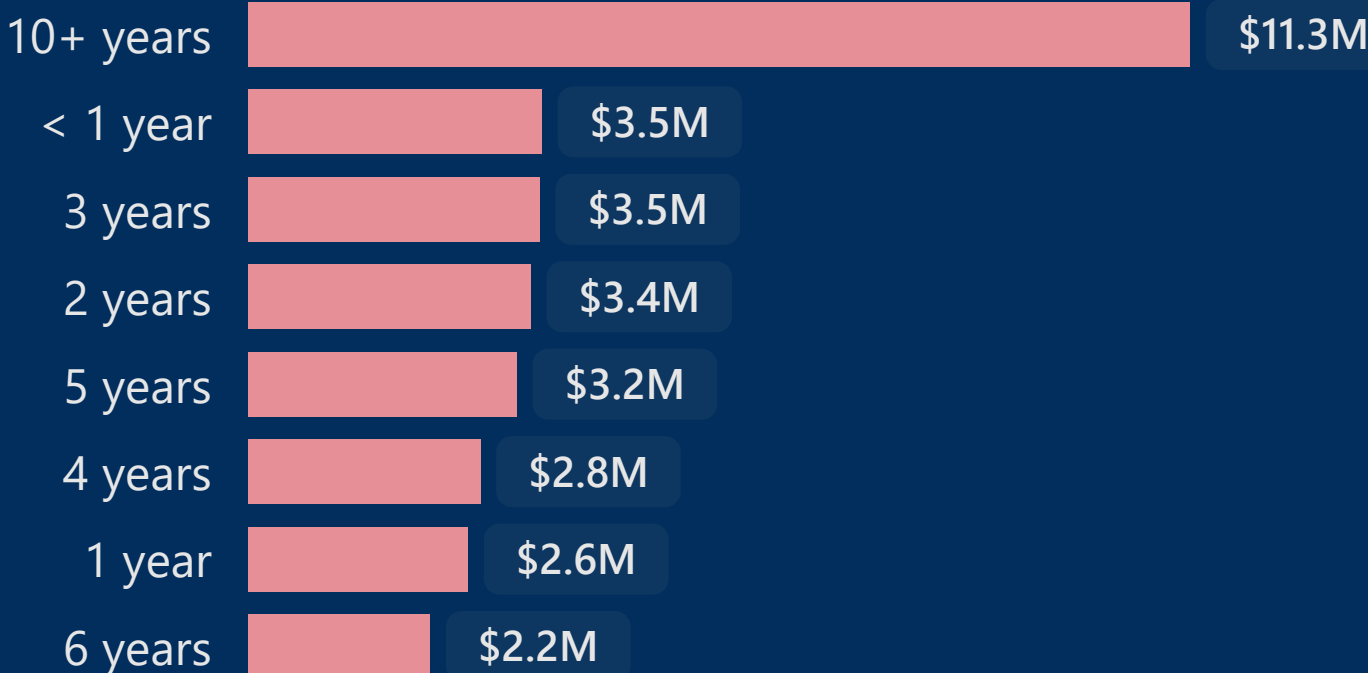
Total Amount Recived by State



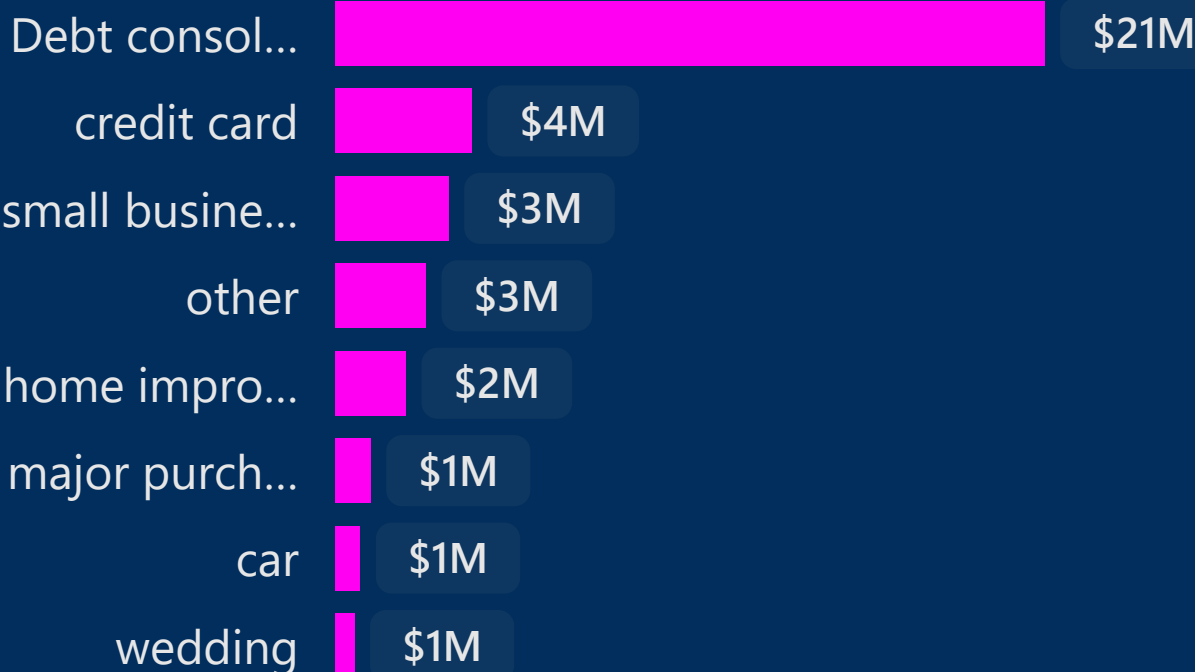
Total Amount Recived by Term



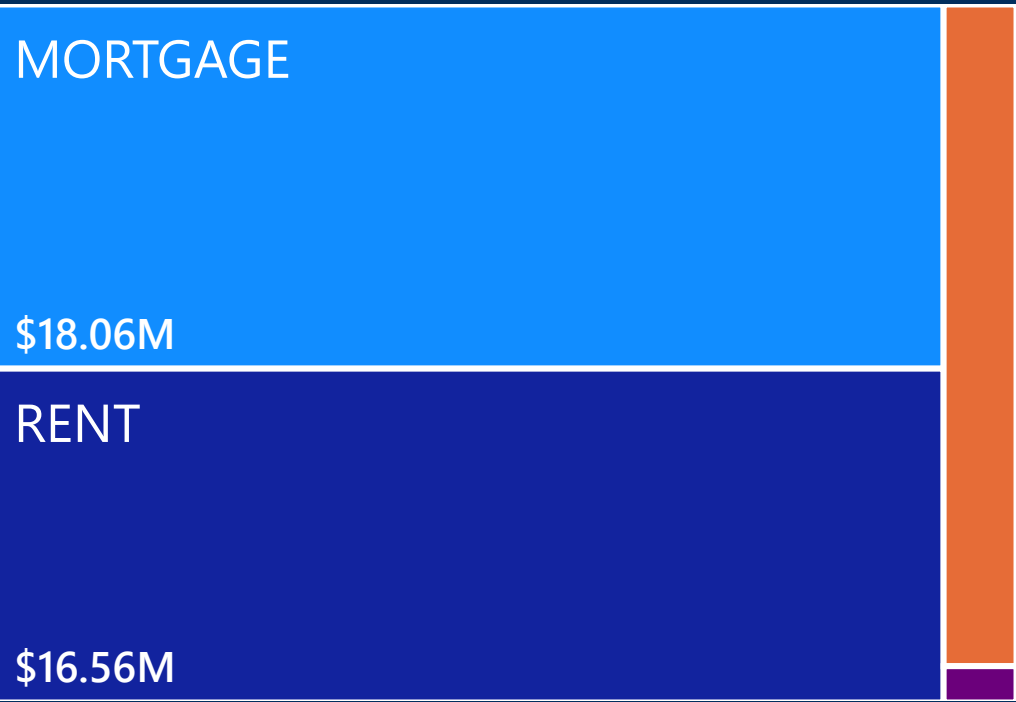
Total Amount Recived by Employee Length



Total Amount Recived by Purpose



Total Amount Recived by Home Ownership





# BANK LOAN REPORT | OVERVIEW



Total Loan Applications

5333

MTD

0.6K

MoM

15.7%

Total Funded Amount

\$65.5M

\$8.7M

16.3%

Total Amount Recived

\$37.3M

MTD

\$5.3M

MoM

33.3%

Avg Interest Rate

13.9%

MTD

14.3%

MoM

-0.4%

Avg DTI

14.0%

MTD

14.7%

MoM

4.3%

Summary

Overview

Details

Selection Measure

Total Amount Recived



Good Vs Bad Loan

Bad Loan



State

All



Grade

All



id	Purpose	Home Ownership	Sum of loan amount	Grade	issue date	Funded Amount	Interest rate	Installment	Amount Recived
632417	small business	OWN	35000	F	11 May 2021	\$35,000	0.20	932.17	\$10,430
673070	Debt consolidation	MORTGAGE	35000	E	11 February 2021	\$35,000	0.18	879.47	\$3,511
674982	Debt consolidation	MORTGAGE	35000	G	11 February 2021	\$35,000	0.21	951.21	\$14,374
679046	Debt consolidation	OWN	35000	E	11 February 2021	\$35,000	0.16	858.59	\$10,297
679239	credit card	MORTGAGE	35000	E	11 February 2021	\$35,000	0.17	865.52	\$28,981
682280	wedding	RENT	35000	E	11 March 2021	\$35,000	0.16	858.59	\$8,667
683184	Debt consolidation	MORTGAGE	35000	D	11 February 2021	\$35,000	0.16	851.51	\$13,217
684594	credit card	MORTGAGE	35000	E	11 March 2021	\$35,000	0.16	858.59	\$23,819
684661	credit card	MORTGAGE	35000	F	11 March 2021	\$35,000	0.20	922.23	\$14,851
692755	Debt consolidation	MORTGAGE	35000	F	11 March 2021	\$35,000	0.19	907.73	\$20,878
694714	small business	OWN	35000	G	11 March 2021	\$35,000	0.20	791.48	\$5,643
697999	Debt consolidation	MORTGAGE	35000	E	11 March 2021	\$35,000	0.18	879.47	\$45,455
703111	Debt consolidation	RENT	35000	E	11 March 2021	\$35,000	0.17	865.52	\$44,398
703408	Debt consolidation	RENT	35000	F	11 March 2021	\$35,000	0.19	914.87	\$30,533
703555	small business	MORTGAGE	35000	D	11 March 2021	\$35,000	0.15	824.23	\$4,980
708974	home improvement	MORTGAGE	35000	C	11 March 2021	\$35,000	0.13	790.64	\$24,508
712546	Debt consolidation	MORTGAGE	35000	E	11 April 2021	\$35,000	0.18	886.49	\$43,218
715022	home improvement	MORTGAGE	35000	C	11 April 2021	\$35,000	0.13	790.64	\$3,162
716221	Debt consolidation	MORTGAGE	35000	D	11 April 2021	\$35,000	0.16	851.51	\$24,370