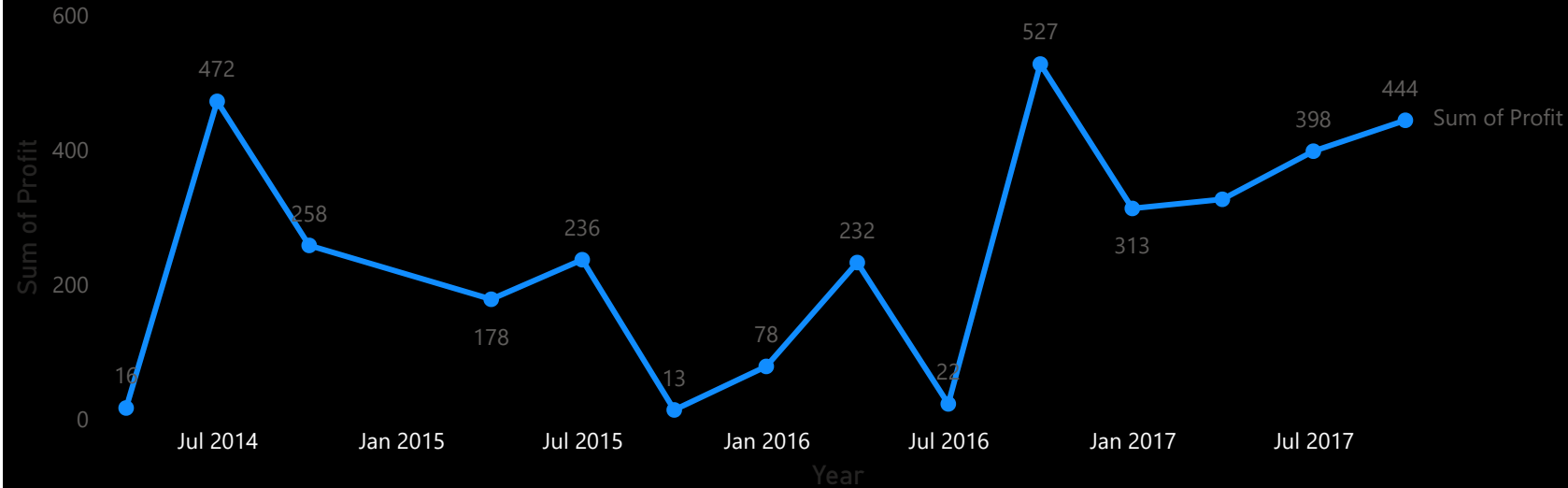
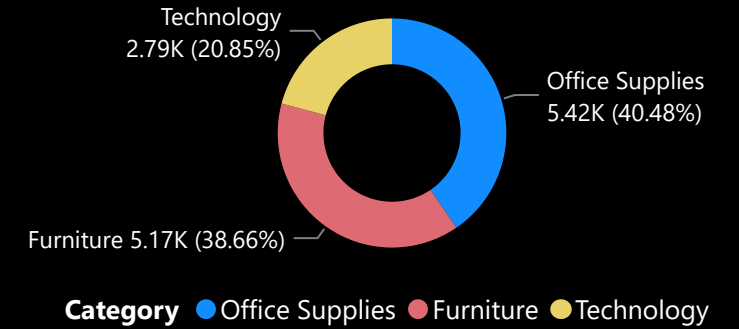


Superstore Dashboard

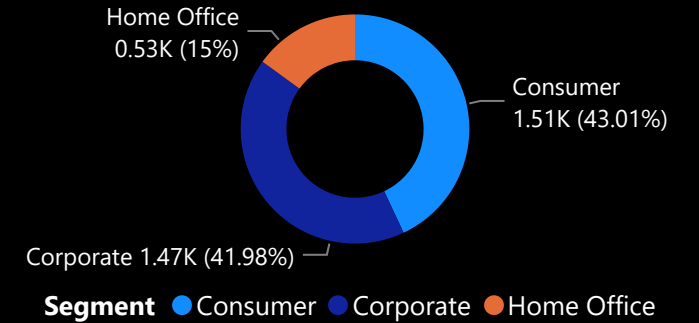
Sum of Profit by Year and Quarter




Sum of Sales by Category



Sum of Profit by Segment



Sum of Sales by Region



State	Category	Region	Sum of Quantity	Sum of Sales	Sum of Profit	Customer ID
Alabama	Office Supplies	East	15	589.48	187.37	JF-15190
Arizona	Office Supplies	East	13	135.35	39.93	MK-17905
Arkansas	Furniture	East	11	663.98	193.81	DR-12880
California	Office Supplies	East	11	67.32	29.37	BT-11680
Colorado	Office Supplies	East	11	470.36	122.29	SM-20950
Connecticut	Office Supplies	East	10	437.65	128.87	CC-12220
Delaware	Office Supplies	East	10	43.80	21.02	ML-17410
District of Columbia	Office Supplies	East	10	97.08	30.26	RS-19420
Florida	Office Supplies	East	9	79.79	25.77	AG-10900
Georgia	Office Supplies	East	8	121.24	21.49	AT-10735
Idaho	Office Supplies	East	8	523.16	148.86	SC-20380
	Office Supplies	East	8	237.64	113.81	TB-21055
	Office Supplies	East	7	48.16	22.15	FM-14215
	Technology	East	7	832.93	233.22	ML-17410
			6	22.22	0.18	CC-20950
	Total		281	13,384.36	3,511.49	