

Cucumber Report

26 Feb, 2023 4:45:06 PM

Start : Feb 26, 4:44:23.156 PM

End : Feb 26, 4:45:04.894 PM

Duration : 41.738 s

Features

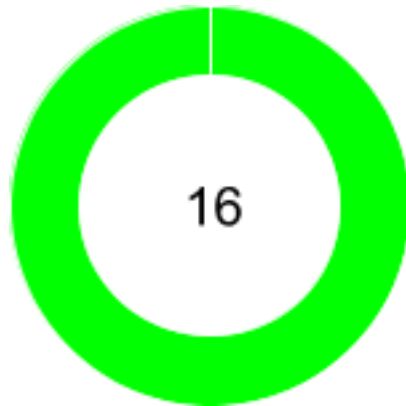
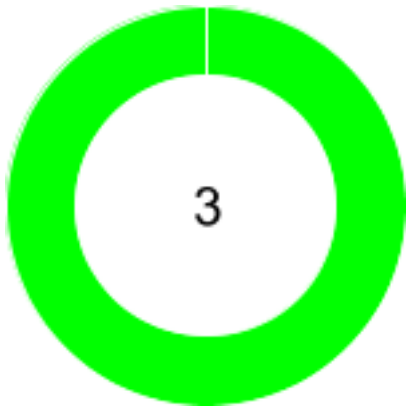
Scenarios

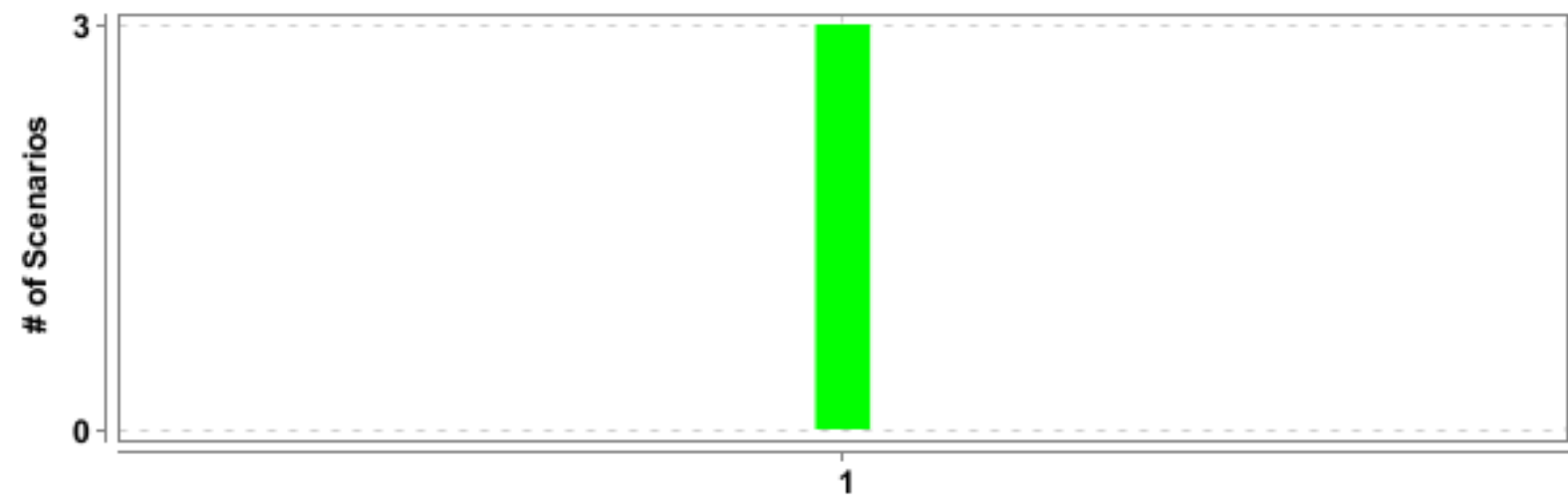
Steps

PASSED - 1
FAILED - 0
SKIPPED - 0

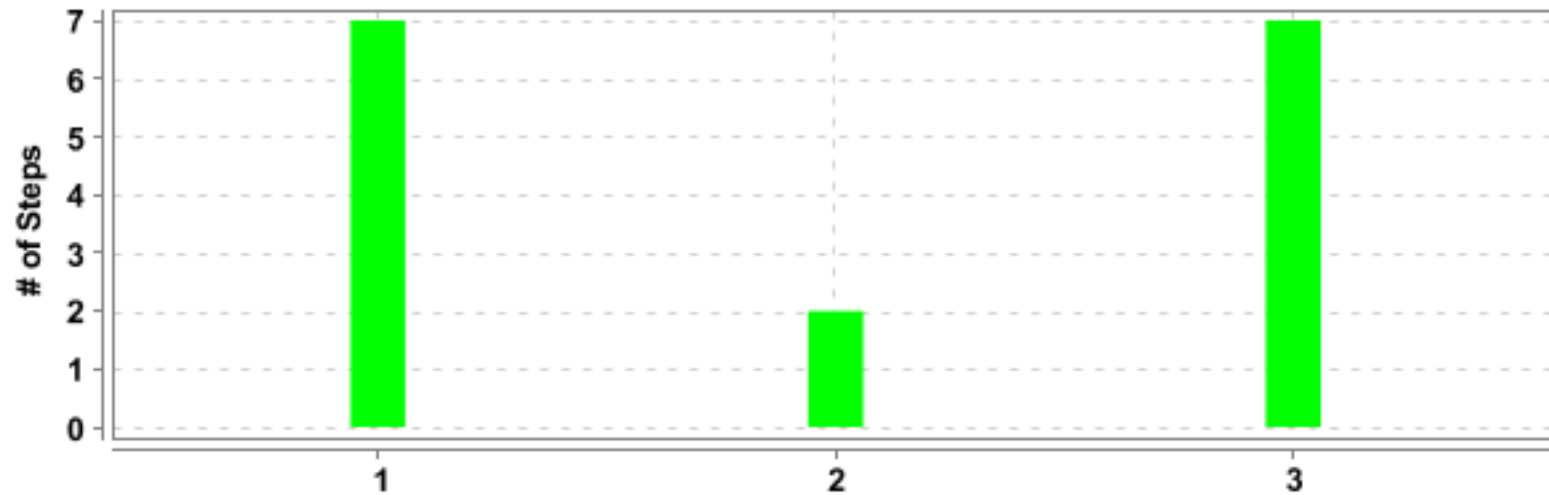
PASSED - 3
FAILED - 0
SKIPPED - 0

PASSED - 16
FAILED - 0
SKIPPED - 0






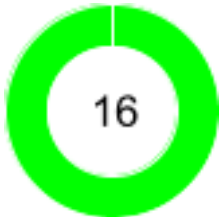
#	Feature Name	T	P	F	S	Duration
1	feature to test functionality of -> Simple Form Demo Drag & Drop Sliders Input Form Submit [Story ID - xxxxx]	3	3	0	0	41.738 s



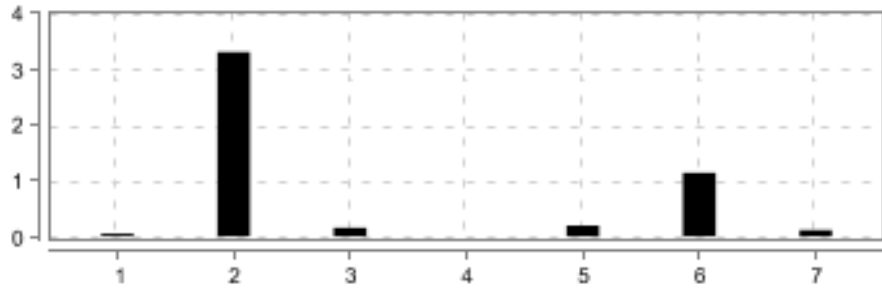

#	Feature Name	Scenario Name	T	P	F	S	Duration
1	<u>feature to test functionality of -> Simple Form Demo Drag & Drop Sliders *</u>	<u>Simple Form Demo [Scenario ID - xxxxx]</u>	7	7	0	0	17.682 s
2	<u>feature to test functionality of -> Simple Form Demo Drag & Drop Sliders *</u>	<u>"Drag & Drop Sliders [Scenario ID - xxxxx]</u>	2	2	0	0	9.469 s
3	<u>feature to test functionality of -> Simple Form Demo Drag & Drop Sliders *</u>	<u>"Drag & Drop Sliders [Scenario ID - xxxxx]</u>	7	7	0	0	14.530 s

* The feature name and/or scenario name has been cropped to fit in the available space.

(F)- feature to test functionality of -> Simple Form Demo | Drag & Drop Sliders | Input Form Submit [Story ID - xxxxx]

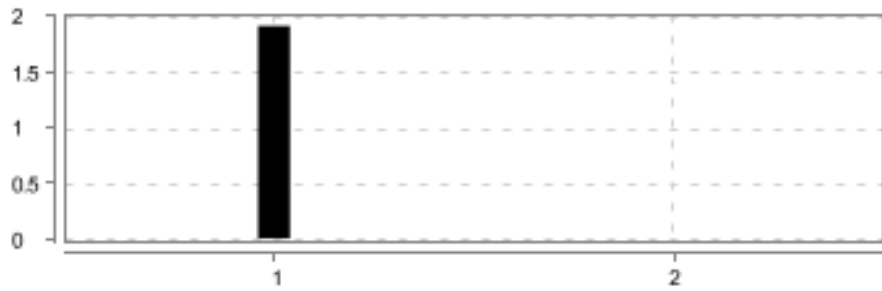

PASSED	DURATION - 41.738 s	Scenarios		Steps	
/ 4:44:23.156 PM // 4:45:04.894 PM /		Total - 3		Total - 16	
		Pass - 3		Pass - 16	
		Fail - 0		Fail - 0	
		Skip - 0		Skip - 0	

(S)- Simple Form Demo [Scenario ID - xxxxx]

<div>PASSED</div> <div>DURATION - 17.682 s</div>	<div></div>	Steps	<div></div>
/ 4:44:23.165 PM // 4:44:40.847 PM /		Total - 7	
feature to test functionality of -> Simple Form Demo Drag & Drop Sliders Input Form Submit *		Pass - 7	
@123 @101		Fail - 0	
		Skip - 0	

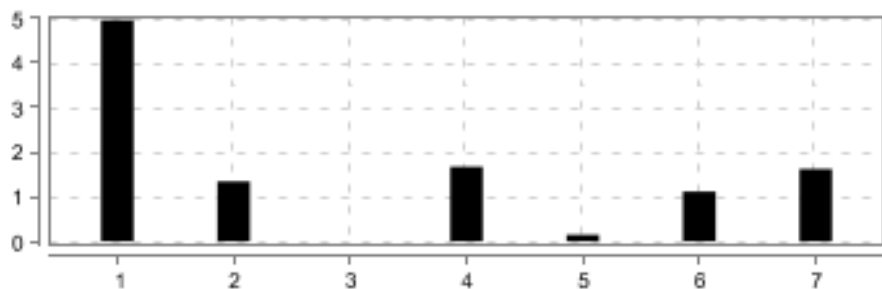

#	Step / Hook Details	Status	Duration
1	Given Open LambdaTest Selenium Playground from	PASSED	0.047 s
2	When Click "Simple Form Demo" under Input Forms	PASSED	3.304 s
3	Then Validate that the URL contains "simple-form-demo"	PASSED	0.151 s
4	And Create a variable for a string value "Welcome to LambdaTest"	PASSED	0.001 s
5	Then Use this variable to enter values in the "Enter Message" text box	PASSED	0.192 s
6	And Click on "Get Checked value"	PASSED	1.140 s
7	Then Validate whether the same text message is displayed in the right-hand panel under the "Your Message:" section	PASSED	0.110 s

(S)- "Drag & Drop Sliders [Scenario ID - xxxxx]

<div>PASSED</div> <div>DURATION - 9.469 s</div>		<div>Steps</div> <div>Total - 2</div> <div>Pass - 2</div> <div>Fail - 0</div> <div>Skip - 0</div>	
/ 4:44:40.879 PM // 4:44:50.348 PM /			
feature to test functionality of -> Simple Form Demo Drag & Drop Sliders Input Form Submit *			
@123 @102			

#	Step / Hook Details	Status	Duration
1	Given Open LambdaTest Selenium Playground from and click "Drag & Drop Sliders" under "Progress Bars & Sliders"	PASSED	1.911 s
2	Then Select the slider "Default value 15" and drag the bar to make it 95 by validating whether the range value shows 95	PASSED	0.000 s

(S)- "Drag & Drop Sliders [Scenario ID - xxxxx]

<div>PASSED</div> <div>DURATION - 14.530 s</div>		 <table border="1"><thead><tr><th>Step</th><th>Value</th></tr></thead><tbody><tr><td>1</td><td>5</td></tr><tr><td>2</td><td>1.5</td></tr><tr><td>3</td><td>0</td></tr><tr><td>4</td><td>1.8</td></tr><tr><td>5</td><td>0.2</td></tr><tr><td>6</td><td>1.2</td></tr><tr><td>7</td><td>1.7</td></tr></tbody></table>	Step	Value	1	5	2	1.5	3	0	4	1.8	5	0.2	6	1.2	7	1.7	<div>Steps</div> <div>Total - 7</div> <div>Pass - 7</div> <div>Fail - 0</div> <div>Skip - 0</div>	
Step	Value																			
1	5																			
2	1.5																			
3	0																			
4	1.8																			
5	0.2																			
6	1.2																			
7	1.7																			
/ 4:44:50.364 PM // 4:45:04.894 PM /																				
feature to test functionality of -> Simple Form Demo Drag & Drop Sliders Input Form Submit *																				
@123 @103																				

#	Step / Hook Details	Status	Duration
1	Given Launch LambdaTest Selenium Playground from and click "Input Form Submit" under "Input Forms"	PASSED	4.959 s
2	When Click "Submit" without filling in any information in the form	PASSED	1.340 s
3	Then Assert "Please fill in the fields" error message	PASSED	0.000 s
4	And Fill in Name, Email, and other fields	PASSED	1.673 s
5	Then From the Country drop-down, select "United States" using the text property	PASSED	0.147 s
6	And Fill all fields and click Submit	PASSED	1.118 s
7	Then Once submitted, validate the success message "Thanks for contacting us, we will get back to you shortly." on the screen	PASSED	1.621 s