

# Supply Chain Performance & Demand Forecasting Dashboard

Total revenue

578K

Total product Sold

46K

Manufacturing Cost

4.73K

Avg. Shipping (in days)

6

Total Order Quantities

5K

Avg Defect Rates in %

2

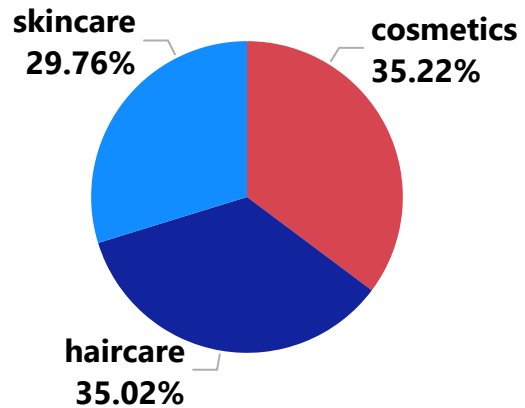
Total Prod Volumes

57K

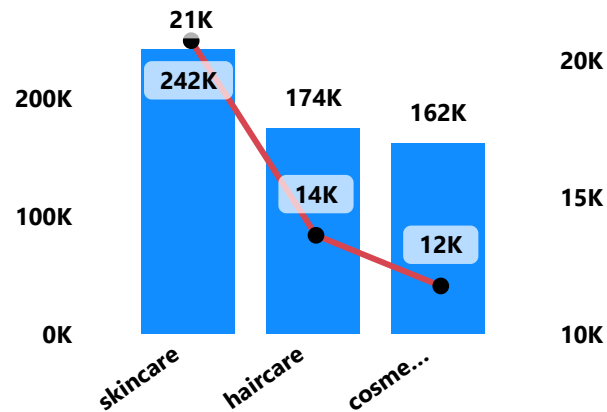
Total Stock Levels

5K

Percentage\_of\_Fail\_Inspection\_Rate by Product type



Products sold and revenue by product type



Customer demographics

All

Location

All

Long

Sh...

M...

Carrier B

Carrier C

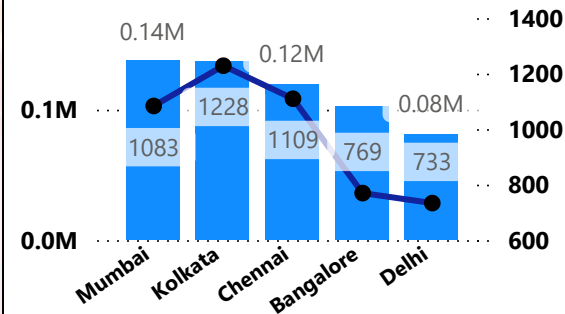
Carrier A

skincare

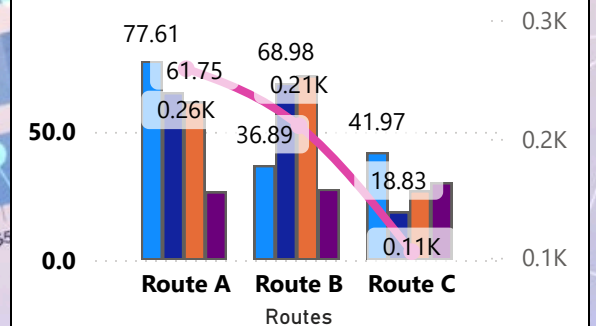
haircare

cosmetics

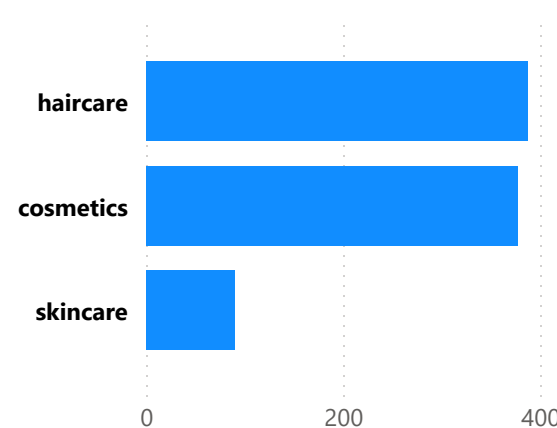
Total Order quantities & Revenue by Location



Shipping Cost by Route & Mode



Sum of Stock levels by Product type



Defect rate and Production Volumes by Product type

