

Credit Card Transaction Report

Revenue

57M

Total Interest

8M

Amount

46M

Count

667K

card_category	Sum of Revenue	Sum of total_trans_amt	Sum of interest_earned
Blue	4,71,88,612	37840749	6614173
Gold	25,33,682	2091362	384755
Platinum	11,35,608	953314	161629
Silver	56,59,109	4647596	821923
Total	5,65,17,011	45533021	7982480

Q4

Q3

Q2

Q1

week_start_date

All

F

M

Gold

Silver

Blue

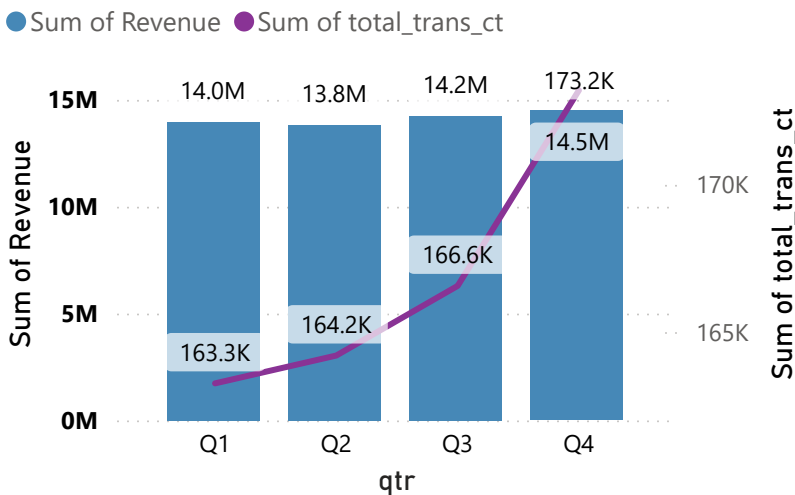
Platinum

Low

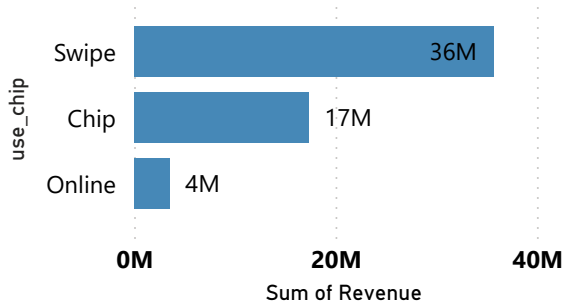
Med

High

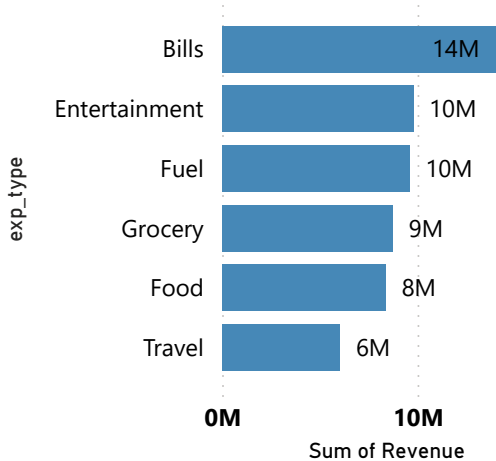
QTR Revenue and total trans count



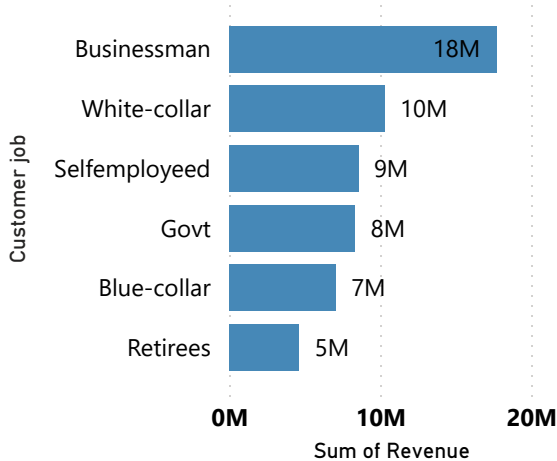
Revenue by Use Chip



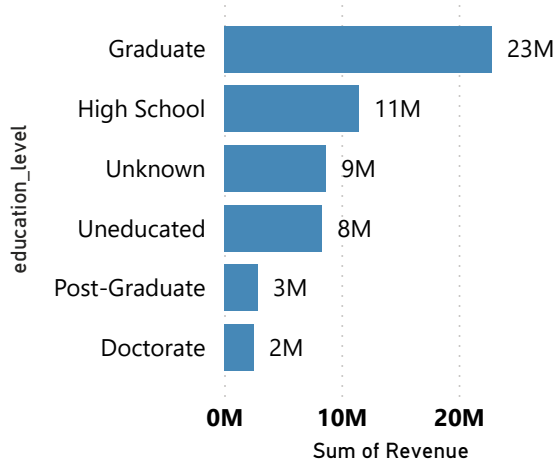
Revenue by Expenditure type



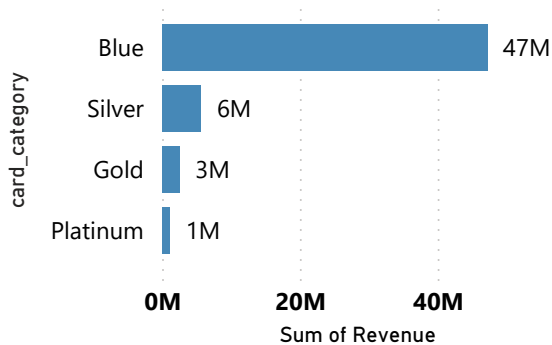
Revenue by Customer job



Revenue by Education Level



Revenue by Card Category



Credit Card Customer Report

Revenue

57M

Avg Customer Age

46

Income

588M

CSS

3.19

Q4

Q3

Q2

Q1

week_start_date

All

Gold

Silver

Blue

Platinum

Swipe

Online

Chip

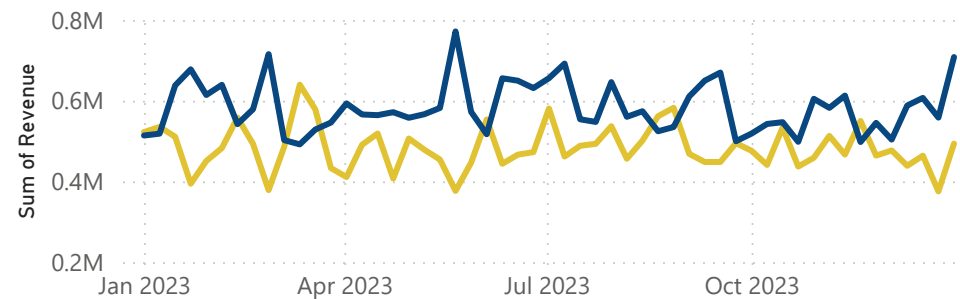
M

F

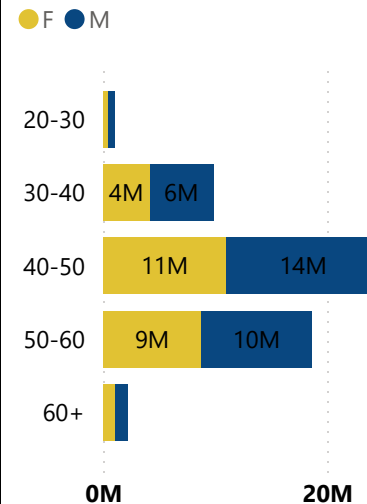
31M

26M

Revenue by Week

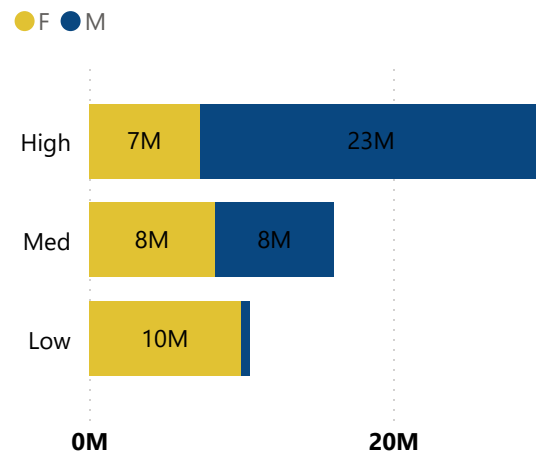


Revenue by Age Group

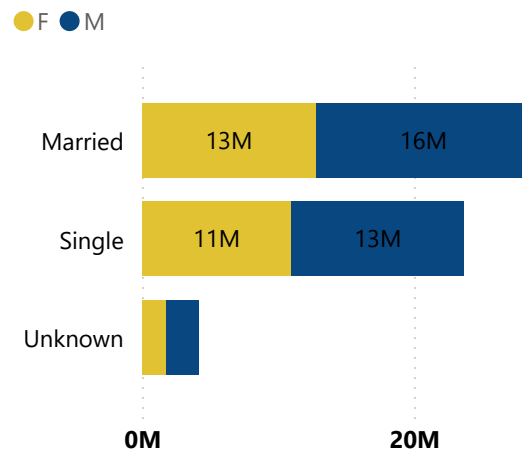


customer_job	Sum of Revenue	Sum of interest_earned	Sum of income
Blue-collar	70,40,606	967751	73516911
Businessman	1,76,97,472	2584604	190350431
Govt	83,35,534	1182231	90834727
Retirees	46,17,448	641692	49619308
Total	5,65,17,011	7982480	587599783

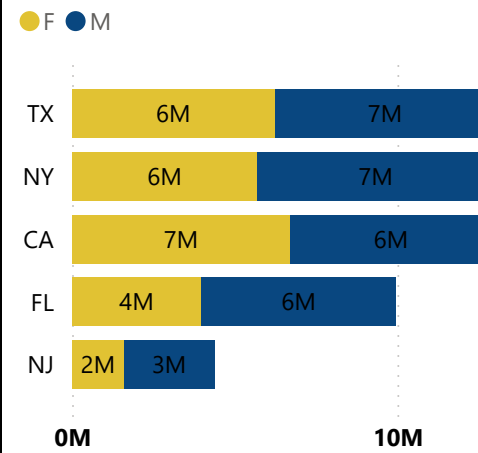
Revenue by Expenditure type



Revenue by Martial Status



Top 5 States



Revenue by Dependent

