

# Credit Card Transaction Report

45M

Total Transaction Amount

55.32M

Total Revenue

656K

Total Transaction Volume

Card_Category	Total Revenue	Total Interest Earned	Total Transaction Amount
Blue	46,139,397.74	6,495,887.74	36957875
Silver	5,586,332.28	812,081.28	4586746
Gold	2,454,072.16	373,784.16	2024078
Platinum	1,135,608.05	161,629.05	953314
Total	55,315,410.23	7,843,382.23	44522013

Week Number

All

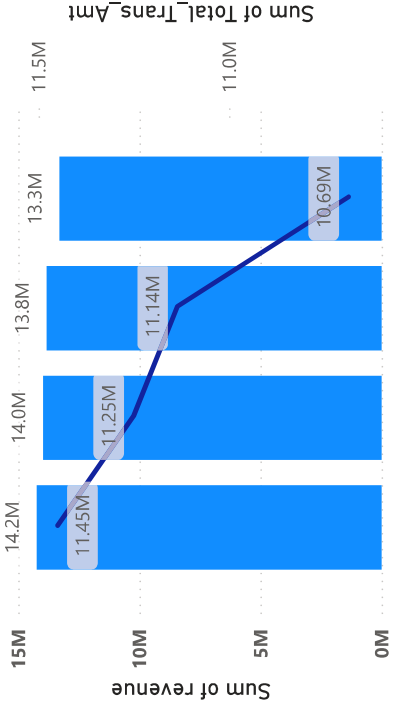
Blue

Gold

Platinum

Revenue by Total Trans. Amt, by Qtr

Sum of revenue Sum of Total\_Trans\_Amt



Revenue by Gender

M F



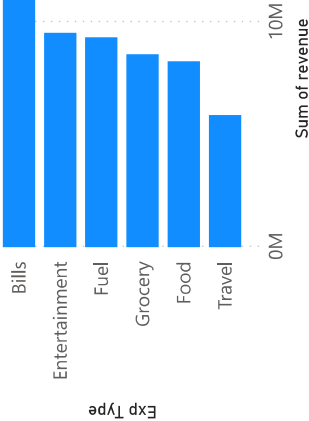
Q1

Q3

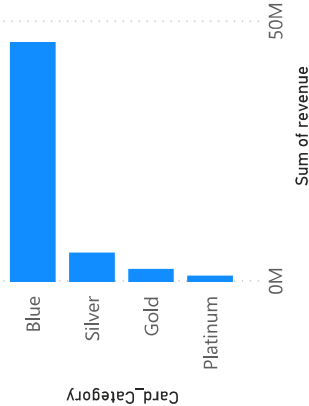
Q2

Q4

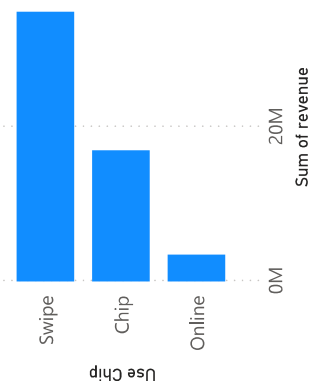
Sum of revenue by Exp Type



Sum of revenue by Card\_Category



Sum of revenue by Use Chip



Sum of Customer\_Acq\_Cost by Card\_Category

