

HR ANALYTICS DASHBOARD

Select all

Human Resources

Research & Development

Sales

Male

Fe...

Count of Employee

1470

Average Age of Employee

37

Average Salary of Employee

6.50K

Average Years at Company Employee

7.01

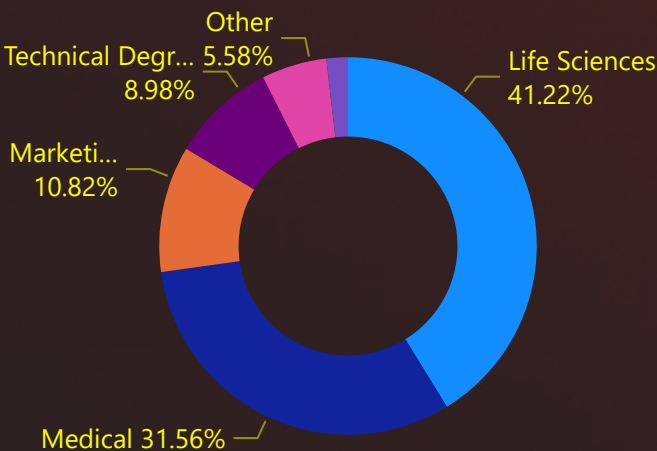
Average Hourly Rate

66

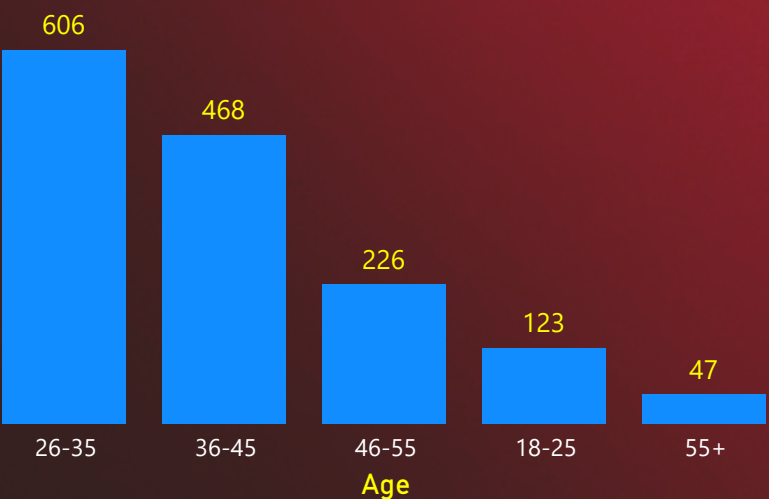
882

588

Attrition by Education




Attrition by Age



Job Role vs Performance Rate

JobRole	1	2	3	4	Total
Sales Representative	38	65	85	73	261
Sales Executive	216	168	281	354	1019
Research Scientist	173	169	282	301	925
Research Director	47	48	85	68	248
Manufacturing Director	83	103	153	123	462
Manager	66	67	83	110	326
Laboratory Technician	179	154	234	252	819
Human Resources	32	49	42	40	163
Healthcare Representative	81	60	137	135	413

Attrition by Salary Slab



Attrition by Job Role



Attrition by Years at Company

