

Telangana Government Tourism Dashboard

Home

Domestic

Foreign

district

All

year

All

month

All

35M

Sum of Population

7.45M

Visitors Per Month

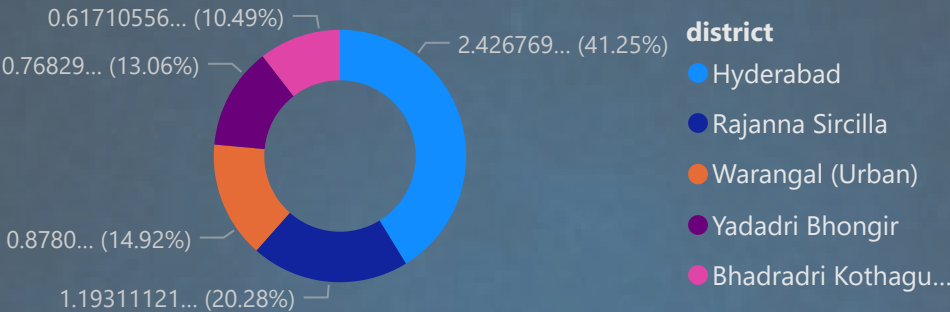
-4.37%

CARG

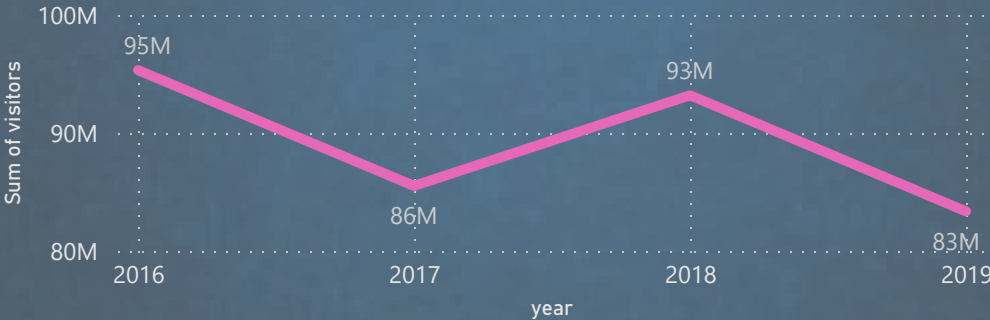
30

Count of district

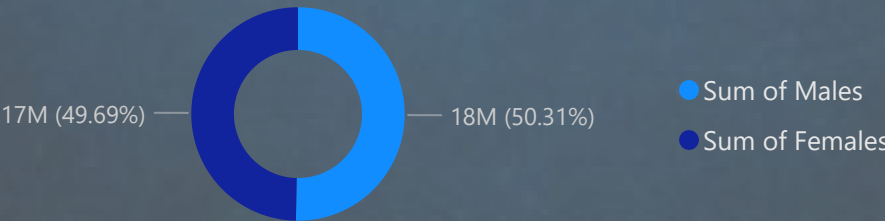
Population to Tourist Footfall Ratio 1 by district



Sum of visitors by year



Sum of Males and Sum of Females



Districts	Sum of Population
YADADRI	739448
WARANGAL (U)	1080858
WARANGAL (R)	718537
VIKARABAD	927140
SURYAPET	1099560
SIDDIPET	1012065
SANGAREDDY	1527628
RANGAREDDY	2446265
PEDDAPALLI	795332
NIZAMABAD	1571022
NIRMAL	709418
NALGONDA	1618416
NAGARKURNOOL	861766
MEDCHAL	2440073
MEDAK	767428
MANCHERIAL	807037
MAHABUBNAGAR	1486777
MAHABUBABAD	774549
KHAMMAM	1401639
KARIMNAGAR	1005711
KAMAREDDY	972625
JAYASHANKAR	711434
JAGTIAL	985417
HYDERABAD	3943323
BHADRACHALAM	1069261
Total	32181701

Domestic Telangana Government Tourism

7.42M

Visitors Per Month Domestic

-4.44%

CARG Domestic

356M

Sum of visitors

29

Count of district

district

All


year

All

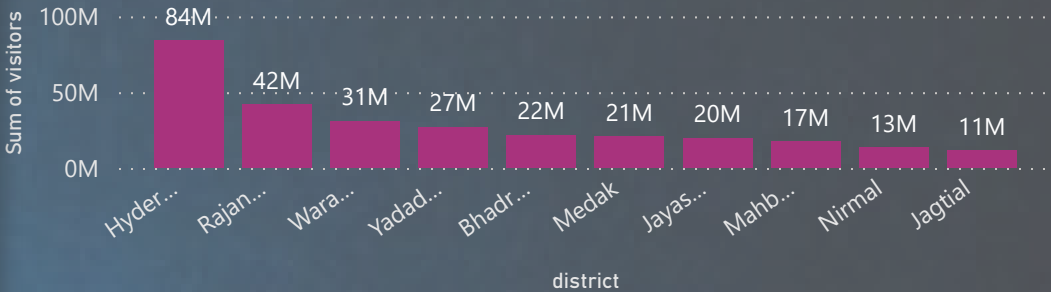
month

All

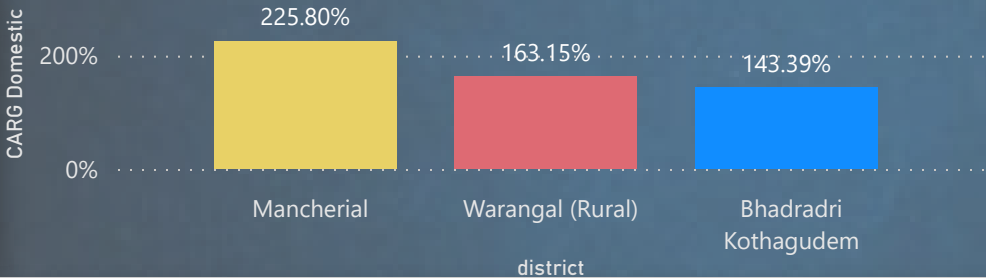
Average of Total_revenue by Year




Sum of visitors by district



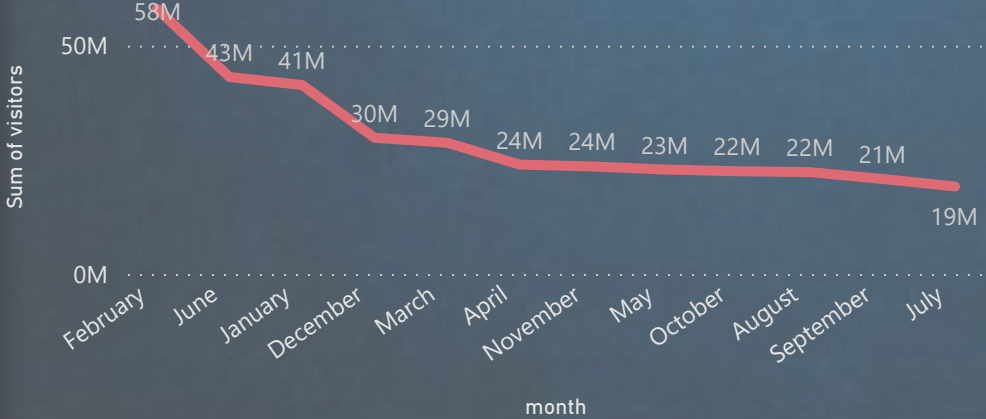
CARG Domestic by district



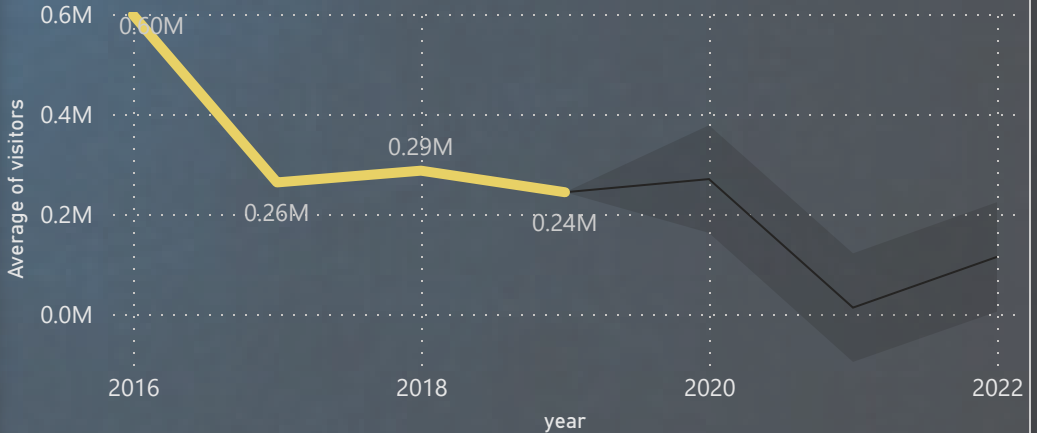
CARG Domestic by district



Sum of visitors by month



Average of visitors by year



Foreign Telangana Government Tourism

22.08K

Visitors Per Month Foreign

24.74%

CARG Foreign

1M

Sum of visitors

14

Count of district

district

All

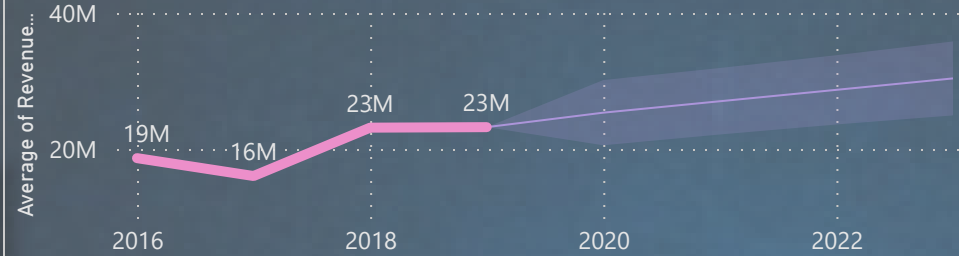
year

All


month

All

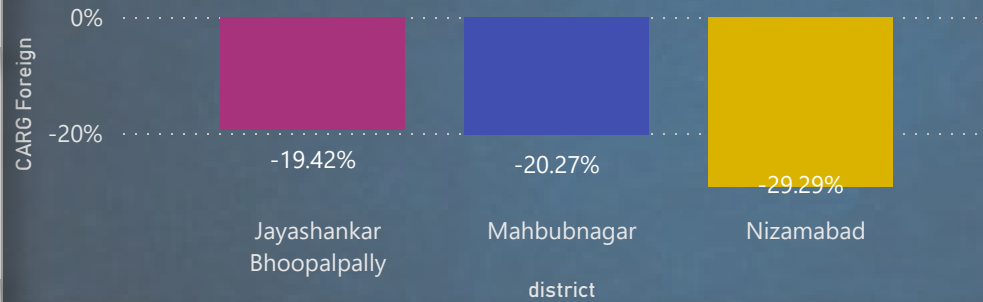
Average of Revenue_earned by year



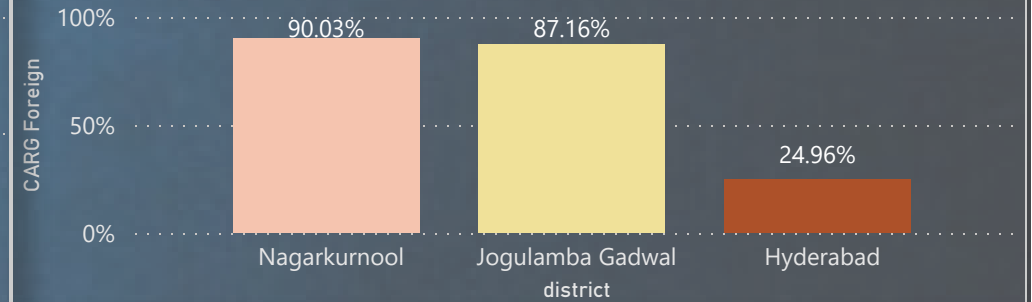
Sum of visitors by district



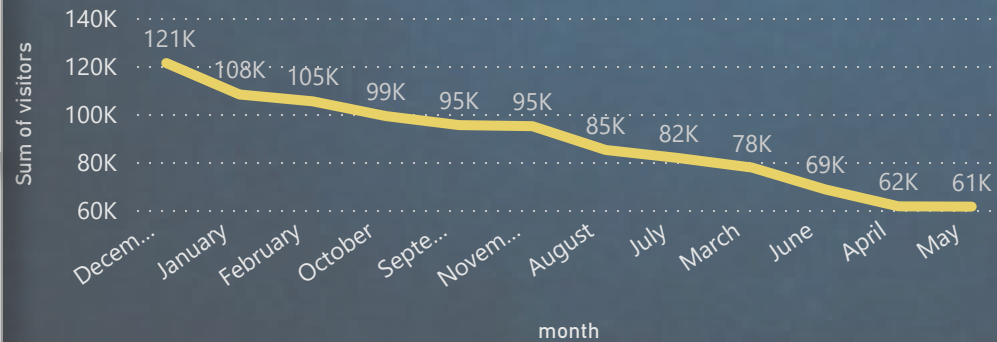
CARG Foreign by district



CARG Foreign by district



Sum of visitors by month



Average of visitors

