

1

2

3

4

5

6

1

2

3

4

5

6

7

8

SCHEMATIC DRAWING NOTES:

1. ANY COMPONENT MANUFACTURER PART NUMBERS SHOWN ARE FOR REFERENCE ONLY. CONSULT THE WHIRLPOOL APPROVED MANUFACTURERS LIST FOR THE WHIRLPOOL PART NUMBERS IN QUESTION.

2. THIS SCHEMATIC MAY REPRESENT THE SUPERSET OF COMPONENTS FOR A PARTICULAR CIRCUIT BOARD. CONSULT THE APPROPRIATE HARDWARE CONFIGURATION DRAWING TO CONFIRM COMPONENT TYPES, VALUES, AND POPULATION STATUS.

3. COMPONENT(S) REFERENCED HEREIN SHALL COMPLY WITH WHIRLPOOL'S CURRENT SPECIFICATIONS, INCLUDING ITS RESTRICTED MATERIAL LIST SPECIFICATION GES0084. SEE FINAL COMPONENT DRAWING FOR SPECIFICATION COLUMN AND ANNEX DESIGNATION.

MECHANICAL PART LIST

ME1

W11127260

PCB-RUBY COMPACT DISPLAY HMI

ME2

W11168096

DISPLAY LCD WHT 12V 30MA 70C PTH

DRAWING NUMBER:W11319331

DWG REV:A

REVISIONS

REV	CHANGE DESCRIPTION	BY	DATE	C.N.
A	INITIAL RELEASE OF PN      W11319330	LEEP1	10-JUL-2019	2176560
B			12-DEC-2019	2116794

THIS DRAWING IS THE PROPERTY OF WHIRLPOOL CORP. AND IS DISCLOSED IN CONFIDENCE TO THE EXTENT ITS SUBJECT MATTER IS ORIGINAL WITH WHIRLPOOL. ANY VENDOR RECEIVING THIS DRAWING FROM WHIRLPOOL SHALL HOLD AND USE THIS DRAWING FOR THE SOLE BENEFIT OF WHIRLPOOL AND SHALL NOT DISCLOSE IT TO, OR USE OR REPRODUCE IT FOR, ANY THIRD PARTY, OR PERFORM ANY ACT ADVERSE TO THE INTEREST OF WHIRLPOOL WITH RESPECT TO THIS DRAWING, WITHOUT THE EXPRESS WRITTEN PERMISSION OF WHIRLPOOL.

DRAWN BY:LEEP1

DATE:10-JUN-2017

DRAWING NAME:SCHEMATIC

ECAD SOURCE NUMBERW11319330

SIZEA3

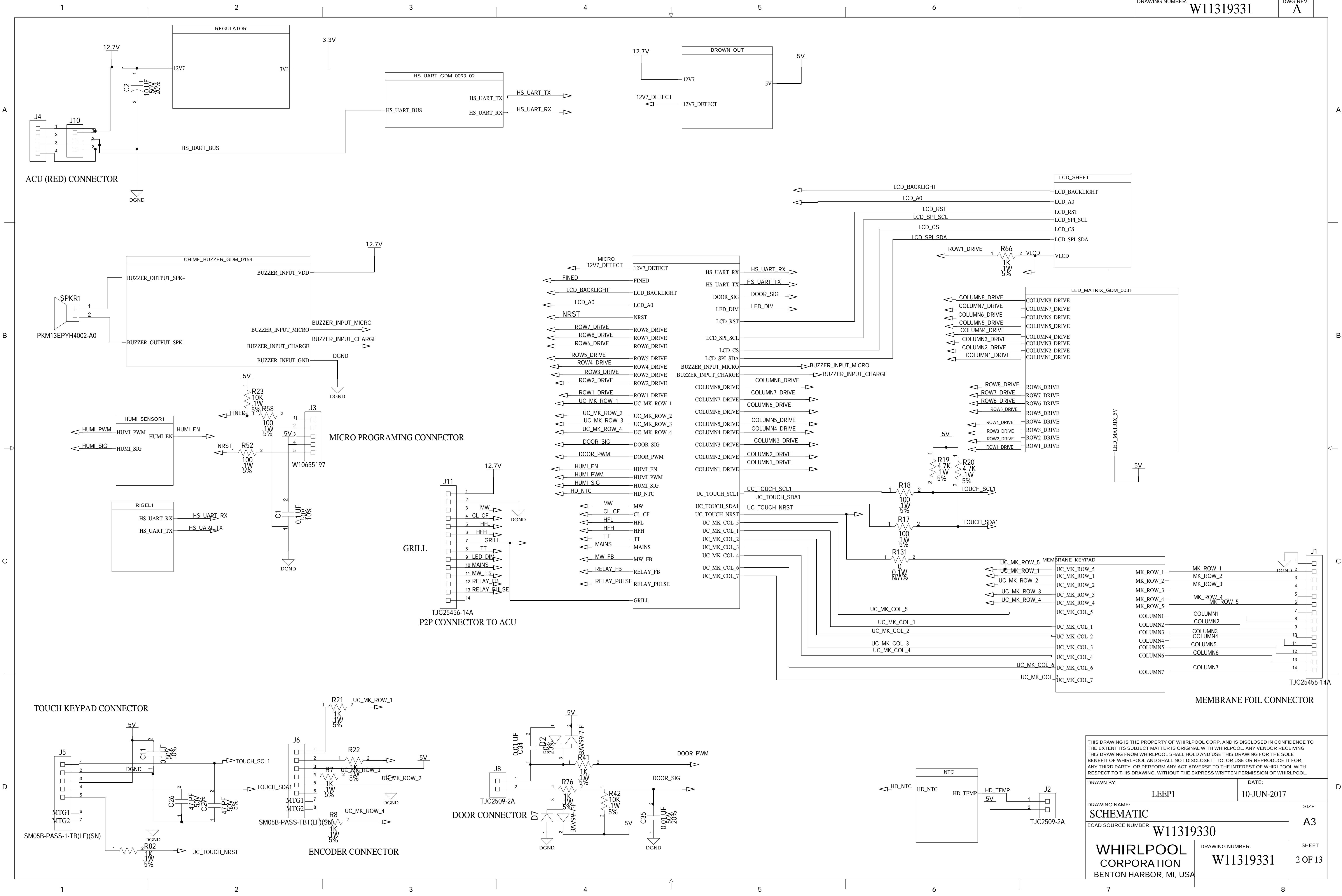
WHIRLPOOL CORPORATION  
BENTON HARBOR, MI, USA

DRAWING NUMBER:W11319331

SHEET1 OF 13

PART NUMBER:W11319331

PART REV:A



THIS DRAWING IS THE PROPERTY OF WHIRLPOOL CORP. AND IS DISCLOSED IN CONFIDENCE TO THE EXTENT ITS SUBJECT MATTER IS ORIGINAL WITH WHIRLPOOL. ANY VENDOR RECEIVING THIS DRAWING FROM WHIRLPOOL SHALL HOLD AND USE THIS DRAWING FOR THE SOLE BENEFIT OF WHIRLPOOL AND SHALL NOT DISCLOSE IT TO, OR USE OR REPRODUCE IT FOR, ANY THIRD PARTY, OR PERFORM ANY ACT ADVERSE TO THE INTEREST OF WHIRLPOOL WITH RESPECT TO THIS DRAWING, WITHOUT THE EXPRESS WRITTEN PERMISSION OF WHIRLPOOL.

DRAWN BY: LEEP1

DATE: 10-JUN-2017

DRAWING NAME: SCHEMATIC

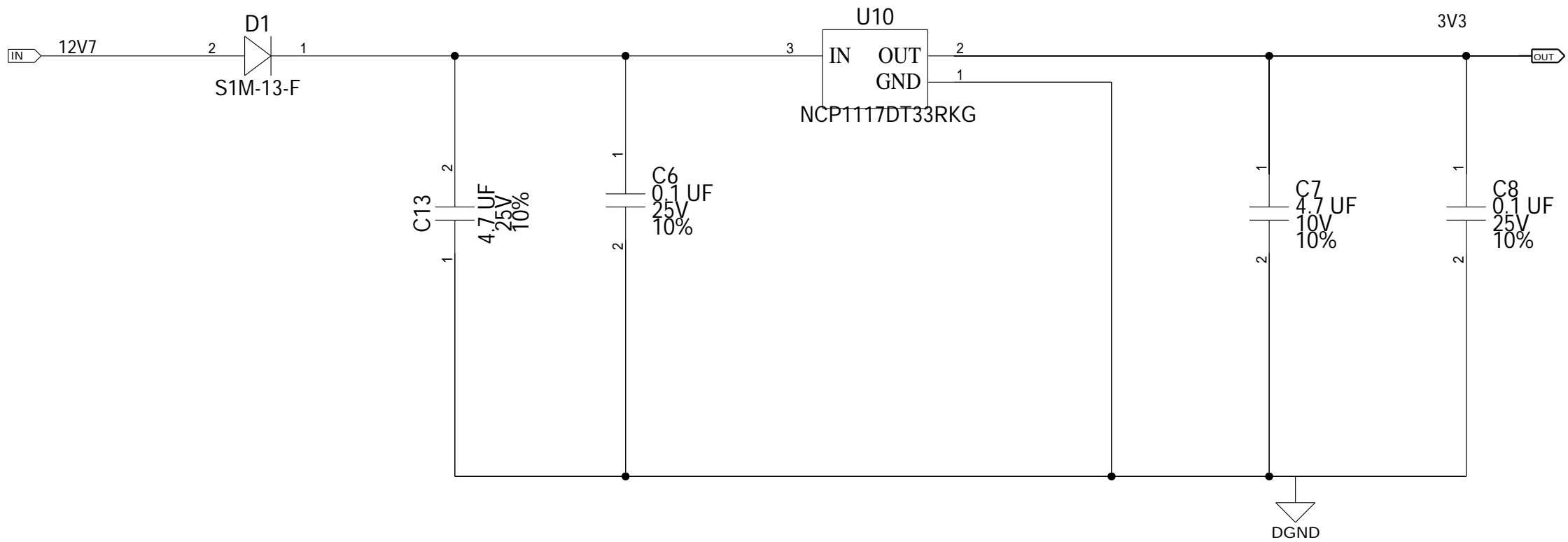
ECAD SOURCE NUMBER: W11319330

SIZE: A3

WHIRLPOOL CORPORATION  
BENTON HARBOR, MI, USA

DRAWING NUMBER: W11319331

SHEET: 2 OF 13



THIS DRAWING IS THE PROPERTY OF WHIRLPOOL CORP. AND IS DISCLOSED IN CONFIDENCE TO THE EXTENT ITS SUBJECT MATTER IS ORIGINAL WITH WHIRLPOOL. ANY VENDOR RECEIVING THIS DRAWING FROM WHIRLPOOL SHALL HOLD AND USE THIS DRAWING FOR THE SOLE BENEFIT OF WHIRLPOOL AND SHALL NOT DISCLOSE IT TO, OR USE OR REPRODUCE IT FOR, ANY THIRD PARTY, OR PERFORM ANY ACT ADVERSE TO THE INTEREST OF WHIRLPOOL WITH RESPECT TO THIS DRAWING, WITHOUT THE EXPRESS WRITTEN PERMISSION OF WHIRLPOOL.

DRAWN BY:  LEEP1		DATE:  10-JUN-2017
DRAWING NAME: SCHEMATIC		SIZE:  A3
ECAD SOURCE NUMBER W11319330		
WHIRLPOOL CORPORATION BENTON HARBOR, MI, USA		DRAWING NUMBER:  W11319331  SHEET 3 OF 13

A

B

C

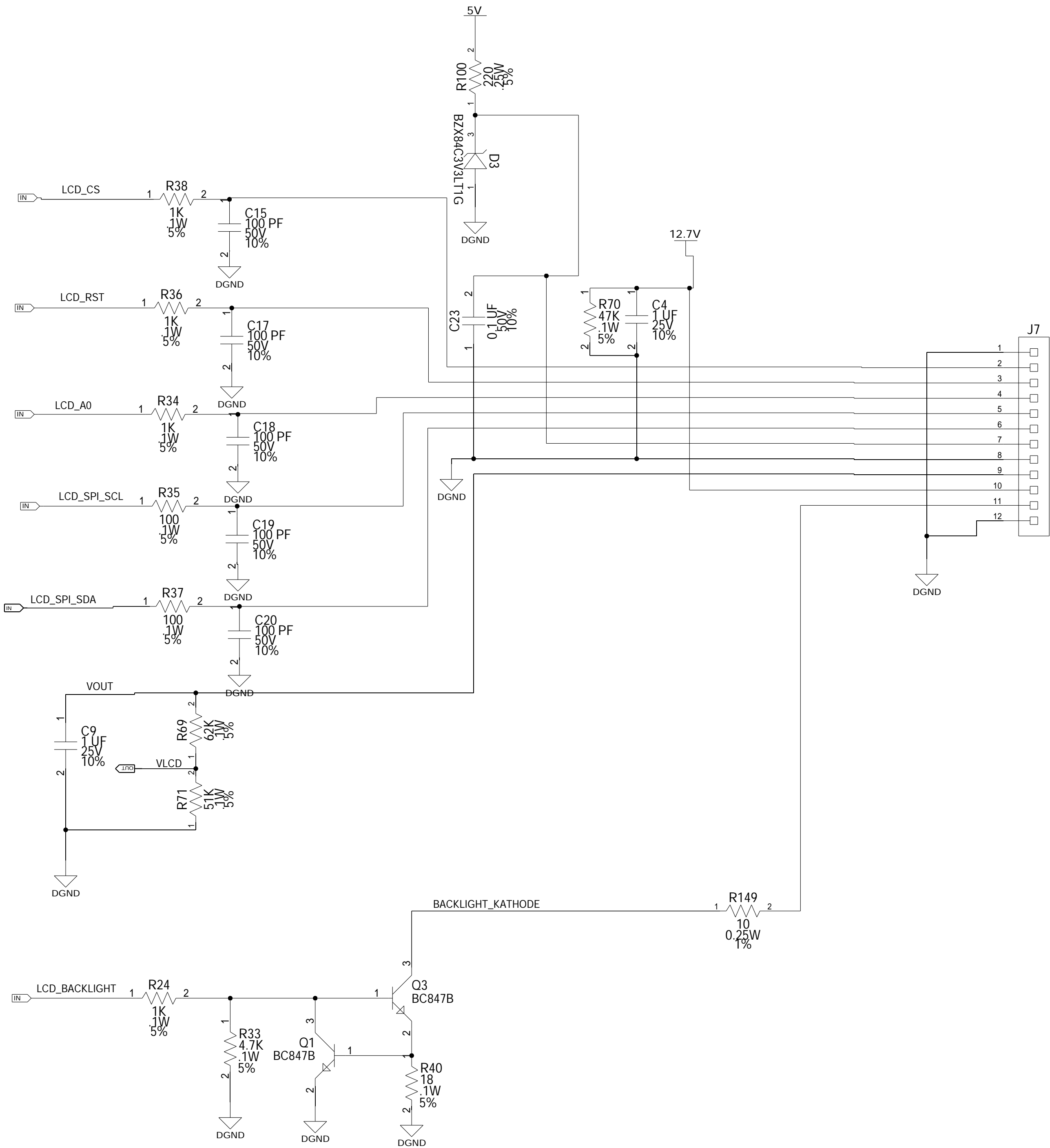
D

A

B

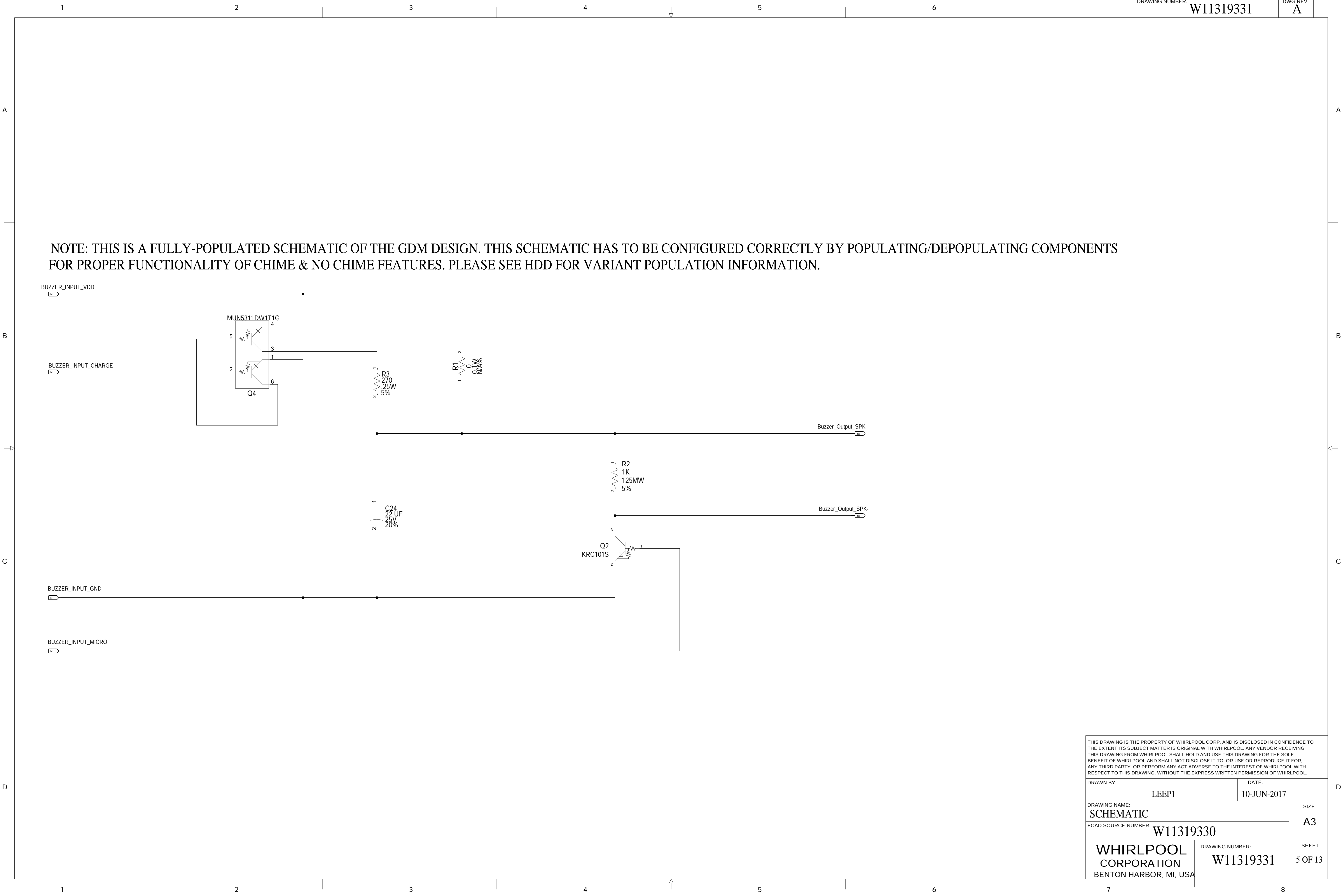
C

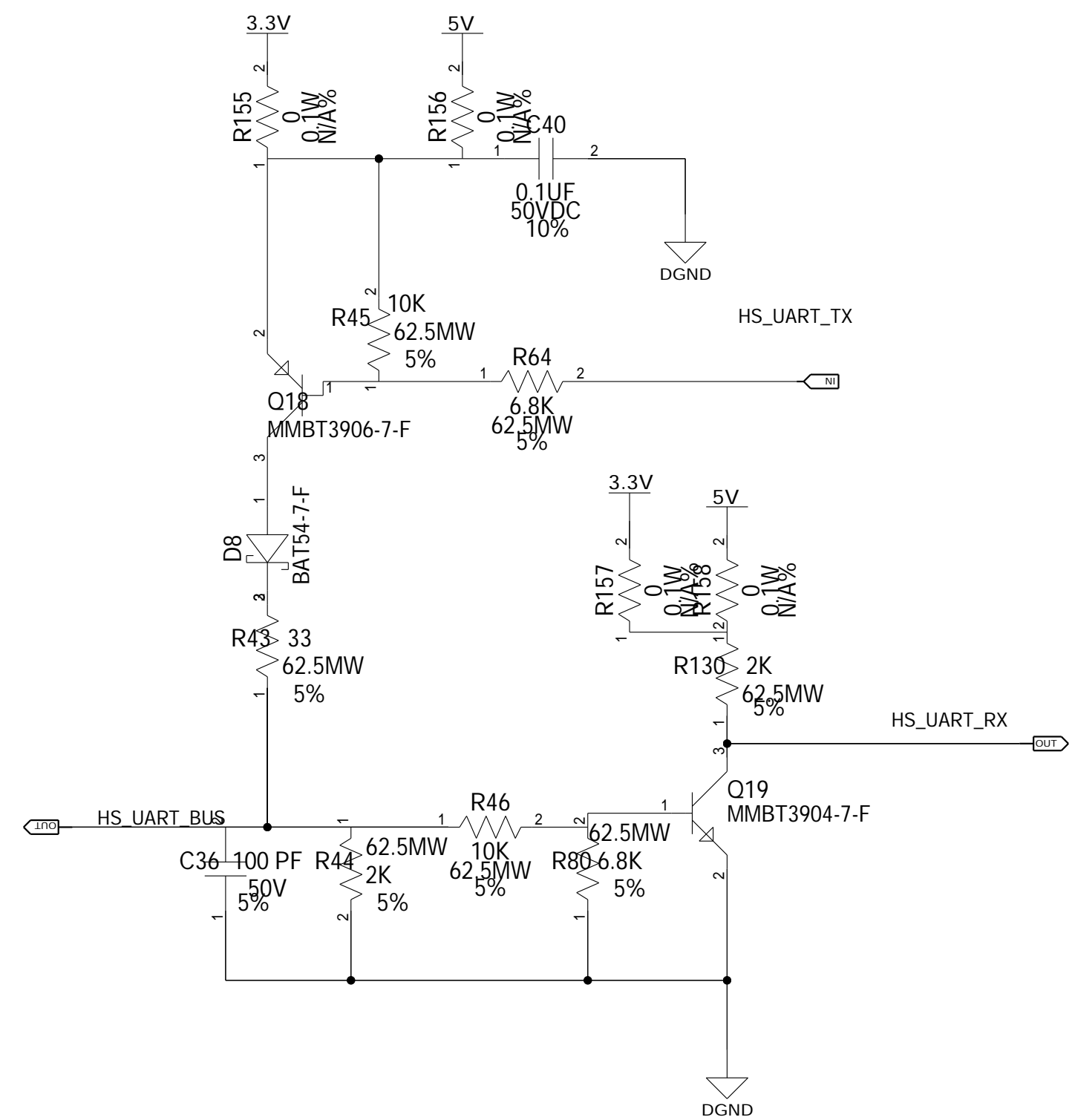
D



THIS DRAWING IS THE PROPERTY OF WHIRLPOOL CORP. AND IS DISCLOSED IN CONFIDENCE TO THE EXTENT ITS SUBJECT MATTER IS ORIGINAL WITH WHIRLPOOL. ANY VENDOR RECEIVING THIS DRAWING FROM WHIRLPOOL SHALL HOLD AND USE THIS DRAWING FOR THE SOLE BENEFIT OF WHIRLPOOL AND SHALL NOT DISCLOSE IT TO, OR USE OR REPRODUCE IT FOR, ANY THIRD PARTY, OR PERFORM ANY ACT ADVERSE TO THE INTEREST OF WHIRLPOOL WITH RESPECT TO THIS DRAWING, WITHOUT THE EXPRESS WRITTEN PERMISSION OF WHIRLPOOL.

DRAWN BY:  LEEP1		DATE:  10-JUN-2017	
DRAWING NAME: SCHEMATIC			SIZE:  A3
ECAD SOURCE NUMBER W11319330			
WHIRLPOOL CORPORATION BENTON HARBOR, MI, USA		DRAWING NUMBER:  W11319331	SHEET  4 OF 13





THIS DRAWING IS THE PROPERTY OF WHIRLPOOL CORP. AND IS DISCLOSED IN CONFIDENCE TO THE EXTENT ITS SUBJECT MATTER IS ORIGINAL WITH WHIRLPOOL. ANY VENDOR RECEIVING THIS DRAWING FROM WHIRLPOOL SHALL HOLD AND USE THIS DRAWING FOR THE SOLE BENEFIT OF WHIRLPOOL AND SHALL NOT DISCLOSE IT TO, OR USE OR REPRODUCE IT FOR, ANY THIRD PARTY, OR PERFORM ANY ACT ADVERSE TO THE INTEREST OF WHIRLPOOL WITH RESPECT TO THIS DRAWING, WITHOUT THE EXPRESS WRITTEN PERMISSION OF WHIRLPOOL.

DRAWN BY:

LEEP1

DATE: \_\_\_\_\_

10-JUN-2017

DRAWING NAME:

DRAWING NAME:  
**SCHEMATIC**

ECAD SOURCE NUMBER

W11319330

SIZE

A3

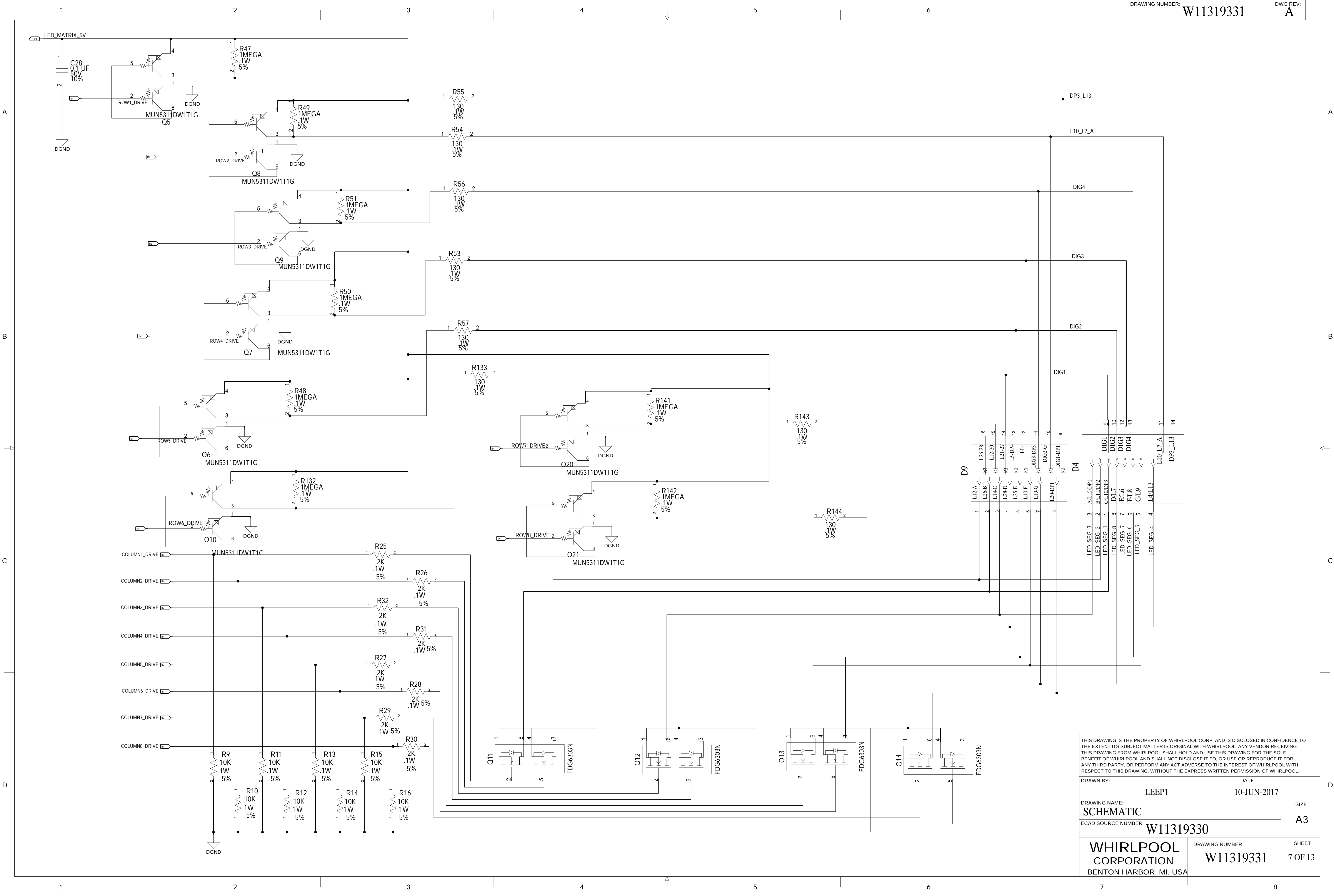
**WHIRLPOOL**  
CORPORATION  
BENTON HARBOR, MI, USA

DRAWING NUMBER:

W11319331

SHEET

6 OF 13



THIS DRAWING IS THE PROPERTY OF WHIRLPOOL CORP. AND IS DISCLOSED IN CONFIDENCE TO THE EXTENT ITS SUBJECT MATTER IS ORIGINAL WITH WHIRLPOOL. ANY VENDOR RECEIVING THIS DRAWING FROM WHIRLPOOL SHALL HOLD AND USE THIS DRAWING FOR THE SOLE BENEFIT OF WHIRLPOOL AND SHALL NOT DISCLOSE IT TO, OR USE OR REPRODUCE IT FOR, ANY THIRD PARTY, OR PERFORM ANY ACT ADVERSE TO THE INTEREST OF WHIRLPOOL WITH RESPECT TO THIS DRAWING, WITHOUT THE EXPRESS WRITTEN PERMISSION OF WHIRLPOOL.

DRAWN BY: LEEP1

DATE: 10-JUN-2017

DRAWING NAME: SCHEMATIC


ECAD SOURCE NUMBER: W11319330

WHIRLPOOL CORPORATION  
BENTON HARBOR, MI, USA

DRAWING NUMBER: W11319331

SIZE: A3

SHEET: 7 OF 13



THIS DRAWING IS THE PROPERTY OF WHIRLPOOL CORP. AND IS DISCLOSED IN CONFIDENCE TO THE EXTENT ITS SUBJECT MATTER IS ORIGINAL WITH WHIRLPOOL. ANY VENDOR RECEIVING THIS DRAWING FROM WHIRLPOOL SHALL HOLD AND USE THIS DRAWING FOR THE SOLE BENEFIT OF WHIRLPOOL AND SHALL NOT DISCLOSE IT TO, OR USE OR REPRODUCE IT FOR, ANY THIRD PARTY, OR PERFORM ANY ACT ADVERSE TO THE INTEREST OF WHIRLPOOL WITH RESPECT TO THIS DRAWING, WITHOUT THE EXPRESS WRITTEN PERMISSION OF WHIRLPOOL.

DRAWN BY:	LEEP1	DATE:	10-JUN-2017
DRAWING NAME:	SCHEMATIC	SIZE	A3
ECAD SOURCE NUMBER	W11319330		
WHIRLPOOL CORPORATION BENTON HARBOR, MI, USA	DRAWING NUMBER: W11319331	SHEET 8 OF 13	



1

2

3

4

5

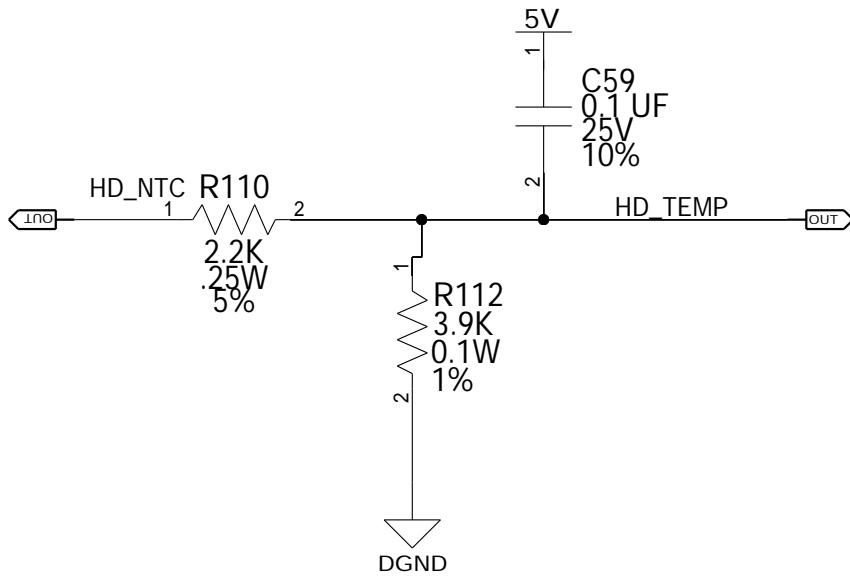
6

DRAWING NUMBER:

W11319331

DWG REV:

A



THIS DRAWING IS THE PROPERTY OF WHIRLPOOL CORP. AND IS DISCLOSED IN CONFIDENCE TO THE EXTENT ITS SUBJECT MATTER IS ORIGINAL WITH WHIRLPOOL. ANY VENDOR RECEIVING THIS DRAWING FROM WHIRLPOOL SHALL HOLD AND USE THIS DRAWING FOR THE SOLE BENEFIT OF WHIRLPOOL AND SHALL NOT DISCLOSE IT TO, OR USE OR REPRODUCE IT FOR, ANY THIRD PARTY, OR PERFORM ANY ACT ADVERSE TO THE INTEREST OF WHIRLPOOL WITH RESPECT TO THIS DRAWING, WITHOUT THE EXPRESS WRITTEN PERMISSION OF WHIRLPOOL.

DRAWN BY:

LEEP1

DATE:

10-JUN-2017

DRAWING NAME:

SCHEMATIC

SIZE

A3

ECAD SOURCE NUMBER

W11319330

WHIRLPOOL  
CORPORATION  
BENTON HARBOR, MI, USA

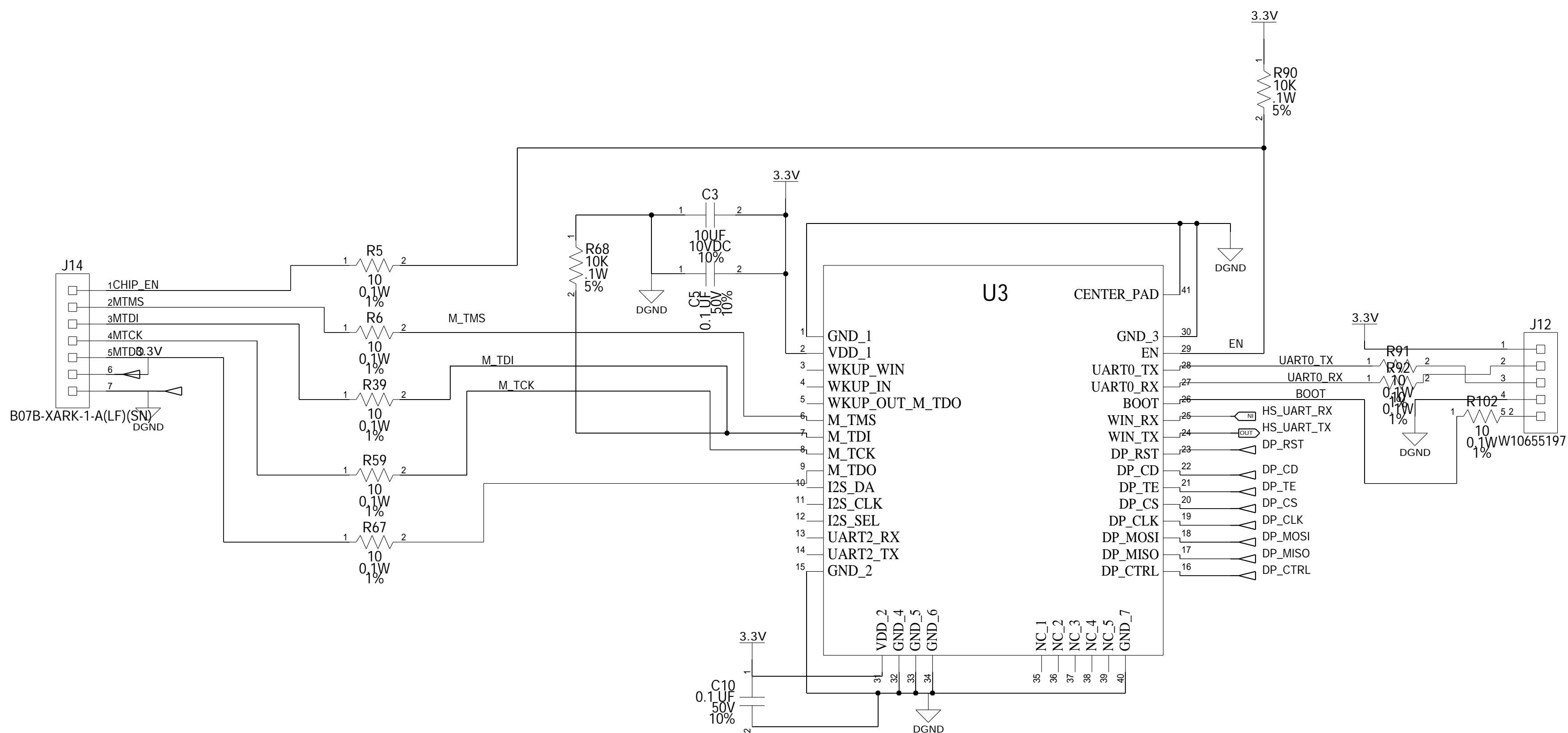
DRAWING NUMBER:

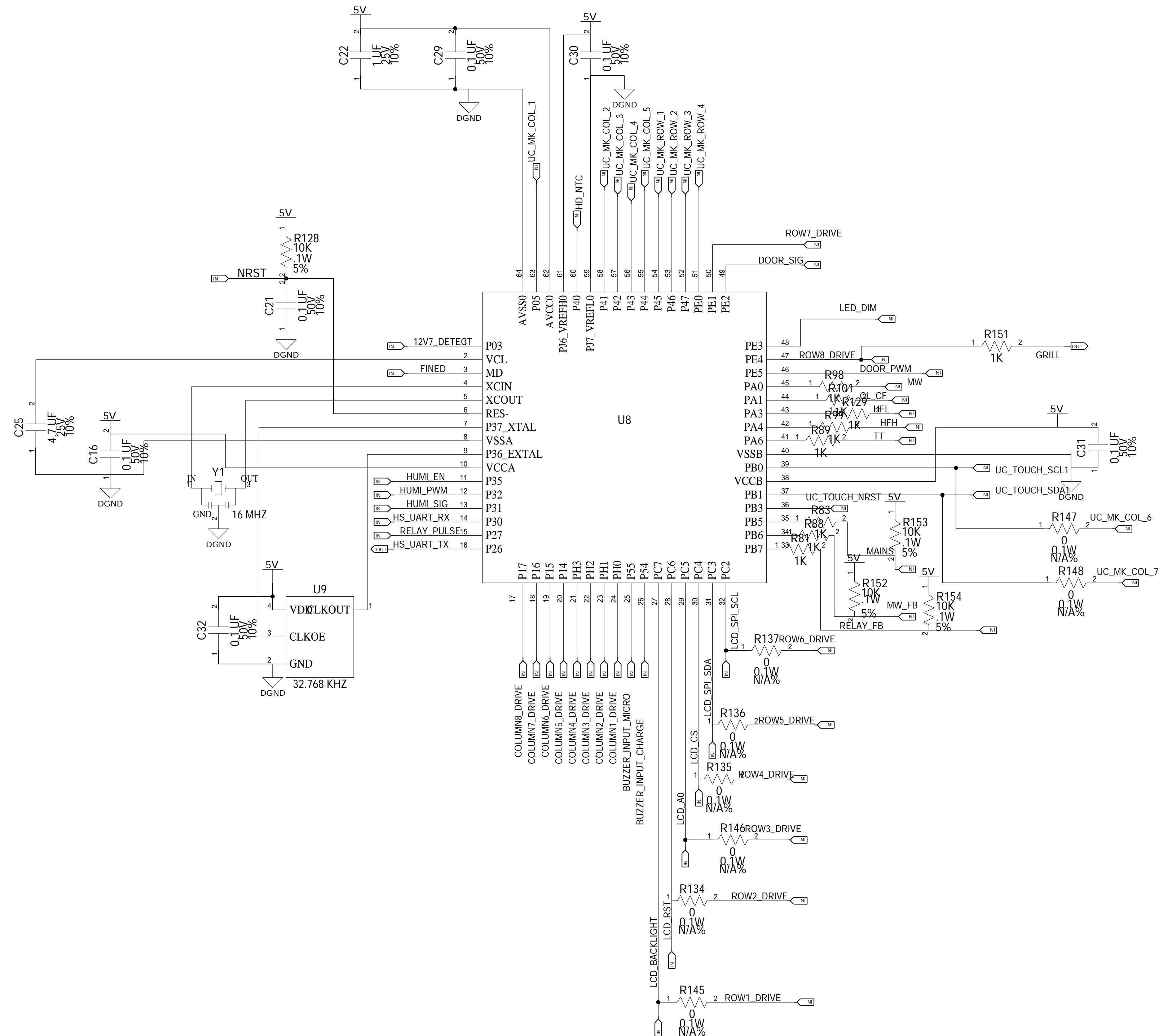
W11319331

SHEET

9 OF 13

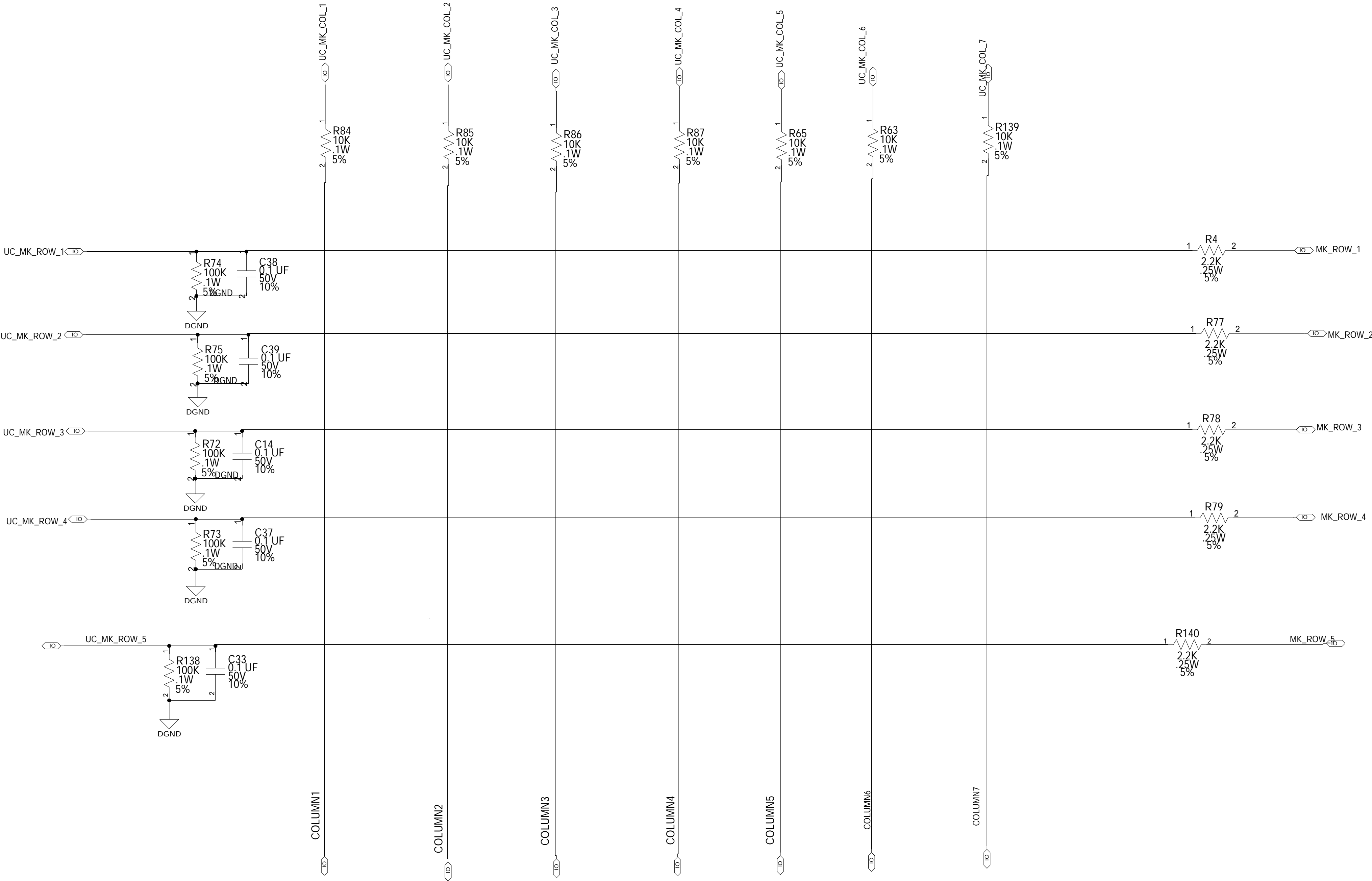






THIS DRAWING IS THE PROPERTY OF WHIRLPOOL CORP. AND IS DISCLOSED IN CONFIDENCE TO THE EXTENT ITS SUBJECT MATTER IS ORIGINAL WITH WHIRLPOOL. ANY VENDOR RECEIVING THIS DRAWING FROM WHIRLPOOL SHALL HOLD AND USE THIS DRAWING FOR THE SOLE BENEFIT OF WHIRLPOOL AND SHALL NOT DISCLOSE IT TO, OR USE OR REPRODUCE IT FOR, ANY THIRD PARTY, OR PERFORM ANY ACT ADVERSE TO THE INTEREST OF WHIRLPOOL WITH RESPECT TO THIS DRAWING, WITHOUT THE EXPRESS WRITTEN PERMISSION OF WHIRLPOOL.

DRAWN BY:  LEEP1		DATE:  10-JUN-2017	
DRAWING NAME: SCHEMATIC			SHEET
ECAD SOURCE NUMBER W11319330			A3
WHIRLPOOL CORPORATION BENTON HARBOR, MI, USA		DRAWING NUMBER: W11319331	SHEET 12 OF 13



THIS DRAWING IS THE PROPERTY OF WHIRLPOOL CORP. AND IS DISCLOSED IN CONFIDENCE TO THE EXTENT ITS SUBJECT MATTER IS ORIGINAL WITH WHIRLPOOL. ANY VENDOR RECEIVING THIS DRAWING FROM WHIRLPOOL SHALL HOLD AND USE THIS DRAWING FOR THE SOLE BENEFIT OF WHIRLPOOL AND SHALL NOT DISCLOSE IT TO, OR USE OR REPRODUCE IT FOR, ANY THIRD PARTY, OR PERFORM ANY ACT ADVERSE TO THE INTEREST OF WHIRLPOOL WITH RESPECT TO THIS DRAWING, WITHOUT THE EXPRESS WRITTEN PERMISSION OF WHIRLPOOL.

DRAWN BY:  LEEPI		DATE:  10-JUN-2017
DRAWING NAME: SCHEMATIC		SIZE:  A3
ECAD SOURCE NUMBER W11319330		
WHIRLPOOL CORPORATION BENTON HARBOR, MI, USA		DRAWING NUMBER:  W11319331  13 OF