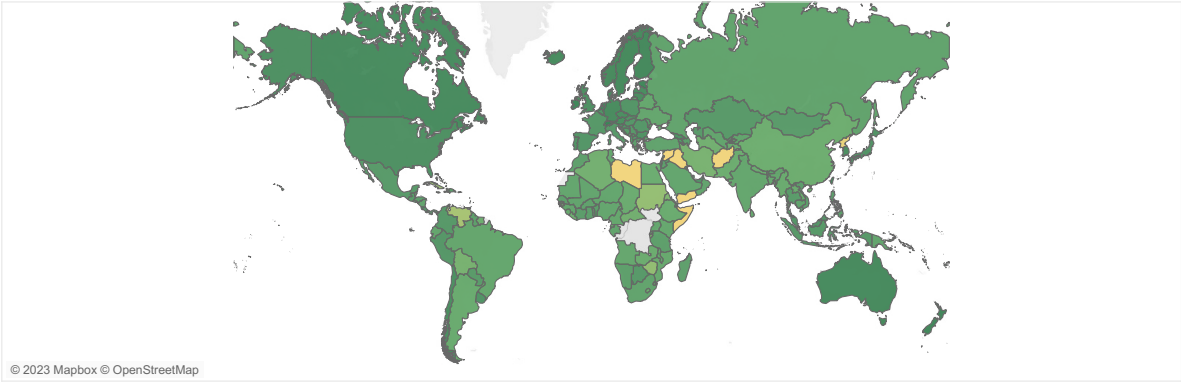


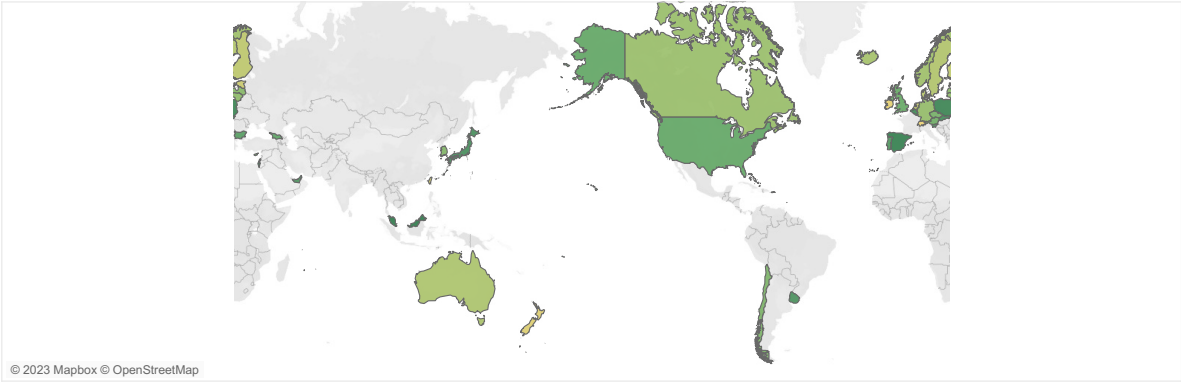
Story 1

This map represents countries with the In..	This map represent the top 40 Ranking Count..	This map represent the countries with botto..	This maps represents the correlation betwe..	This map represent the index score based on ..	This map represent the index score based on ..	This map represent the index score based on ..	This map represent the inflation rate in differ..	T. .
---	---	---	--	--	--	--	---	---------



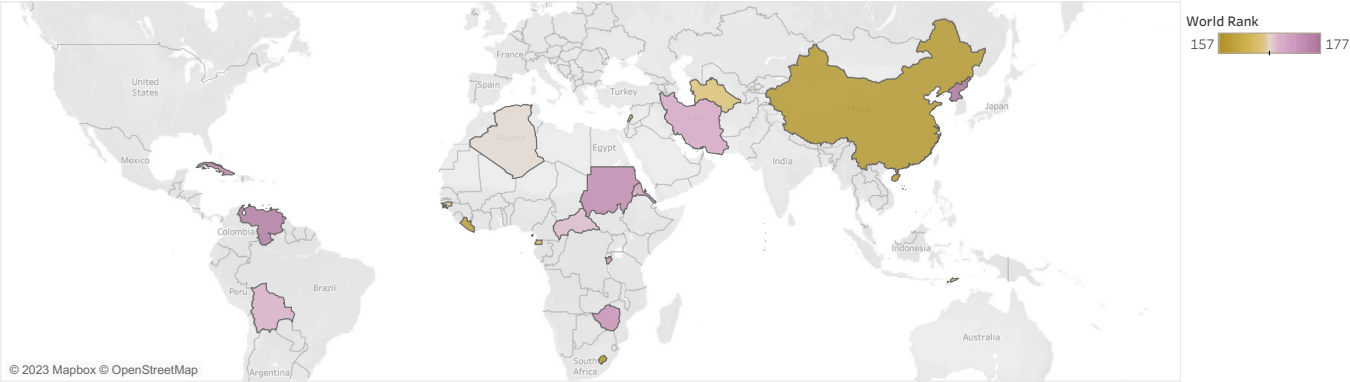
Story 1

This map represents countries with the In..	This map represent the top 40 Ranking Count..	This map represent the countries with botto..	This maps represents the correlation betwe..	This map represent the index score based on ..	This map represent the index score based on ..	This map represent the index score based on ..	This map represent the inflation rate in differ..	T. .
---	--	---	--	--	--	--	---	---------



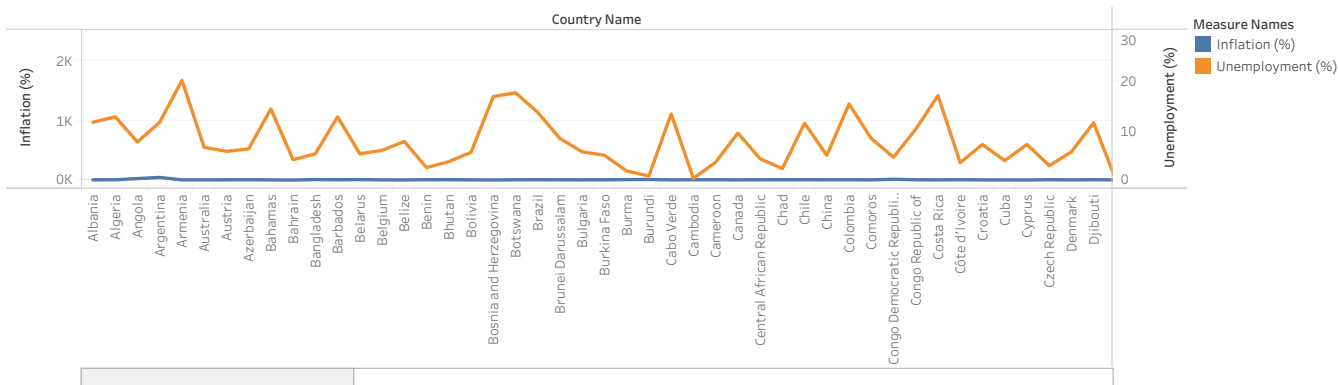
Story 1

This map represents countries with the In...	This map represent the top 40 Ranking Count...	This map represent the countries with botto..	This maps represents the correlation betwe...	This map represent the index score based on ..	This map represent the index score based on ..	This map represent the index score based on ..	This map represent the inflation rate in differ..	T. .
--	--	--	---	--	--	--	---	---------



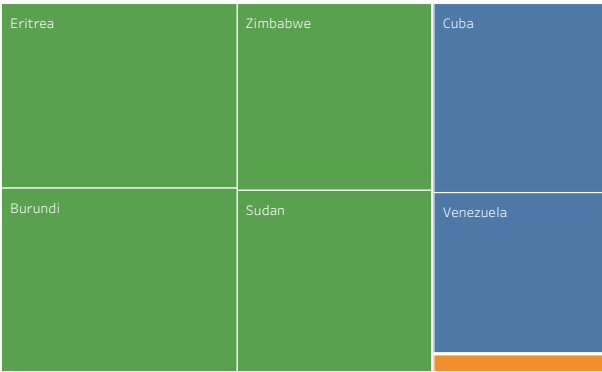
Story 1

This map represents countries with the In..	This map represent the top 40 Ranking Count..	This map represent the countries with botto..	This maps represents the correlation betwe..	This map represent the index score based on ..	This map represent the index score based on ..	This map represent the index score based on ..	This map represent the inflation rate in differ..	T. .
---	---	---	--	--	--	--	---	---------



Story 1

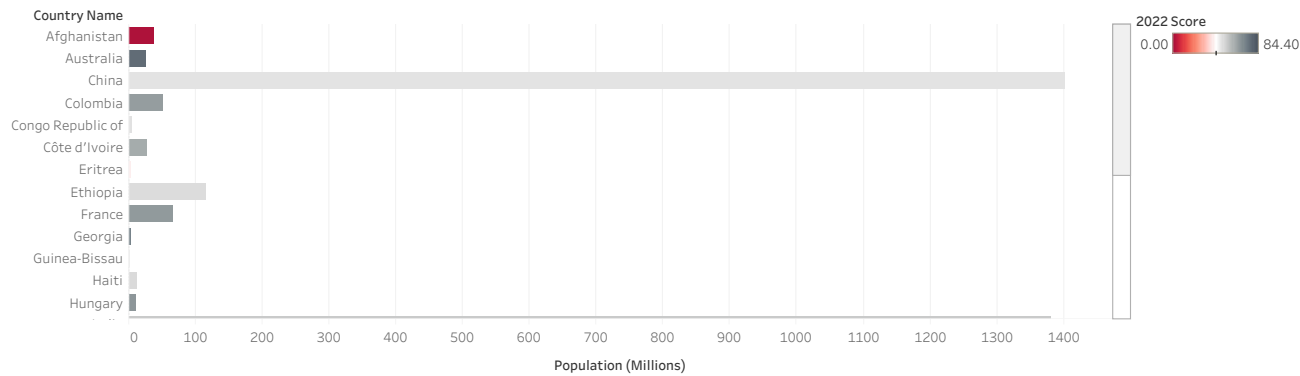
This map represent..	This map represent the top 40 Ranking Count..	This map represent the countries with botto..	This maps represents the correlation betwe..	This map represent the index score based on ..	This map represent the index score based on ..	This map represent the index score based on ..	This map represent the inflation rate in differ..	This map represent the..
----------------------	---	---	--	---	--	--	---	--------------------------



- Region
- Americas
 - Asia-Pacific
 - Europe
 - Middle East and North Africa
 - Sub-Saharan Africa

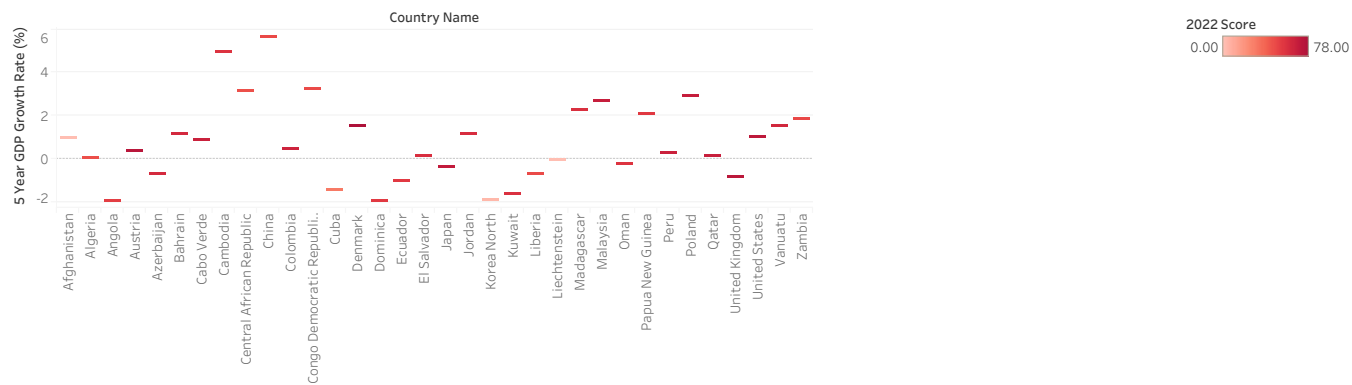
Story 1

- This map represent ..
- This map represent the countries with botto..
- This maps represents the correlation betwe..
- This map represent the index score based on ..
- This map represent the index score based on ..**
- This map represent the index score based on ..
- This map represent the inflation rate in differ..
- This map represent the correlation between ..
- This map represents th..



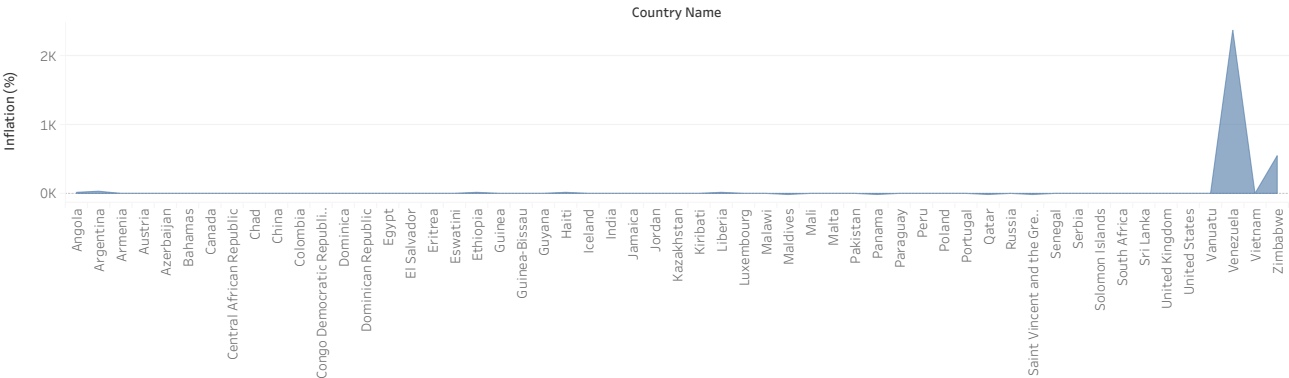
Story 1

- This map represent ..
- This maps represents the correlation betwe..
- This map represent the index score based on ..
- This map represent the index score based on ..
- This map represent the index score based on ..**
- This map represent the inflation rate in differ..
- This map represent the correlation between ..
- This map represents the top 40 countries b..
- This map represents th..



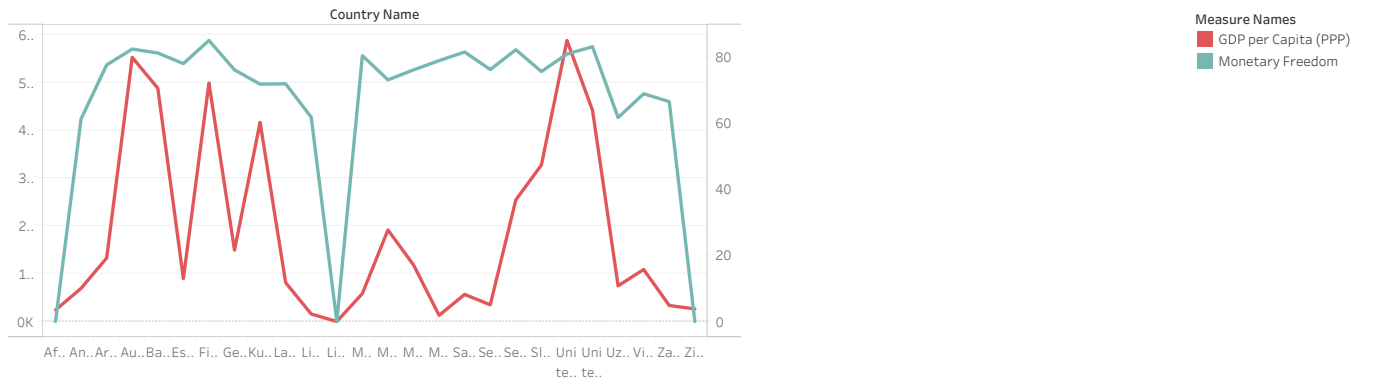
Story 1

This maps represent..	This map represent the index score based on ..	This map represent the index score based on ..	This map represent the index score based on ..	This map represent the inflation rate in differ..	This map represent the correlation between ..	This map represents the top 40 countries b..	This map represents the index score based..	This map represent the..
-----------------------	--	--	--	--	---	--	---	--------------------------



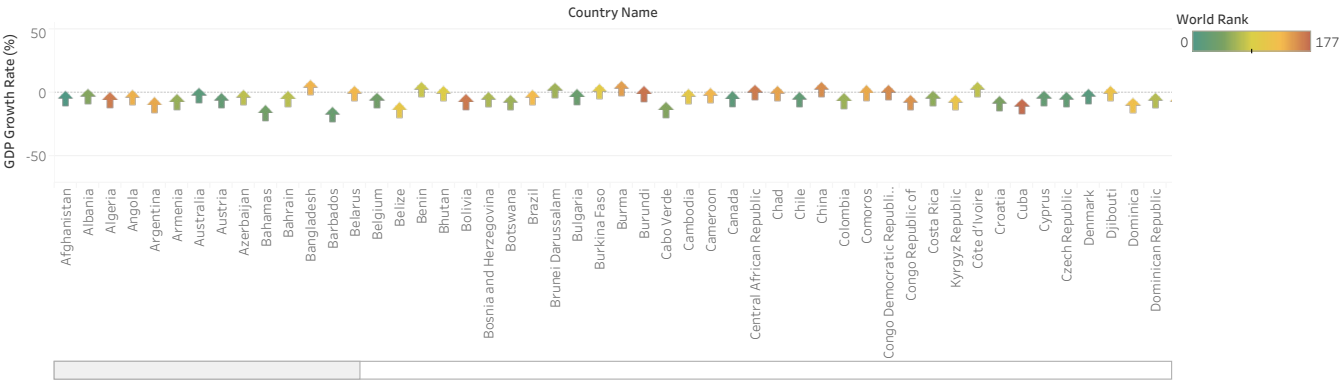
Story 1

T.	This map represent the index score based on ..	This map represent the index score based on ..	This map represent the index score based on ..	This map represent the inflation rate in differ..	This map represent the correlation between ..	This map represents the top 40 countries b..	This map represents the index score based..	This map represent the bottom 40 countries ..
----	--	--	--	---	--	--	---	---



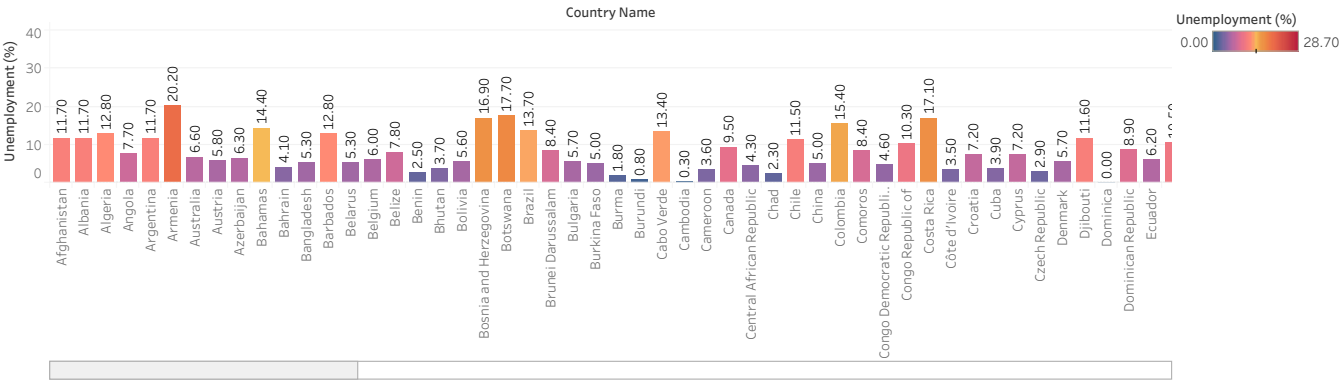
Story 1

- This map represent the index score based on ..
- This map represent the index score based on ..
- This map represent the index score based on ..
- This map represent the inflation rate in differ..
- This map represent the correlation between ..
- This map represents the top 40 countries b..**
- This map represents the index score based..
- This map represent the bottom 40 countries ..



Story 1

- This map represent the index score based on ..
- This map represent the index score based on ..
- This map represent the index score based on ..
- This map represent the inflation rate in differ..
- This map represent the correlation between ..
- This map represents the top 40 countries b..
- This map represents the index score based..**
- This map represent the bottom 40 countries ..



Story 1

T.	This map represent the index score based on ..	This map represent the index score based on ..	This map represent the index score based on ..	This map represent the inflation rate in differ..	This map represent the correlation between ..	This map represents the top 40 countries b..	This map represents the index score based..	This map represent the bottom 40 countries ..
----	--	--	--	---	---	--	---	---

