

# BANK LOAN REPORT | SUMMARY



Summary

Overview

Details

STATES

All

GRADES

All

PURPOSE

All

Total Loan Applications

38.6K

MTD  
4K

MoM  
6.9%

Total Funded Amount

\$435.8M

MTD  
\$54M

MoM  
13.0%

Total Amount Received

\$473M

MTD  
\$58M

MoM  
15.8%

Avg Interest Rate

12%

MTD  
12.36%

MoM  
3.47%

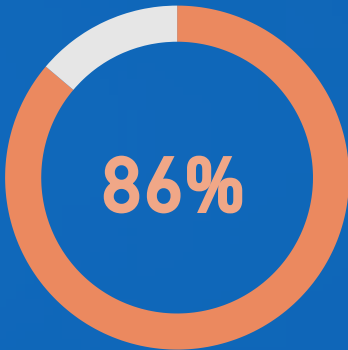
Avg DTI

13.3%

MTD  
13%

MoM  
2.7%

GOOD LOAN ISSUED



Good Loan Applications

33K

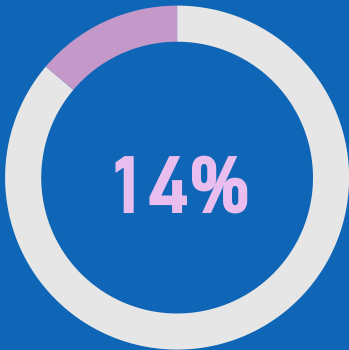
Good Loan Funded Amount

\$370.2M

Good Loan Received Amount

\$435.8M

BAD LOAN ISSUED



Bad Loan Applications

5K

Bad Loan Funded Amount

\$66M

Bad Loan Received Amount

\$37M

LOAN STATUS

Loan Status	Total Loan Applications	Total Funded Amount	Total Amount Received	MTD Funded Amount	MTD Total Amount Received	Avg DTI	Avg Interest Rate
Fully Paid	32145	\$35,13,58,350	\$41,15,86,256	\$4,13,02,025	\$4,78,15,851	13.17%	11.64%
Charged Off	5333	\$6,55,32,225	\$3,72,84,763	\$87,32,775	\$53,24,211	14.00%	13.88%
Current	1098	\$1,88,66,500	\$2,41,99,914	\$39,46,625	\$49,34,318	14.72%	15.10%
Grand Total	38576	\$43,57,57,075	\$47,30,70,933	\$5,39,81,425	\$5,80,74,380	13.33%	12.05%

# BANK LOAN REPORT | OVERVIEW



Summary

Overview

Details

SELECT MEASURE

Total Loan ...

STATES

All

GRADES

All

GOOD v/s BAD  
LOAN

All

Total Loan Applications

38.6K

MTD

4K

MoM

6.9%

Total Funded Amount

\$435.8M

MTD

\$54M

MoM

13.0%

Total Amount Received

\$473M

MTD

\$58M

MoM

15.8%

Avg Interest Rate

12%

MTD

12.36%

MoM

3.47%

Avg DTI

13.3%

MTD

13%

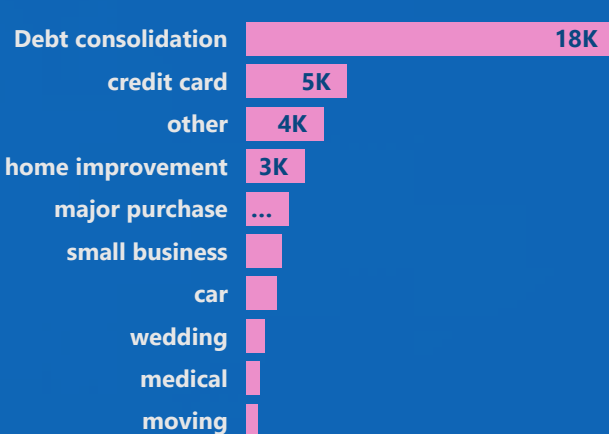
MoM

2.7%

Total Loan Applications by Month

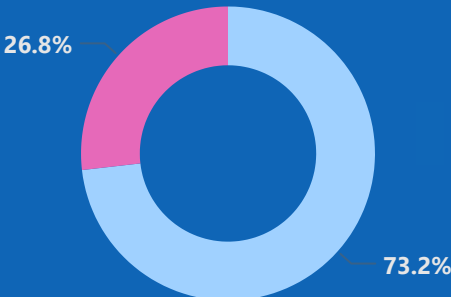


Total Loan Applications by Purpose




Total Loan Applications by Term

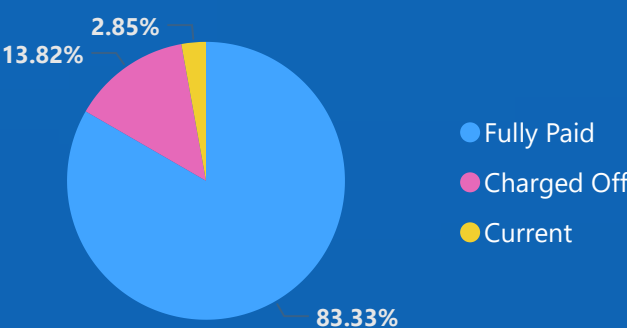
Term 36 months 60 months



Total Loan Applications by Employee Length



Total Loan Applications by Loan Status



Total Loan Applications by Home Ownership



# BANK LOAN REPORT | DETAILS



Summary

Overview

Details

## STATES

All

## GRADES

All

## GOOD v/s BAD LOAN

All

Total Loan Applications		Total Funded Amount		Total Amount Received		Avg Interest Rate		Avg DTI		
38.6K		\$435.8M		\$473M		12%		13.3%		
MTD	MoM	MTD	MoM	MTD	MoM	MTD	MoM	MTD	MoM	
4K	6.9%	\$54M	13.0%	\$58M	15.8%	12.36%	3.47%	13%	2.7%	
Id		Purpose	Home Ownership	Grade	Sub Grade	Issue Date	Funded Amount	Interest Rate	Installment	Amount Received
▲										
54734	Debt consolidation	RENT	B	B4	09 August 2021		\$25,000	0.12	829.10	\$29,330
55742	credit card	RENT	B	B5	08 May 2021		\$7,000	0.11	228.22	\$8,216
57245	Debt consolidation	OWN	C	C2	10 March 2021		\$1,200	0.13	40.50	\$1,458
57416	Debt consolidation	RENT	C	C3	09 November 2021		\$10,800	0.14	366.86	\$13,208
58915	Debt consolidation	RENT	B	B3	08 April 2021		\$7,500	0.10	162.34	\$5,844
59006	credit card	MORTGAGE	C	C5	09 September 2021		\$3,000	0.14	102.92	\$3,705
61390	credit card	MORTGAGE	A	A5	10 February 2021		\$4,000	0.08	125.13	\$4,452
61419	Debt consolidation	RENT	D	D2	10 February 2021		\$5,600	0.15	194.02	\$6,475
62102	Debt consolidation	RENT	B	B1	10 April 2021		\$3,200	0.10	103.08	\$3,414
65426	car	MORTGAGE	B	B1	09 August 2021		\$4,000	0.11	131.22	\$2,755
65640	home improvement	MORTGAGE	C	C2	08 May 2021		\$5,000	0.11	87.19	\$3,154
66431	Debt consolidation	RENT	B	B5	09 February 2021		\$2,525	0.12	84.12	\$3,028
66749	Debt consolidation	MORTGAGE	C	C4	08 December 2021		\$10,625	0.13	360.43	\$12,975
66943	Debt consolidation	RENT	B	B4	10 August 2021		\$2,800	0.11	61.57	\$3,144
66964	Debt consolidation	MORTGAGE	D	D3	08 June 2021		\$7,500	0.13	253.58	\$9,129
67503	Debt consolidation	MORTGAGE	A	A4	09 October 2021		\$10,000	0.09	316.11	\$11,280
68163	small business	MORTGAGE	A	A3	10 February 2021		\$3,000	0.07	92.82	\$3,342
68384	Debt consolidation	RENT	A	A5	08 March 2021		\$6,625	0.08	288.54	\$7,542