



PIZZA SALES REPORT

Jan15-Dec15

Pizza Category

All

01-01-2015

31-12-2015



Home



Best/worst sellers

BUSIEST DAYS AND TIMES

DAYS

Orders are **highest** on weekends,
Friday/Saturday evenings.

MONTHLY

There are **maximum** orders from
the month of **July & January**.

SALES PERFORMANCE

CATEGORY

Classic category contributes
maximum sales and total orders

SIZE

Larger size pizza contributes to
maximum sales



817.8...

Total Revenue



38.31

Avg Order Value



49574

Total Pizzas Sold



21350

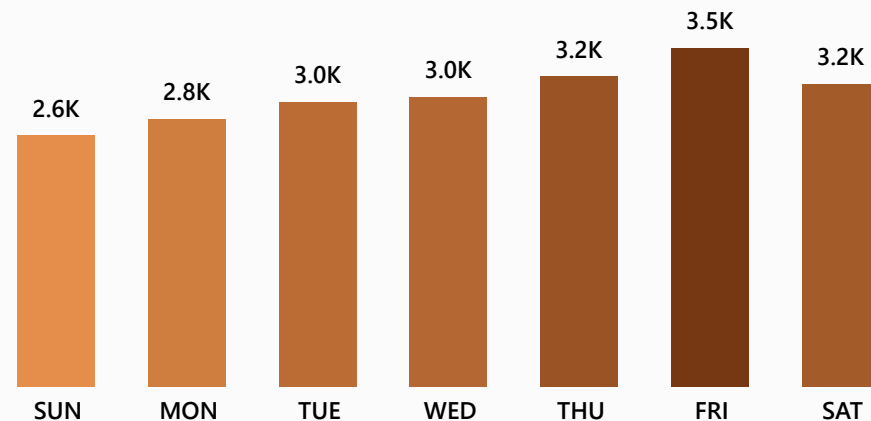
Total Orders



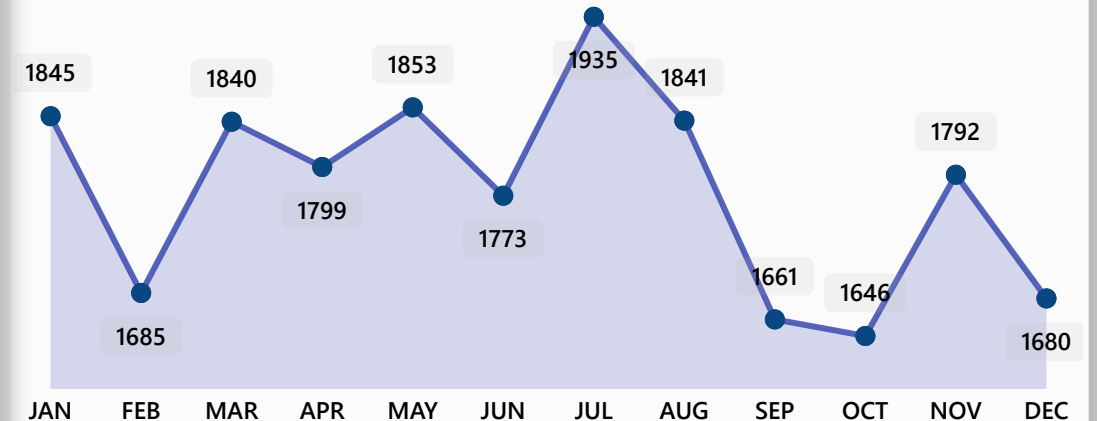
2.32

Avg pizzas per Order

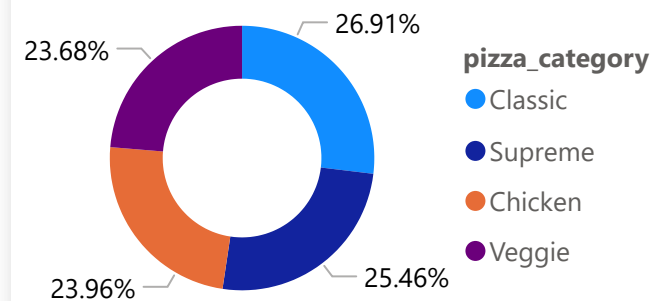
Total Orders by Order day



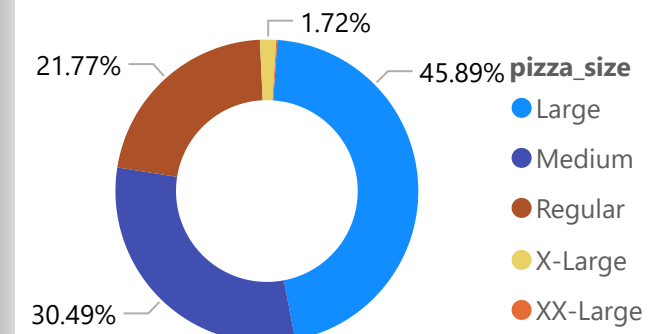
Total Orders by Order month



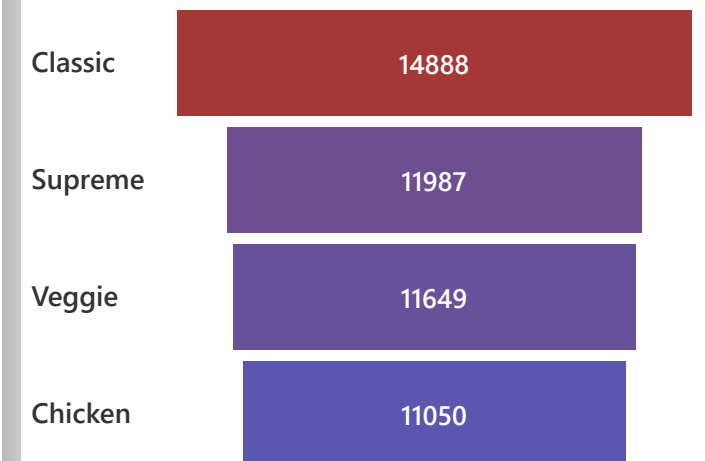
% of sales by pizza_category



% of sales by pizza_size



Total Pizzas Sold by pizza_category





PIZZA SALES REPORT

Jan15-Dec15

Pizza Category

All

15-02-2015

10-10-2015



Home



Best/worst sellers



BEST SELLERS

REVENUE

The Thai Chicken Pizza contributes maximum Revenue

QUANTITY

The Classic Deluxe Pizza contributes maximum Total Quantities

TOTAL ORDERS

The Classic Deluxe Pizza contributes maximum Total Orders

WORST SELLERS

REVENUE

The Brie Carre pizza contributes minimum Revenue

QUANTITY

The Brie Carre pizza contributes minimum Total Quantities

TOTAL ORDERS

The Brie Carre pizza contributes minimum Total Orders



536.5...

Total Revenue



38.16

Avg Order Value



32501

Total Pizzas Sold



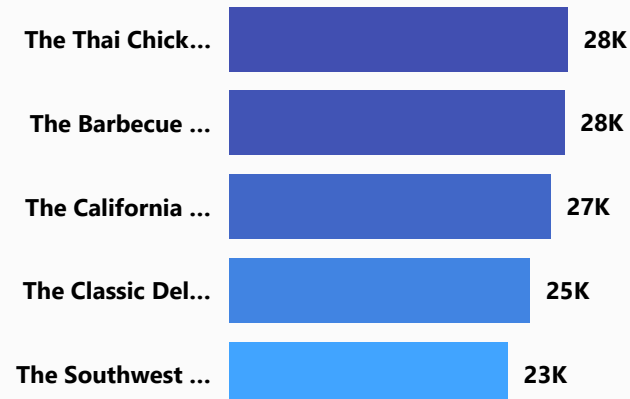
14060

Total Orders

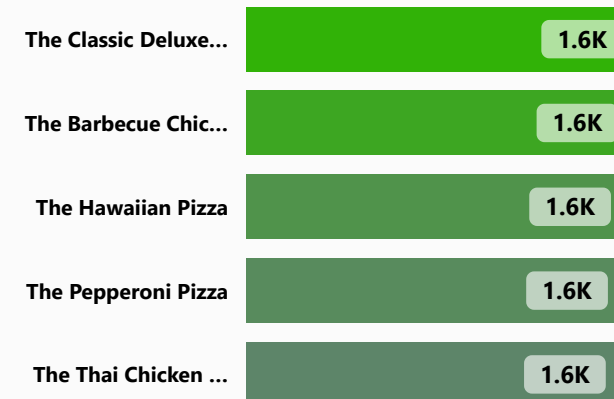
2.31

Avg pizzas per Order

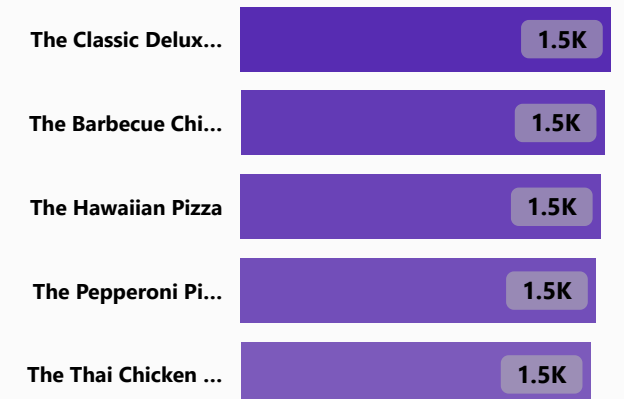
Top 5 Pizza by Revenue



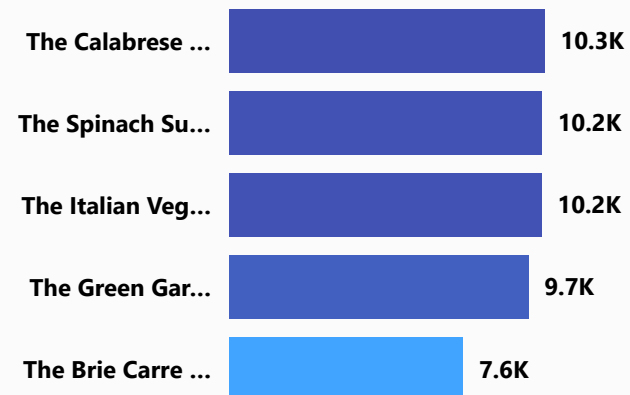
Top 5 Pizza by Quantity




Top 5 Pizza by Total Orders



Bottom 5 Pizza by Revenue



Bottom 5 Pizza by Quantity



Bottom 5 Pizza by Total Orders

