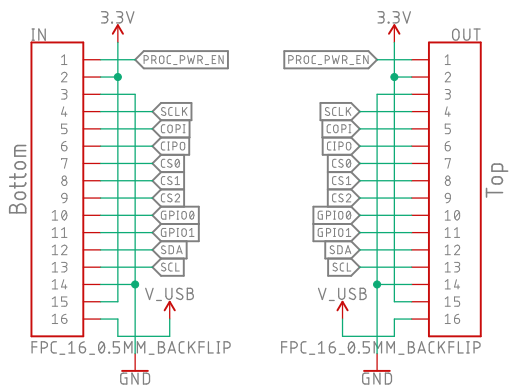


EZ Connectors



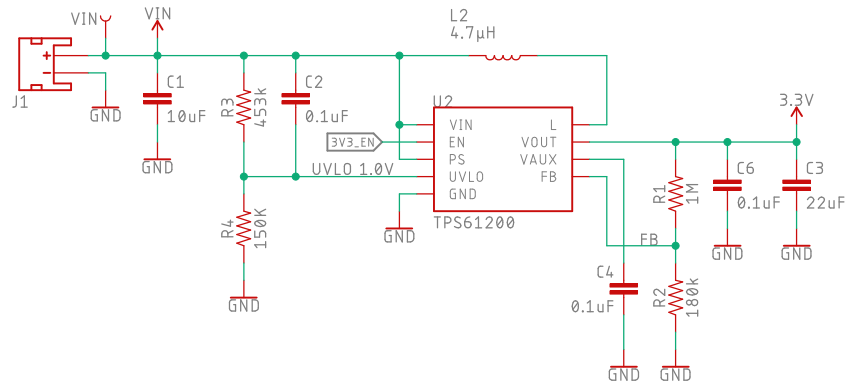
Disable Processor Board Regulator



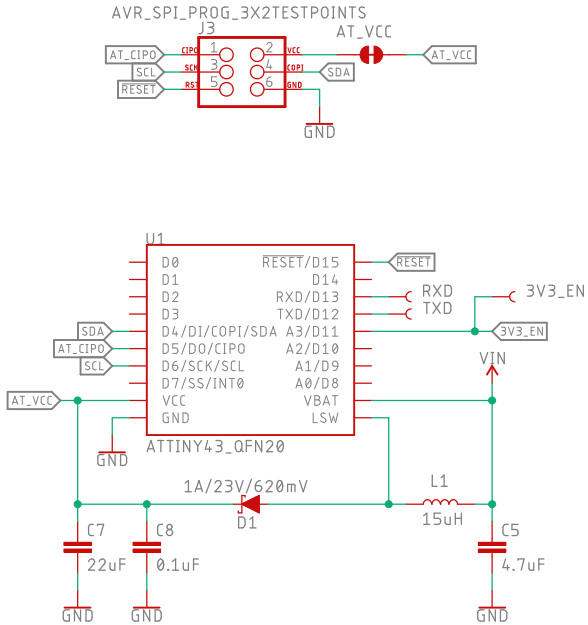
Boost Converter

Caution
=====
Ensure the battery polarity is correct
There is no reverse-polarity protection on this board

Recommended VIN (Min) : 1.1V
Recommended VIN (Max): 3.0V (2 x AAA)



ATtiny43



ATtiny43
=====
Pin 4 is COP1 and Pin 5 is CIP0 when the chip is in peripheral mode or is being programmed
Pin 4 is CIP0 and Pin 5 is COP1 when the chip is operating in controller mode
The #defines in the ATtinyCore assume controller mode



Special Instructions	
Released under the Creative Commons Attribution Share-Alike 4.0 License https://creativecommons.org/licenses/by-sa/4.0/	
TITLE: SparkX_EZ_Power_AAA	
Design by: Paul Clark	REV: X01
Date: 25/05/2021 09:36	Sheet: 1/1