

Re-Design: User Interface

Samuel J. Powers

Maryville University

SWDV 691

Joseph Gradecki

2-2-2025

Overview

The user interface design for BudgetGuardian has been updated to ensure clarity, usability, and consistency across all pages. No new features have been added and no existing features have been removed. This version focuses solely on the MVP.

Personas

Emilia Powers (Budget conscious individual)

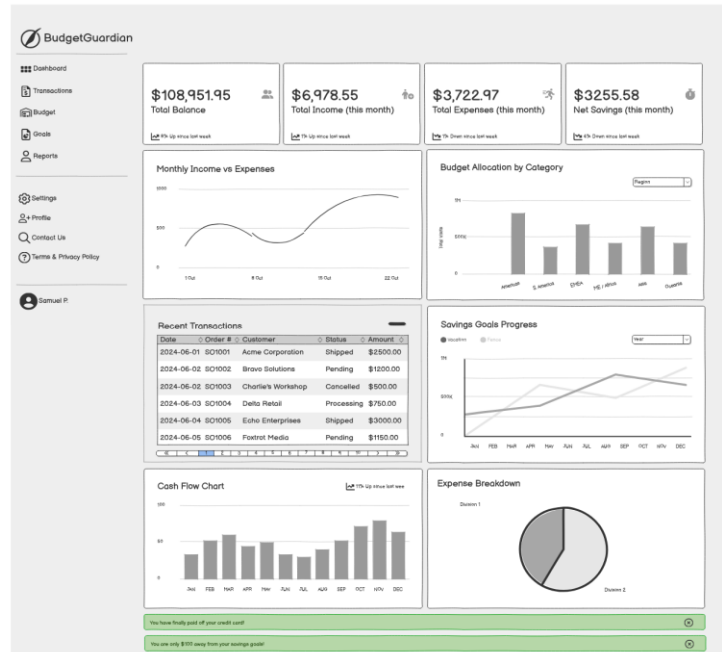
- Background
 - Age: 30
 - Occupation: Marketing Coordinator
 - Financial Situation: Trying to manage personal finances efficiently
 - Tech skills: Moderate
- Pain Points
 - Struggles to keep track of monthly expenses.
 - Wants a simple and intuitive tool to track budgets and monitor spending.
 - Needs clear reports to understand where her money goes.
- Use Case:
 - Logs in to check her spending vs. budget.
 - Adds new transactions when making purchases.
 - Exports financial reports to plan for the next month.

Silas Maximus (Small Business Owner)

- Background
 - Age: 42

- Occupation: Freelancer
 - Financial Situation: Manages both business and personal finances
 - Tech skills: High
- Pain Points
 - Wants a tool that separates personal and business transactions
 - Needs an easy way to generate financial summaries for tax purposes
 - Prefers automated expense tracking but is ok with manual inputs.
- Use Case
 - Uses the dashboard to monitor both personal and business expenses
 - Downloads PDF reports to share with his accountant
 - Sets budgets for different spending categories

Wireframes



Login To BudgetGuardian

Email:

Password:

☒ Remember Me

Login

[Forgot password?](#)

OR

Sign up today with your email

Register

Sign Up for BudgetGuardian

* Name:

* Email:

* Password:


?


* Re-type password:


☐ I agree to the [Terms of Use](#) and [Privacy Policy](#).


Sign up


[Learn more](#)


 BudgetGuardian


 Dashboard


 Transactions


 Budget


 Goals


 Reports

 Settings

 + Profile

 Contact Us

 Terms & Privacy Policy

 Samuel P.

+

Add Transaction

Filter by:

Recent Transactions

Date	Order #	Customer	Status	Amount
2024-06-01	SO1001	Acme Corporation	Shipped	\$2500.00
2024-06-02	SO1002	Bravo Solutions	Pending	\$1200.00
2024-06-02	SO1003	Charlie's Workshop	Cancelled	\$500.00
2024-06-03	SO1004	Delta Retail	Processing	\$750.00
2024-06-04	SO1005	Echo Enterprises	Shipped	\$3000.00
2024-06-05	SO1006	Foxtrot Media	Pending	\$1150.00

<<

<

1

2

3

4

5

6

7

8

9

10

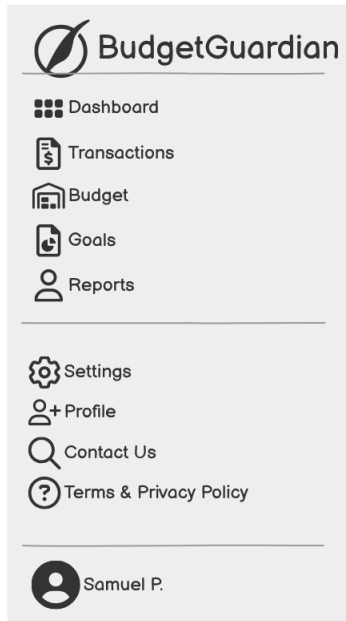
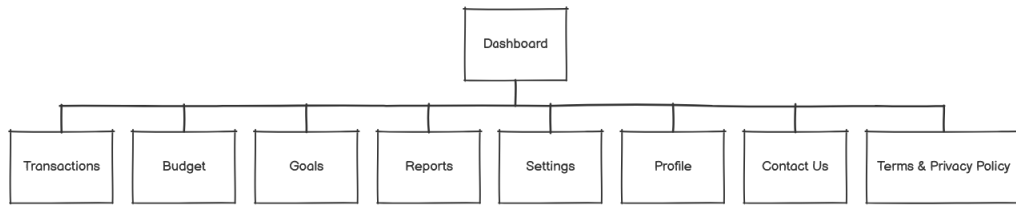
>

>>

Total Income: \$3945.44

Total Expense: \$2323.78

Storyboard



Style Guide

```
<!DOCTYPE html>

<html lang="en">

<head>

  <meta charset="UTF-8">

  <meta name="viewport" content="width=device-width, initial-scale=1.0">

  <title>BudgetGuardian Style Guide</title>

  <style>

    /* General Page Styles */

    body {

      font-family: 'Roboto', sans-serif;

      background-color: #FFFFFF; /* Main background color (White) */

      color: #333; /* Default text color */

      padding: 20px;

      line-height: 1.6;

    }

    h1, h2 {

      color: #333; /* Dark Gray for headings */

    }

    /* Primary Accent Color */

    .primary-accent {

      color: #af93d7; /* Cold Purple - Used for primary buttons and

highlights */
```

```
}

/* Chart Background */
.chart-background {
    background-color: #F5F5F5; /* Light Gray - Background for charts
*/

    padding: 10px;
    border-radius: 8px;
}

/* Charts */
.chart-positive {
    color: #27AE60; /* Green - Represents Income in charts */
}

.chart-negative {
    color: #E74C3C; /* Red - Represents Expenses in charts */
}

/* Buttons */
.primary-button {
    background-color: #af93d7; /* Cold Purple - Primary buttons */
    color: white;
    padding: 10px 15px;
    border: none;
```



```
        border-radius: 5px;

        cursor: pointer;
    }

    .secondary-button {
        background-color: white;

        color: #af93d7; /* Cold Purple - Secondary button outline */

        border: 2px solid #af93d7;

        padding: 10px 15px;

        border-radius: 5px;

        cursor: pointer;
    }

    /* Forms */

    .input-field {
        border: 1px solid #ccc;

        padding: 8px;

        border-radius: 4px;

        width: 100%;
    }

    /* Dark Mode Toggle */

    .dark-mode-toggle {
        background-color: #333;

        color: white;
```

```
        padding: 8px 12px;

        border-radius: 4px;

        cursor: pointer;
    }

    /* Table Styles */
    table {

        width: 100%;

        border-collapse: collapse;

        margin-top: 20px;
    }

    th, td {

        border: 1px solid #ddd;

        padding: 8px;

        text-align: left;
    }

    th {

        background-color: #af93d7; /* Cold Purple for table headers */
        color: white;
    }
</style>
</head>
<body>
```

<h1>BudgetGuardian Style Guide</h1>

<h2>Primary Colors</h2>

<p>Cold Purple (#af93d7) - Used for primary buttons and highlights.</p>

<p>Light Gray (#F5F5F5) - Used for chart backgrounds.</p>

<p>Green (#27AE60) - Represents income in charts.</p>

<p>Red (#E74C3C) - Represents expenses in charts.</p>

<h2>Buttons</h2>

<button class="primary-button">Primary Button</button>

<button class="secondary-button">Secondary Button</button>

<h2>Forms</h2>

<input class="input-field" type="text" placeholder="Example Input Field">

<h2>Dark Mode Toggle</h2>

<button class="dark-mode-toggle">Toggle Dark Mode</button>

<h2>Table Example</h2>

<table>

```
<tr>
    <th>Category</th>
    <th>Amount</th>
</tr>
<tr>
    <td>Income</td>
    <td class="chart-positive">$5,000</td>
</tr>
<tr>
    <td>Expenses</td>
    <td class="chart-negative">-$2,500</td>
</tr>
</table>

</body>
</html>
```