



Overview Of Sales Report 2014-2017

Record Count

337

↑ 17.0%

Total Sales

103.7K

↑ 9.6%

Total Profit

24.6K

↑ 20.9%

%Profit

23.7%

↑ 10.3%

Total Quantity

1.2K

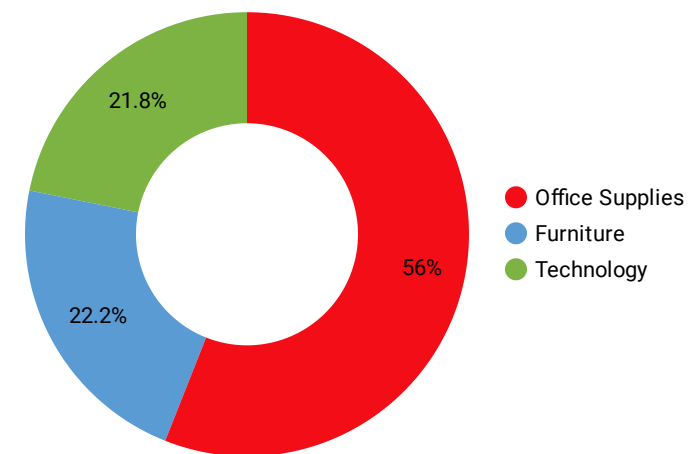
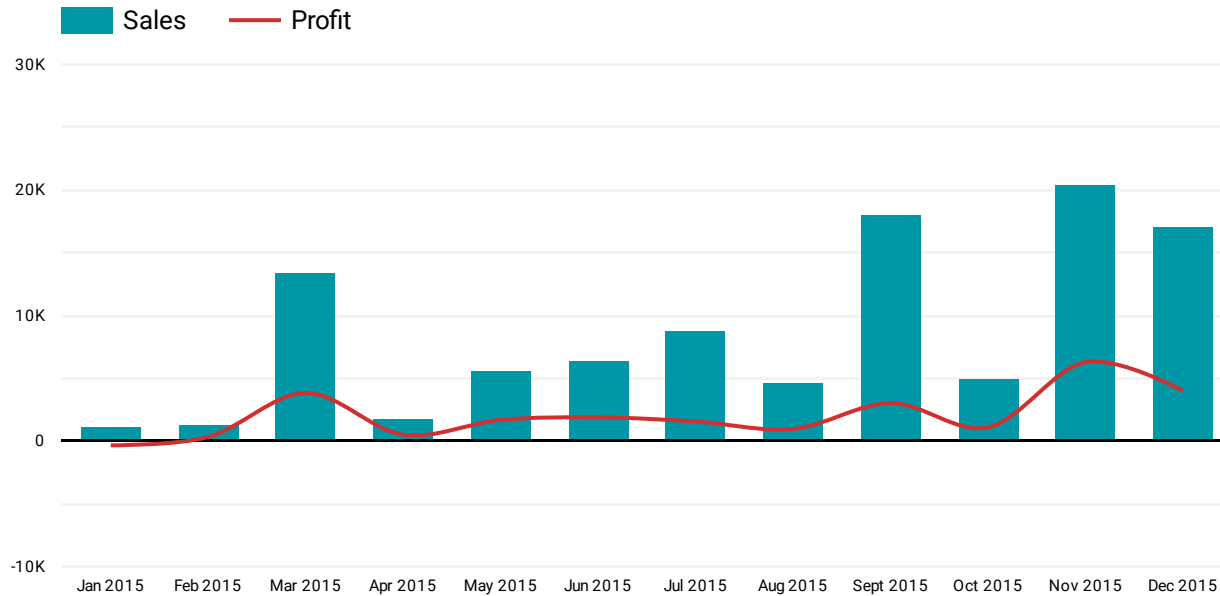
↑ 13.1%

1 Jan 2015 - 31 Dec 2015



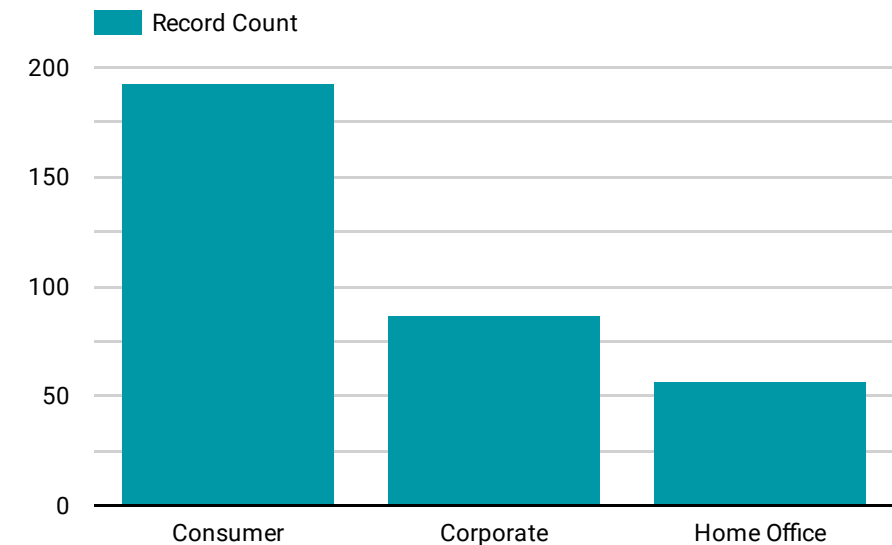
State: Washington, New York

(2) ▾



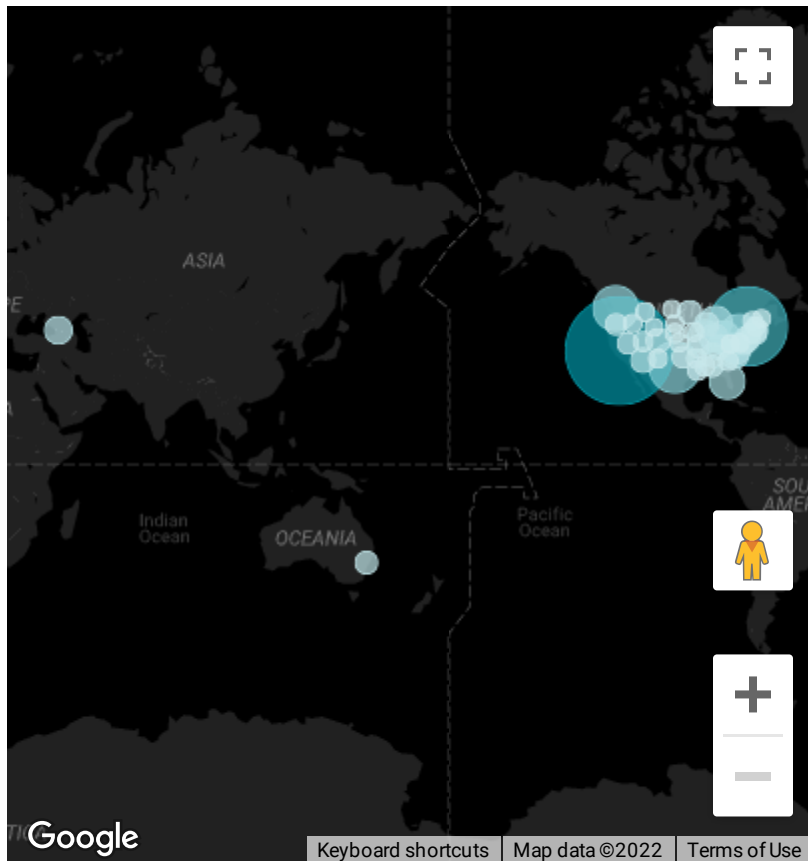
	Customer Name ▾	Pos...	State	City	Recor...	Avg Sales	Avg Profit
1.	Victoria Wilson	98006	Washi...	Bellevue	1	5.28	1.53
2.	Valerie Dominguez	10011	New Y...	New York ...	5	444.01	168.39
3.	Tracy Hopkins	10009	New Y...	New York ...	2	98.88	35.46
4.	Tracy Collins	10024	New Y...	New York ...	2	32.86	13.15
5.	Tony Chapman	98115	Washi...	Seattle	1	141.96	22.71
6.	Tom Prescott	11520	New Y...	Freeport	1	322.59	64.52
7.	Tim Brockman	10024	New Y...	New York ...	2	327.94	157.05

1 - 100 / 172 < >



Overview Of Sales Report 2014-2017

Segment ▼



Sales
919.91 • ● 457,687.63

Sales
919.91 457,687.63

