

# Credit Card Transaction Report

Revenue  
57M

Interest  
7.98M

Trans Count  
656K

Trans Amount  
46M

Card_Category	Sum of Revenue	Sum of Total_Trans_Amt	Sum of Interest_Earned
Blue	47188612	37840749	66,14,172.62
Silver	5659109	4647596	8,21,922.98
Gold	2533682	2091362	3,84,755.16
Platinum	1135608	953314	1,61,629.05
Total	56517011	45533021	79,82,479.81

Week\_Start\_Date

All

Q4

Q3

Q2

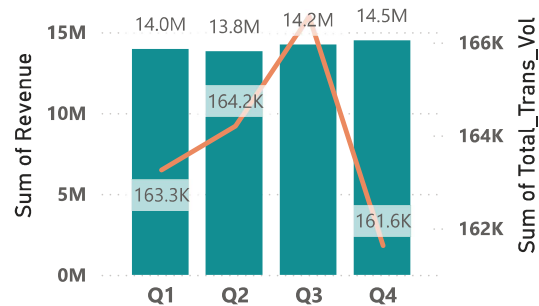
Q1

F

M

## QTR revenue and total trans count

Sum of Revenue Sum of Total\_Trans\_Vol



Low

Medium

High

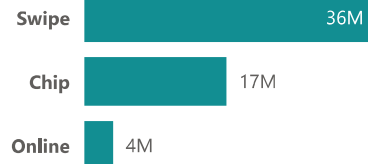
Gold

Silver

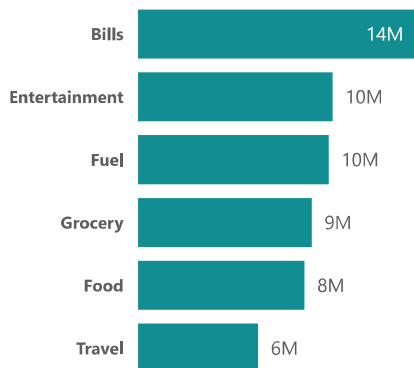
Blue

Platinum

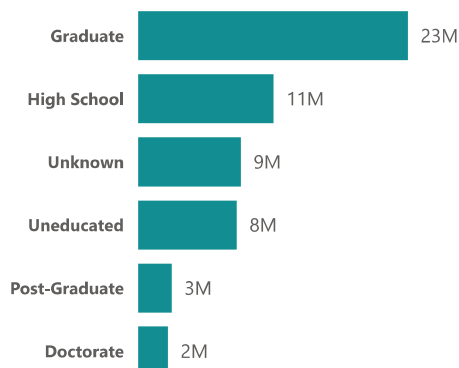
## Revenue by Chip Used



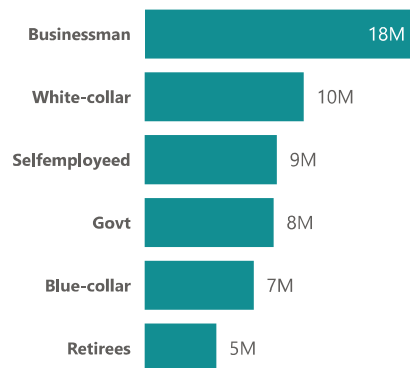
## Revenue by Expenditure Type



## Revenue by Education Level



## Revenue by Customer Job



## Revenue by Card Category

