



BANK LOAN REPORT | SUMMARY

Summary

Overview

Details

State

All

Grad

All

Purpose

All

Total Loan Applications

38.6K

MTD

4.3K

MoM

6.9%

Total Funded Amount

\$435.8M

MTD

\$54.0M

MoM

13.0%

Total Amount Received

\$473.1M

MTD

\$58.1M

MoM

15.8%

Avg Interest Rate

12.0%

MTD

12.4%

MoM

3.5%

Avg DTI

13.3%

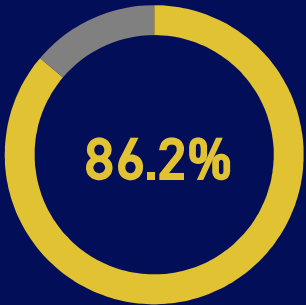
MTD

13.7%

MoM

2.7%

GOOD LOAN ISSUED



Good Loan Applications

33.2K

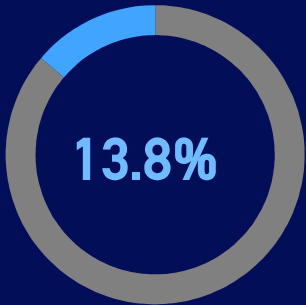
Good Loan Funded Amount

\$370.2M

Good Loan Received Amount

\$435.8M

BAD LOAN ISSUED



Bad Loan Applications

5.3K

Bad Loan Funded Amount

\$65.5M

Bad Loan Received Amount

\$37.3M

LOAN STATUS

Loan Status	Total Loan Applications	Total Funded Amount	Total Amount Received	MTD Funded Amount	MTD Total Amount Received	Avg Interest Rate	Avg DTI
Current	1098	\$18,866,500	\$24,199,914	\$3,946,625	\$4,934,318	15.10%	14.72%
Charged Off	5333	\$65,532,225	\$37,284,763	\$8,732,775	\$5,324,211	13.88%	14.00%
Fully Paid	32145	\$351,358,350	\$411,586,256	\$41,302,025	\$47,815,851	11.64%	13.17%
Grand Total	38576	\$435,757,075	\$473,070,933	\$53,981,425	\$58,074,380	12.05%	13.33%



BANK LOAN REPORT | OVERVIEW

Summary

Overview

Details

Select Measure

Total Loan Applications

State

All

Grade

All

Good V Bad Loan

All

Total Loan Applications

38.6K

MTD

4.3K

MoM

6.9%

Total Funded Amount

\$435.8M

MTD

\$54.0M

MoM

13.0%

Total Amount Received

\$473.1M

MTD

\$58.1M

MoM

15.8%

Avg Interest Rate

12.0%

MTD

12.4%

MoM

3.5%

Avg DTI

13.3%

MTD

13.7%

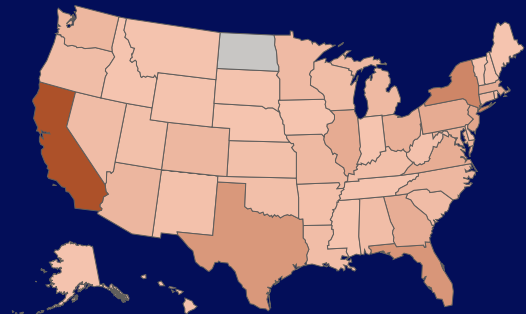
MoM

2.7%

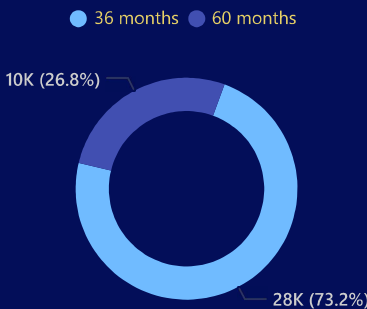
Total Loan Applications by Month



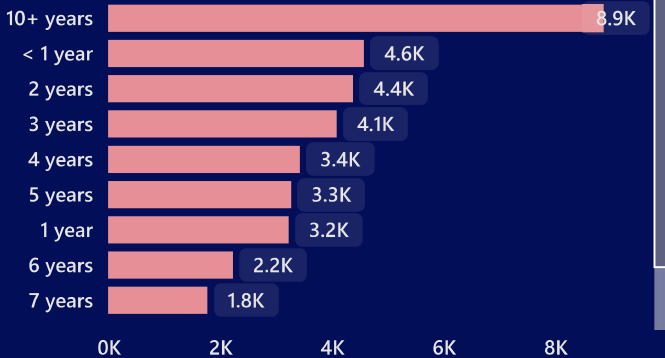
Total Loan Applications by State



Total Loan Applications by Term




Total Loan Applications by Employee Lenth



Total Loan Applications by Purpose



Total Loan Applications by Home Ownership





BANK LOAN REPORT | DETAILS

Total Loan Applications

38.6K

MTD

MoM

4.3K

6.9%

Total Funded Amount

\$435.8M

MTD

MoM

\$54.0M

13.0%

Total Amount Received

\$473.1M

MTD

MoM

\$58.1M

15.8%

Avg Interest Rate

12.0%

MTD

MoM

12.4%

3.5%

Avg DTI

13.3%

MTD

MoM

13.7%

2.7%

Summary

Overview

Details

State

All



Grade

All



Good V Bad Loan

All



id	Purpose	Home Ownership	Grade	Sub_Grade	Issue Date	Funded Amount	Int Rate	Installment	Amount Received
65426	car	MORTGAGE	B	B1	09 August 2021	\$4,000	0.11	131.22	\$2,755
112245	car	RENT	A	A2	07 July 2021	\$5,000	0.07	155.38	\$5,594
120525	car	RENT	C	C3	07 August 2021	\$4,000	0.11	130.79	\$4,708
126392	car	MORTGAGE	A	A4	07 September 2021	\$10,000	0.08	313.67	\$10,435
196380	car	RENT	A	A4	08 January 2021	\$11,000	0.08	345.06	\$12,247
206181	car	RENT	A	A1	08 January 2021	\$3,500	0.07	108.27	\$3,863
207910	car	MORTGAGE	A	A2	08 January 2021	\$2,225	0.07	69.14	\$2,508
211723	car	OWN	C	C2	08 January 2021	\$8,000	0.11	262.26	\$2,135
219000	car	RENT	B	B1	08 January 2021	\$5,500	0.09	175.42	\$6,320
219070	car	RENT	B	B5	08 February 2021	\$6,000	0.10	194.91	\$6,982
226154	car	MORTGAGE	E	E1	08 January 2021	\$5,000	0.14	170.72	\$6,146
243406	car	MORTGAGE	B	B2	08 February 2021	\$6,000	0.10	192.93	\$6,945
253727	car	OWN	A	A5	08 February 2021	\$4,500	0.09	142.33	\$5,096
253987	car	RENT	C	C1	08 February 2021	\$3,000	0.11	98.26	\$3,498
266282	car	MORTGAGE	B	B2	08 February 2021	\$8,000	0.10	257.24	\$9,149
269289	car	MORTGAGE	A	A5	08 March 2021	\$10,000	0.09	316.28	\$11,340
281384	car	RENT	C	C3	08 March 2021	\$3,500	0.12	115.69	\$4,164
290803	car	RENT	C	C2	08 March 2021	\$3,000	0.11	98.70	\$2,798
296489	car	MORTGAGE	B	B2	08 March 2021	\$18,000	0.10	578.79	\$21,247