

BANK LOAN REPORT | SUMMARY



Summary

Overview

Details

Purpose

All

Grade

All

State

All

Total Loan Applications

38.6K

MTD 4.3K  
MOM 6.9%

Total Funded Amount

\$435.8M

MTD \$54.0M  
MOM 13.0%

Total Received Amount

\$473.1M

MTD \$58.1M  
MOM 15.8%

Average Interest Rate

12.05%

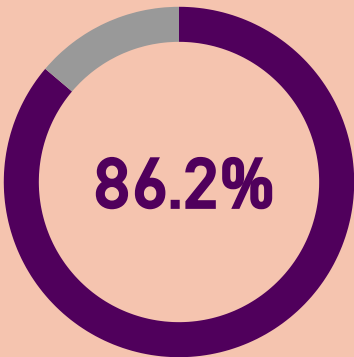
MTD 12.4%  
MOM 3.5%

Average DTI

13.33%

MTD 13.7%  
MOM 2.7%

Good Loan Issued



Good Loan Applications

33K

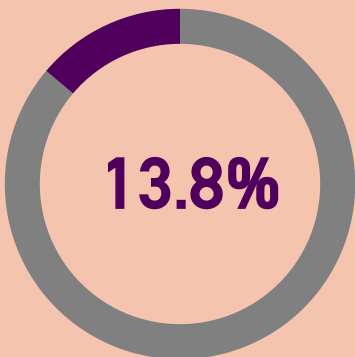
Good Loan Fundedamount

\$370.2M

Good Loan Total Recieved

\$435.8M

Bad Loan Issued



Bad Loan Applications

5.3K

Bad Loan Fundedamount

\$65.5M

Bad Loan Total Recieved

\$37.3M

Loan Status

Loan Status	Total Loan Applications	Total Funded Amount	MTD Funded Amount	Total Receieved Amount	MOM Received Amount	Average interest rate	Average DTI
Fully Paid	32145	\$351,358,350	\$41,302,025	\$411,586,256	12.72%	11.64%	13.17%
Charged Off	5333	\$65,532,225	\$8,732,775	\$37,284,763	33.30%	13.88%	14.00%
Current	1098	\$18,866,500	\$3,946,625	\$24,199,914	32.73%	15.10%	14.72%
Grand Total	38576	\$435,757,075	\$53,981,425	\$473,070,933	15.84%	12.05%	13.33%

# BANK LOAN REPORT | OVERVIEW



Summary

Overview

Details

Select Measure

Total loan applicati... ▾

Good Vs Bad Loan

All ▾

Grade

All ▾

State

All ▾

Total Loan Applications

38.6K

MTD 4.3K  
MOM 6.9%

Total Funded Amount

\$435.8M

MTD \$54.0M  
MOM 13.0%

Total Received Amount

\$473.1M

MTD \$58.1M  
MOM 15.8%

Average Interest Rate

12.05%

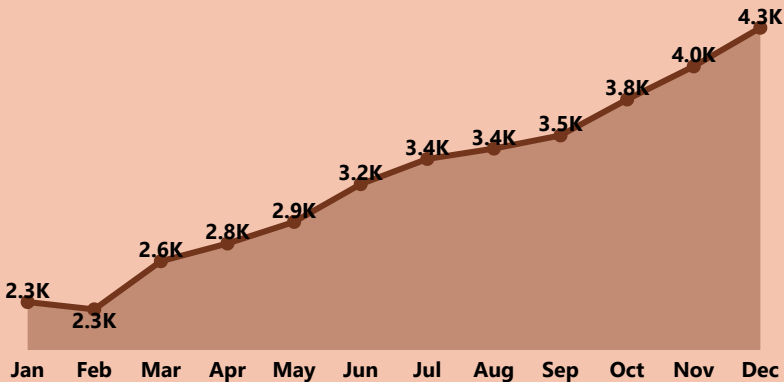
MTD 12.4%  
MOM 3.5%

Average DTI

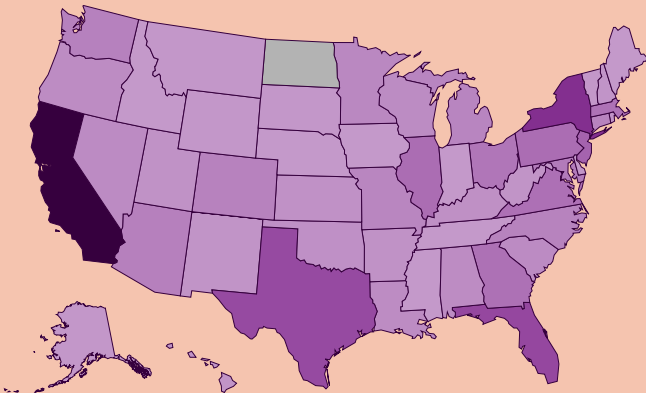
13.33%

MTD 13.7%  
MOM 2.7%

Total loan applications by Month

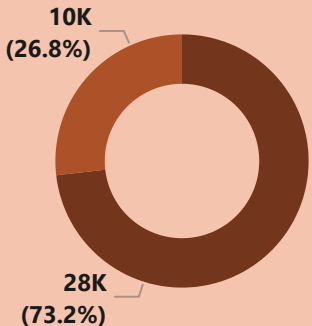


Total Loan Applications by State

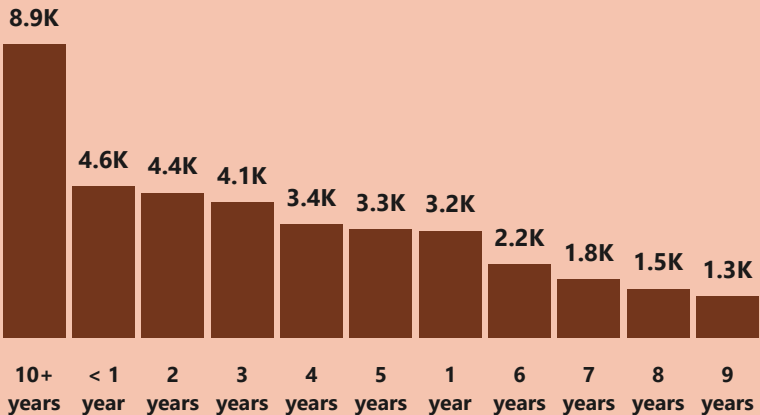


Total loan applications by term

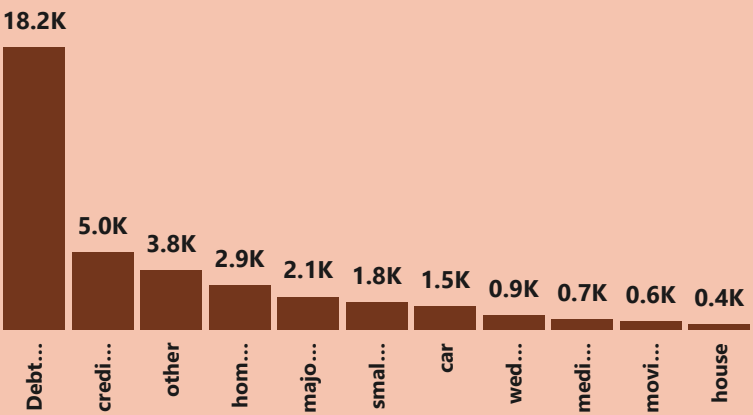
36 months 60 months




Total loan applications by employee length



Total loan applications by Purpose



Total loan applications by home ownership



# BANK LOAN REPORT | DETAILS



Summary

Overview

Details

Good vs Bad Loan

All

Grade

All

State

All

Total Loan Applications

38.6K

MTD 4.3K  
MOM 6.9%

Total Funded Amount

\$435.8M

MTD \$54.0M  
MOM 13.0%

Total Received Amount

\$473.1M

MTD \$58.1M  
MOM 15.8%

Average Interest Rate

12.05%

MTD 12.4%  
MOM 3.5%

Average DTI

13.33%

MTD 13.7%  
MOM 2.7%

ID	Purpose	Home Ownership	Grade	Sub Grade	Issue Date	Funded Amount	Int Rate	Sum of installment	Amount collection
54734	Debt consolidation	RENT	B	B4	9 August, 2021	\$25,000	11.89%	\$829.1	\$29,330
55742	credit card	RENT	B	B5	8 May, 2021	\$7,000	10.71%	\$228.2	\$8,216
57245	Debt consolidation	OWN	C	C2	10 March, 2021	\$1,200	13.11%	\$40.5	\$1,458
57416	Debt consolidation	RENT	C	C3	9 November, 2021	\$10,800	13.57%	\$366.9	\$13,208
58915	Debt consolidation	RENT	B	B3	8 April, 2021	\$7,500	10.08%	\$162.3	\$5,844
59006	credit card	MORTGAGE	C	C5	9 September, 2021	\$3,000	14.26%	\$102.9	\$3,705
61390	credit card	MORTGAGE	A	A5	10 February, 2021	\$4,000	7.88%	\$125.1	\$4,452
61419	Debt consolidation	RENT	D	D2	10 February, 2021	\$5,600	14.96%	\$194.0	\$6,475
62102	Debt consolidation	RENT	B	B1	10 April, 2021	\$3,200	9.88%	\$103.1	\$3,414
65426	car	MORTGAGE	B	B1	9 August, 2021	\$4,000	11.14%	\$131.2	\$2,755
65640	home improvement	MORTGAGE	C	C2	8 May, 2021	\$5,000	11.34%	\$87.2	\$3,154
66431	Debt consolidation	RENT	B	B5	9 February, 2021	\$2,525	12.21%	\$84.1	\$3,028
66749	Debt consolidation	MORTGAGE	C	C4	8 December, 2021	\$10,625	13.47%	\$360.4	\$12,975
66943	Debt consolidation	RENT	B	B4	10 August, 2021	\$2,800	11.49%	\$61.6	\$3,144
66964	Debt consolidation	MORTGAGE	D	D3	8 June, 2021	\$7,500	13.24%	\$253.6	\$9,129
67503	Debt consolidation	MORTGAGE	A	A4	9 October, 2021	\$10,000	8.59%	\$316.1	\$11,280
68163	small business	MORTGAGE	A	A3	10 February, 2021	\$3,000	7.14%	\$92.8	\$3,342
Total						\$435,757,075	464795.72%	\$12,609,065.7	\$473,070,933