



CAFE SALES DASHBOARD



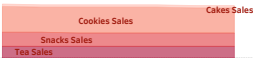
Total Inco. Tea Income Cookies In. Snacks Inc. Cakes Inco.

₹ 732M ₹ 122M ₹ 424M ₹ 144M ₹ 43M



Total Sales Tea Sales Cookies Sa. Snacks Sal. Cakes Sales

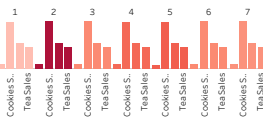
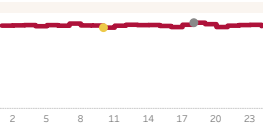
5,271K 815K 1,754K 948K 164K



Tea Sales By Hour Max Min

Cafe Items Sales By Week

Cafe Items Sales By Months



Cookies Sales, Income Trends

Snacks Sales, Income Trends

Cakes Sales, Income Trends

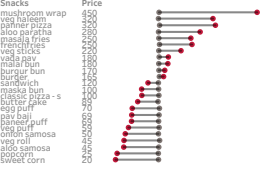
Cakes

All



Snacks

All



Cookies Type

All

