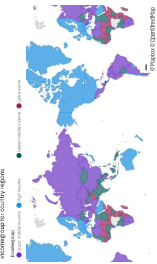


## Story

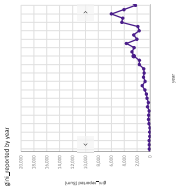
## Income group of countries

- this map demonstrates the income group of different nations in comparison under "lower middle income".



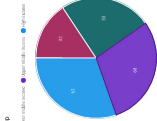
## Average gini over the year

- this line chart shows that gini report by the year
- in this line chart shows that at the year 2000 is the highest gini over the all years



## country\_by\_incomegroup

- this pie chart showing that about the country by income
- in this pie chart the highest income is 6.2
- among them is 3.2.



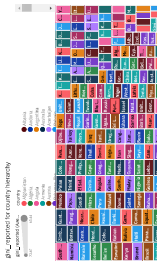
## Table of areacor detailed and gini repted

- This table shows that about areacor detailed and gini reported
- the summary of the total gini reported is 12.61

areacor_detailed and gini_reported	gini_reported
11 countries	12.61
Aggregates arecor	49.00
AG	27.0
AG, Low-Middle Income, Subtotal	47.13
AG, Low-Middle Income, Subtotal, Low-Middle Income, Subtotal	27.07
AG, Low-Middle Income, Subtotal, Low-Middle Income, Subtotal, Low-Middle Income, Subtotal	49.00
AG, Low-Middle Income, Subtotal, Low-Middle Income, Subtotal, Low-Middle Income, Subtotal, Low-Middle Income, Subtotal	49.00
AG, Low-Middle Income, Subtotal, Low-Middle Income, Subtotal, Low-Middle Income, Subtotal, Low-Middle Income, Subtotal, Low-Middle Income, Subtotal	49.00


## Tree map of gini reported for country hierarchy

- this tree map shows that gini reported for country
- this gini report shows in average
- the gini report is about 63.44
- the forest average of gini report for country hierarchy is 12.61.




13/10/2023, 23:20

## Gini report by eu and oecd in bar graph



13/10/2023, 23:20

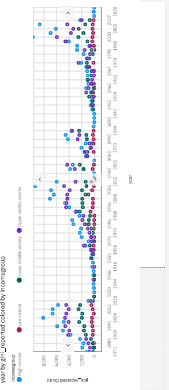
## Bubble chart and word cloud of gini report



story6

13/10/2023, 23:20

## Scatter plot of income group



story6

[https://dat.co.analytics.am.com/bv/?perspective=story&id=02028E81189BE7759BE639A753369E46&u\\_zqpfarmluad6pfowN5B6d6dM4C&awPw...](https://dat.co.analytics.am.com/bv/?perspective=story&id=02028E81189BE7759BE639A753369E46&u_zqpfarmluad6pfowN5B6d6dM4C&awPw...)

13/10/2023, 23:20

story6

[https://dat.co.analytics.am.com/bv/?perspective=story&id=02028E81189BE7759BE639A753369E46&u\\_zqpfarmluad6pfowN5B6d6dM4C&awPw...](https://dat.co.analytics.am.com/bv/?perspective=story&id=02028E81189BE7759BE639A753369E46&u_zqpfarmluad6pfowN5B6d6dM4C&awPw...)

[https://dat.co.analytics.am.com/bv/?perspective=story&id=02028E81189BE7759BE639A753369E46&u\\_zqpfarmluad6pfowN5B6d6dM4C&awPw...](https://dat.co.analytics.am.com/bv/?perspective=story&id=02028E81189BE7759BE639A753369E46&u_zqpfarmluad6pfowN5B6d6dM4C&awPw...)