

MOUNT ZION COLLEGE OF ENGINEERING

Kadammanitta – Pathanamthitta Kerala 689649

(Affiliated to APJ Abdul Kalam Technological University)



20MCA243 MOBILE APPLICATION DEVELOPMENT LAB LABORATORY RECORD

SECOND YEAR

Submitted by

P J SREEDEEP

MZC21MCA-2021

Submitted in partial fulfillment of the requirement for the

Award of the Degree

of

MASTER OF COMPUTER APPLICATIONS

(2021-2023)

Department of Computer Applications

MOUNT ZION COLLEGE OF ENGINEERING, KADAMMANITTA

MOUNT ZION COLLEGE OF ENGINEERING

Kadammanitta – Pathanamthitta Kerala 689649

(Affiliated to APJ Abdul Kalam Technological University)



CERTIFICATE

Certified that this is a bonafide record of practical work done in Mobile Application Development Lab (20MCA243) Laboratory by P J SREEDEEP Reg No:MZC21MCA-2021 of Mount Zion College of Engineering, Kadammanitta – Pathanamthitta during the academic year 2021-2023.

Head of the department

Staff member in-charge

Internal Examiner

INDEX PAGE

SL.NO	PROGRAMS	PAGE NO:
1	Create a Simple Android Toast with a Message Welcome to Android.	2
2	Find Sum of Two Numbers and Display the Value on Toast.	4
3	Create a Login Page with Username and Password and Toast the Values.	8
4	Create Program to Demonstrate Activity Lifecycle.	12
5	Create an Android Application for Implementing a Basic Calculator.	17
6	Android Program To Implement Validations on Various UI Controls	23
7	Android to Demonstrate The Use of Implicit Intent	32
8	Android Program To Demonstrate Explicit Intent.	36
9	Create a Facebook Page using RelativeLayout; set properties using .xml file.	40
10	Develop an android application to implement Options Menu	44
11	Android program to demonstrate the working of Alert Box.	50
12	Android program to implement Spinner	53
13	Android program to apply themes via code and manifest file	57
14	Create an android application performs CRUD operations in android SQLite	60
15	Develop an application as a Micro project which uses SQLite database as an assignment	69

CO1 PROGRAMS

REPORT ON LABORATORY WORK

Name: P J Sreedeeep	Roll No: 20	Name of Lab: Mobile Application Development Lab	Period:
Class: S3, MCA	Date:	Nature of Lab Work: Practical	Batch: 2021-2023

Aim:

Create a Simple Android Toast with a Message Welcome to Android.

Main Activity.java

```
package com.example.toasttrial;

import android.appcompat.app.AppCompatActivity;

import android.os.Bundle;

import android.widget.Toast;

public class MainActivity extends AppCompatActivity

{

    @Override

    Protected void onCreate(Bundle savedInstanceState)

    {

        Super.onCreate(savedInstanceState);

        setContentView(R.layout.activity_main);

        Toast.makeText(getApplicationContext(),"Hello welcome to

Android",Toast.LENGTH_LONG).show();  }}
```

Output

toast trial

Hello World!

Hello welcome to android

Result/Observation

Successfully completed the android program and output is obtained.

Mark:

Viva(5)	Performance(5)	Total(10)

Assessor:

PROGRAM NO. 2

Name: P J Sreedeeep	Roll No: 20	Name of Lab: Mobile Application Development Lab	Period:
Class: S3, MCA	Date:	Nature of Lab Work: Practical	Batch: 2021-2023

AIM

Find Sum of Two Numbers and Display the Value on Toast.

GUI DESIGN

activity_main.xml

```
<?xmlversion="1.0"encoding="utf-8"?>

<LinearLayout

    android:layout_width="match_parent"

    android:layout_height="match_parent"

    android:orientation="vertical"

    xmlns:android=http://schemas.android.com/apk/res/android>

    <EditText

        android:layout_width="wrap_content"

        android:layout_height="wrap_content"

        android:id="@+id/entry1"/>

    <EditText

        android:layout_width="wrap_content"

        android:layout_height="wrap_content"

        android:id="@+id/entry2"/>

    <Button

        android:layout_width="wrap_content"
```

```
        android:layout_height="wrap_content"
        android:id="@+id/button"

        android:text="Add"/>
```

```
</LinearLayout>
```

MainActivity.java

```
public class MainActivity extends AppCompatActivity

{
private EditText value1,value2;
private Button sum;

@Override
protected void onCreate(Bundle savedInstanceState)

{
    super.onCreate(savedInstanceState);
    setContentView(R.layout.activity_main);
    addListenerOnButton();
}

public void addListenerOnButton()

{
    value1=(EditText)findViewById(R.id.entry1);
    value2=(EditText)findViewById(R.id.entry2);
    sum=(Button)findViewById(R.id.button);
    sum.setOnClickListener(new View.OnClickListener()

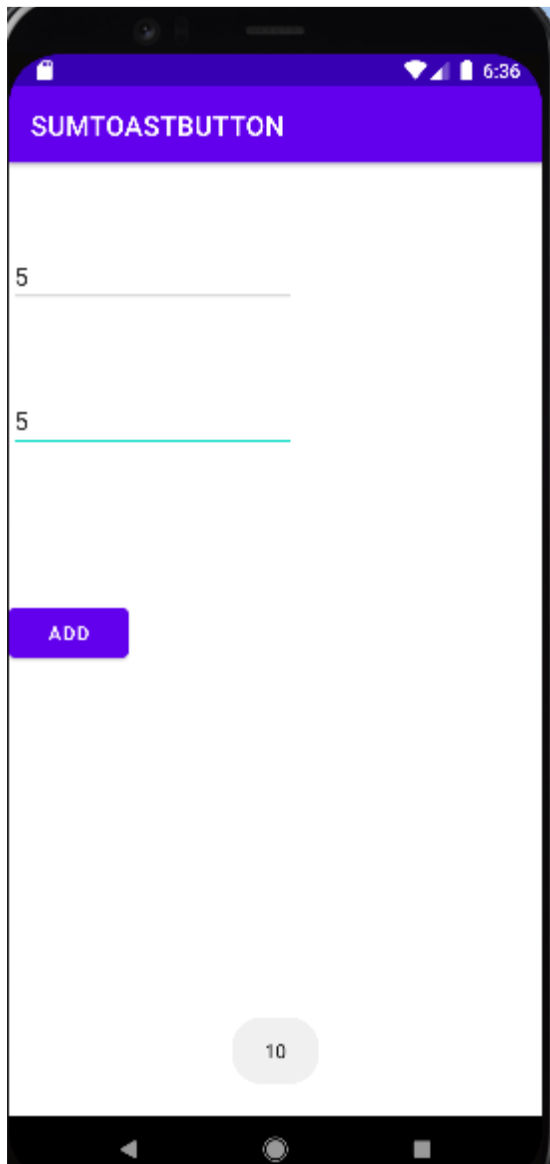
    {

        @Override
        public void onClick(View v) {
            String e1=value1.getText().toString();
            String e2=value2.getText().toString();
            int a=Integer.parseInt(e1);
```



```
int b=Integer.parseInt(e2);  
int sum=a+b;  
  
Toast.makeText(getApplicationContext(),String.valueOf(sum),Toast.LENGTH_LONG).show(  
);  
  
}  
  
});  
  
}  
  
}
```

Output:



Result/Observation

Successfully completed the android program and output is obtained.

Viva(5)	Performance(5)	Total(10)

Assessor:

PROGRAM NO:3

Name: P J Sreedeeep	Roll No: 20	Name of Lab: Mobile Application Development Lab	Period:
Class: S3, MCA	Date:	Nature of Lab Work: Practical	Batch: 2021-2023

Aim:

Create a Login Page with Username and Password and Toast the Values.

GUI DESIGN

activity_main.xml

```
<LinearLayout android:layout_height="match_parent"
    android:layout_width="match_parent"
    android:orientation="vertical"
    xmlns:android="http://schemas.android.com/apk/res/android">
    <EditText
        android:layout_width="match_parent"
        android:textColor="@color/black"
        android:layout_height="wrap_content"
        android:hint="Enter user name"
        android:layout_margin="10dp"
        android:id="@+id/usr"/>
    <EditText
        android:layout_width="match_parent"
        android:layout_height="wrap_content"
        android:hint="Enter password"
        android:inputType="textPassword"
        android:textColor="@color/black"
        android:id="@+id/pass"
        android:layout_margin="10dp"/>
```

```

<androidx.appcompat.widget.AppCompatButton
    android:layout_width="match_parent"
    android:layout_height="wrap_content"
    android:id="@+id/btn"
    android:layout_margin="10dp"
    android:text="SUBMIT"
    android:textColor="@color/black"/>

</LinearLayout>

```

MainActivity.java

```

package com.example.loginpage;
import androidx.appcompat.app.AppCompatActivity;
import androidx.appcompat.widget.AppCompatButton;
import android.os.Bundle;
import android.view.View;
import android.widget.EditText;
import android.widget.Toast;
public class MainActivity extends AppCompatActivity
{
    EditText ed1,ed2;
    AppCompatButton b1;
    String getUser,getPass;
    @Override
    protected void onCreate(Bundle savedInstanceState)
    {
        super.onCreate(savedInstanceState);
        setContentView(R.layout.activity_main);
        ed1=(EditText) findViewById(R.id.usr);
        ed2=(EditText) findViewById(R.id.pass);
        b1=(AppCompatButton) findViewById(R.id.btn);
        b1.setOnClickListener(new View.OnClickListener() {

```

```
        @Override
        public void onClick(View v) {
            getUser=ed1.getText().toString();
            getPass=ed2.getText().toString();
            Toast.makeText(getApplicationContext(),getUser,Toast.LENGTH_LONG).show();
            Toast.makeText(getApplicationContext(),getPass,Toast.LENGTH_LONG).show();

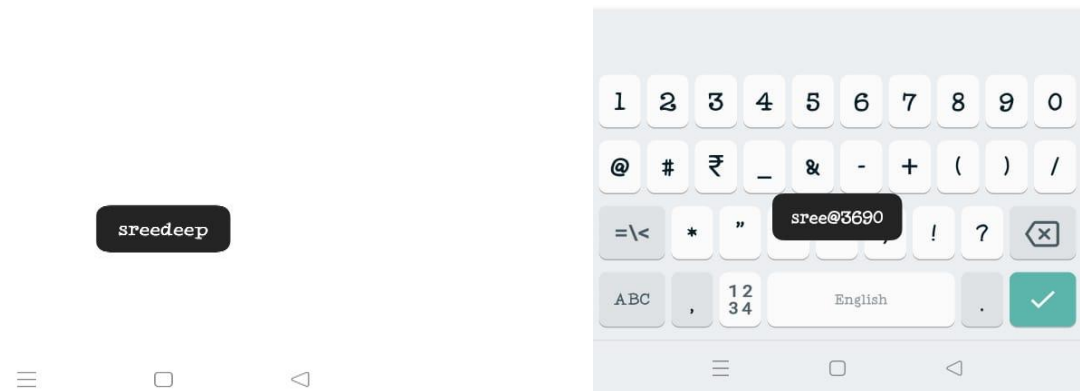
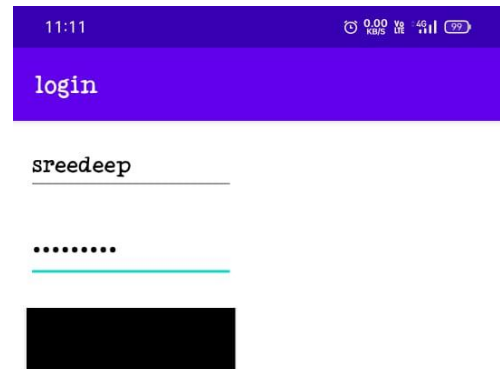
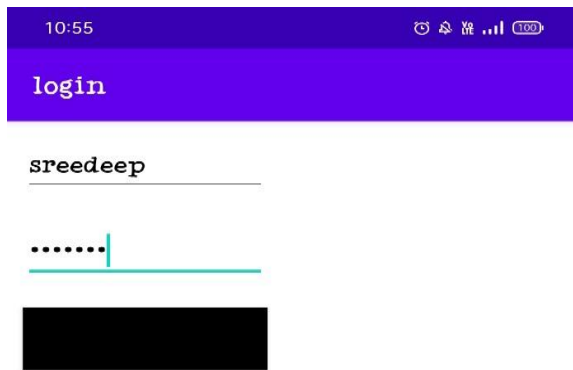
        }

    });

}

}
```

OUTPUT



Result/Observation

Successfully completed the android program and output is obtained.

Viva(5)	Performance(5)	Total(10)

Assessor:

PROGRAM NO:4

Name: P J Sreedeeep	Roll No: 20	Name of Lab: Mobile Application Development Lab	Period:
Class: S3, MCA	Date:	Nature of Lab Work: Practical	Batch: 2021-2023

AIM:

Create Program to Demonstrate Activity Lifecycle.

GUI DESIGN

activity_main.xml

```
<?xml version="1.0" encoding="utf-8"?>
<androidx.constraintlayout.widget.ConstraintLayoutxmlns:android="http://schemas.android.c
om/apk/res/android"
xmlns:app="http://schemas.android.com/apk/res-auto"
xmlns:tools="http://schemas.android.com/tools"
android:layout_width="match_parent"
android:layout_height="match_parent"
tools:context=".MainActivity">
<TextView
    android:layout_width="wrap_content"
    android:layout_height="wrap_content"
    android:text="Activity Lifecycle"
    app:layout_constraintBottom_toBottomOf="parent"
    app:layout_constraintLeft_toLeftOf="parent"
    app:layout_constraintRight_toRightOf="parent"
    app:layout_constraintTop_toTopOf="parent" />
</androidx.constraintlayout.widget.ConstraintLayout>
```

MainActivity.java

```
package com.example.activitylifecycle;
import androidx.appcompat.app.AppCompatActivity;
import android.os.Bundle;
import android.util.Log;
import android.widget.Toast;

public class MainActivity extends AppCompatActivity {
    @Override
    protected void onCreate(Bundle savedInstanceState) {
        super.onCreate(savedInstanceState);
        setContentView(R.layout.activity_main);
        Log.d("Activity_Lifecycle", "onCreate invoked");
        Toast.makeText(MainActivity.this, "Created", Toast.LENGTH_LONG).show();
    }
    @Override
    protected void onStart(){
        super.onStart();
        Log.d("Activity_Lifecycle", "onStart invoked");
        Toast.makeText(MainActivity.this, "Start", Toast.LENGTH_SHORT).show();
    }
    @Override
    protected void onResume(){
        super.onResume();
        Log.d("Activity_Lifecycle", "onResume invoked");
        Toast.makeText(MainActivity.this, "Resume", Toast.LENGTH_LONG).show();
    }
    @Override
    protected void onPause(){
        super.onPause();
        Log.d("Activity_Lifecycle", "onPause invoked");
        Toast.makeText(MainActivity.this, "Pause", Toast.LENGTH_LONG).show();
    }
}
```



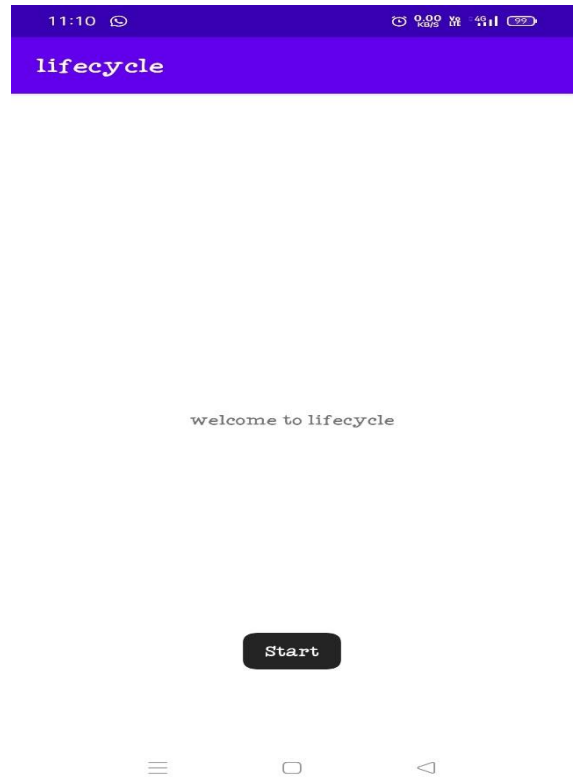
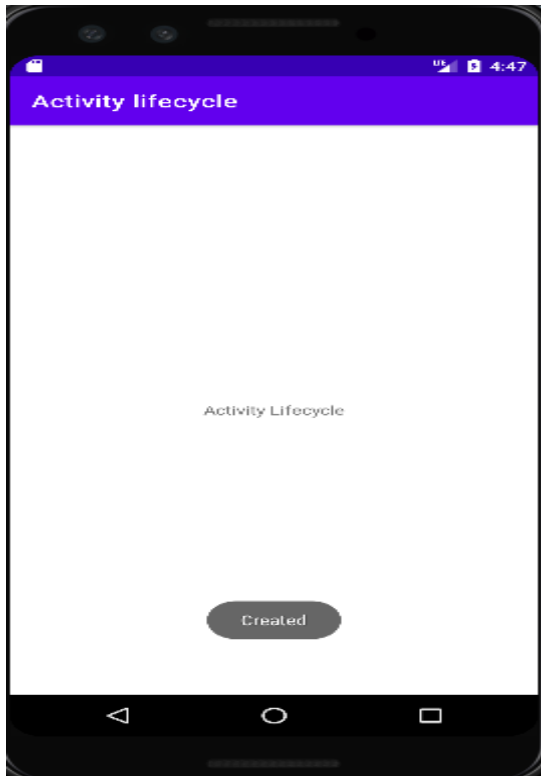
```
}

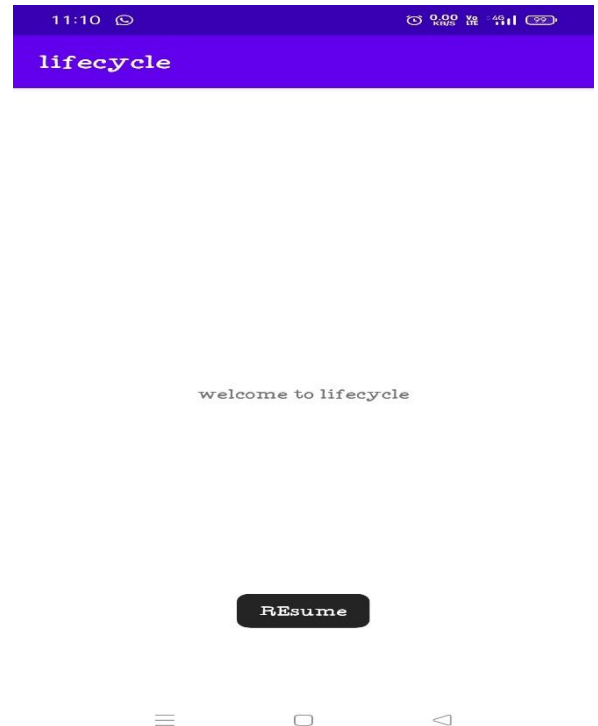

@Override
protected void onStop(){
super.onStop();
    Log.d("Activity_Lifecycle","onStop invoked");
    Toast.makeText(MainActivity.this,"Stop",Toast.LENGTH_LONG).show();
}

@Override
protected void onRestart(){
super.onRestart();
    Log.d("Activity_Lifecycle","onRestart invoked");
    Toast.makeText(MainActivity.this,"Restart",Toast.LENGTH_LONG).show();
}

@Override
protected void onDestroy(){
super.onDestroy();
    Log.d("Activity_Lifecycle","onDestroy invoked");
    Toast.makeText(MainActivity.this,"Destroy",Toast.LENGTH_LONG).show();
}
```

OUTPUT:





Result/Observation

Successfully completed the android program and output is obtained.

Viva(5)	Performance(5)	Total(10)

Assessor:

PROGRAM NO:5

Name: P J Sreedeeep	Roll No: 20	Name of Lab: Mobile Application Development Lab	Period:
Class: S3, MCA	Date:	Nature of Lab Work: Practical	Batch: 2021-2023

AIM:

Create an Android Application for Implementing a Basic Calculator.

GUL DESIGN

activity_main.xml

```
<LinearLayout
    android:layout_height="match_parent"
    android:layout_width="match_parent"
    android:orientation="vertical"
    xmlns:android="http://schemas.android.com/apk/res/android" >

<EditText
    android:layout_width="match_parent"
    android:layout_height="wrap_content"
    android:hint="Enter First Number"
    android:inputType="number"
    android:id="@+id/fno"
    android:layout_margin="10dp"
    android:textColor="@color/black"/>

<EditText
    android:layout_width="match_parent"
    android:layout_height="wrap_content"
    android:hint="Enter Second Number"
    android:inputType="number"
    android:id="@+id/sno"
    android:layout_margin="10dp"
    android:textColor="@color/black"/>
```

```
<androidx.appcompat.widget.AppCompatButton
    android:layout_width="match_parent"
    android:layout_height="wrap_content"
    android:text="+"
    android:id="@+id/add"
android:layout_margin="10dp"
    android:textColor="@color/black"/>
```

```
<androidx.appcompat.widget.AppCompatButton
    android:layout_width="match_parent"
    android:layout_height="wrap_content"
    android:text="-"
    android:id="@+id/sub"
android:layout_margin="10dp"
    android:textColor="@color/black"/>
```

```
<androidx.appcompat.widget.AppCompatButton
    android:layout_width="match_parent"
    android:layout_height="wrap_content"
    android:text="/"
    android:id="@+id/div"
android:layout_margin="10dp"
    android:textColor="@color/black"/>
```

```
<androidx.appcompat.widget.AppCompatButton
    android:layout_width="match_parent"
    android:layout_height="wrap_content"
    android:text="*"
    android:id="@+id/multi"
android:layout_margin="10dp"
    android:textColor="@color/black"/>
```

```

<androidx.appcompat.widget.AppCompatButton
    android:layout_width="match_parent"
    android:layout_height="wrap_content"
    android:text="clear"
    android:id="@+id/clear"
android:layout_margin="10dp"
    android:textColor="@color/black"/>

```

```

<EditText
    android:layout_width="match_parent"
    android:layout_height="wrap_content"
    android:text="result:"
    android:id="@+id/res"
android:layout_margin="10dp"
    android:textColor="@color/black"/>
</LinearLayout>

```

MainActivity.java

```

package com.example.calculator;

import androidx.appcompat.app.AppCompatActivity;
import androidx.appcompat.widget.AppCompatButton;
import android.os.Bundle;
import android.view.View;
import android.widget.EditText;
import android.widget.Toast;

public class MainActivity extends AppCompatActivity {
    EditText ed1,ed2,ed3;
    AppCompatButton b1,b2,b3,b4,b5;
    // String getResult;

    @Override
    protected void onCreate(Bundle savedInstanceState) {
        super.onCreate(savedInstanceState);
        setContentView(R.layout.activity_main);
    }
}

```

```

ed1=(EditText) findViewById(R.id.fno);
ed2=(EditText) findViewById(R.id.sno);
ed3=(EditText) findViewById(R.id.res);
b1=(AppCompatActivity) findViewById(R.id.add);
b2=(AppCompatActivity) findViewById(R.id.sub);
b3=(AppCompatActivity) findViewById(R.id.div);
b4=(AppCompatActivity) findViewById(R.id.multi);
b5=(AppCompatActivity) findViewById(R.id.clear);
b1.setOnClickListener(new View.OnClickListener() {
    @Override
    public void onClick(View v) {
if(ed1.getText().length()>0 &&(ed2.getText().length()>0))
        {
            int first=Integer.parseInt(ed1.getText().toString());

            int second=Integer.parseInt(ed2.getText().toString());
            int result=first+second;
            ed3.setText(Integer.toString(result));
        }
    }
});
b2.setOnClickListener(new View.OnClickListener() {
    @Override
    public void onClick(View v) {
        if(ed1.getText().length()>0 &&(ed2.getText().length()>0))
        {
            double first=Double.parseDouble(ed1.getText().toString());
            double second=Double.parseDouble(ed2.getText().toString());
            double result=first-second;
            ed3.setText(Double.toString(result));
        }

    }
});

```

```

b3.setOnClickListener(new View.OnClickListener() {
    @Override
    public void onClick(View v) {
        if(ed1.getText().length()>0 &&(ed2.getText().length()>0))
        {
            double first=Double.parseDouble(ed1.getText().toString());
            double second=Double.parseDouble(ed2.getText().toString());
            double result=first/second;
            ed3.setText(Double.toString(result));
        }

    }
});

b4.setOnClickListener(new View.OnClickListener() {
    @Override
    public void onClick(View v) {
        if(ed1.getText().length()>0 &&(ed2.getText().length()>0))
        {
            double first=Double.parseDouble(ed1.getText().toString());
            double second=Double.parseDouble(ed2.getText().toString());
            double result=first*second;
            ed3.setText(Double.toString(result));
        }

    }
});

b5.setOnClickListener(new View.OnClickListener() {
    @Override
    public void onClick(View v) {
        ed1.setText("");
        ed2.setText("");
        ed3.setText("");
    }
});

```

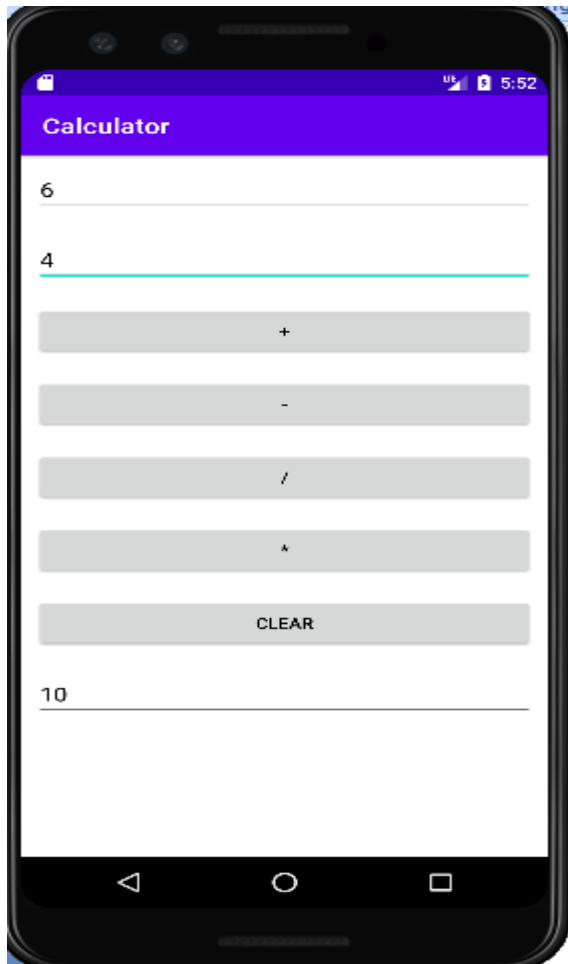


```

    }
    }); }
}

```

OUTPUT



Result/Observation

Successfully completed the android program and output is obtained.

Viva(5)	Performance(5)	Total(10)

Assessor:

PROGRAM – 6

Name: P J Sreedeeep	Roll No: 20	Name of Lab: Mobile Application Development Lab	Period:
Class: S3, MCA	Date:	Nature of Lab Work: Practical	Batch: 2021-2023

AIM

Android Program To Implement Validations on Various UI Controls

GUI DESIGN

activity_main.xml

```
<?xml version="1.0" encoding="utf-8"?>

<LinearLayout

    xmlns:android="http://schemas.android.com/apk/res/android"
    xmlns:tools="http://schemas.android.com/tools"
    android:layout_width="match_parent"
    android:layout_height="match_parent"
    android:orientation="vertical"
    tools:context=".MainActivity"
    tools:ignore="HardcodedText">

    <EditText

        android:id="@+id/firstName"
        android:layout_width="match_parent"
        android:layout_height="wrap_content"
        android:layout_marginStart="16dp"
        android:layout_marginTop="16dp"
        android:layout_marginEnd="16dp"
        android:hint="First Name"
        android:inputType="text" />

    <EditText

        android:id="@+id/lastName"
```

```

        android:layout_width="match_parent"
        android:layout_height="wrap_content"
        android:layout_marginStart="16dp"
        android:layout_marginTop="16dp"
        android:layout_marginEnd="16dp"
        android:hint="Last Name"
        android:inputType="text" />
<EditText
    android:id="@+id/email"
    android:layout_width="match_parent"
    android:layout_height="wrap_content"
    android:layout_marginStart="16dp"
    android:layout_marginTop="16dp"
    android:layout_marginEnd="16dp"
    android:hint="Email"
    android:inputType="textEmailAddress" />
<EditText
    android:id="@+id/password"
    android:layout_width="match_parent"
    android:layout_height="wrap_content"
    android:layout_marginStart="16dp"
    android:layout_marginTop="16dp"
    android:layout_marginEnd="16dp"
    android:hint="Password"
    android:inputType="textPassword" />

<LinearLayout
    android:layout_width="match_parent"
    android:layout_height="wrap_content"
    android:layout_marginTop="8dp"

```

```

        android:gravity="end"
        android:orientation="horizontal">
<Button
    android:id="@+id/cancelButton"
    style="@style/Widget.AppCompat.Button.Borderless"
    android:layout_width="wrap_content"
    android:layout_height="wrap_content"
    android:layout_marginEnd="4dp"
    android:text="CANCEL"
    android:textColor="@color/design_default_color_primary" />
<Button
    android:id="@+id/proceedButton"
    android:layout_width="wrap_content"
    android:layout_height="wrap_content"
    android:layout_marginEnd="16dp"
    android:backgroundTint="@color/design_default_color_primary"
    android:text="PROCEED"
    android:textColor="@android:color/white"
    tools:ignore="ButtonStyle" />
</LinearLayout>
</LinearLayout>

```

activity_main2.xml

```

<RelativeLayout
    xmlns:android="http://schemas.android.com/apk/res/android"
    xmlns:tools="http://schemas.android.com/tools"
    android:layout_width="match_parent"
    android:layout_height="match_parent"
    tools:context=".MainActivity2"
    tools:ignore="HardcodedText">

```

```
<TextView
    android:layout_width="wrap_content"
    android:layout_height="wrap_content"
    android:layout_centerInParent="true"
    android:text="ACTIVITY 2"
    android:textSize="18sp" />
</RelativeLayout>
```

MainActivity.java

```
package com.example.ui;

import androidx.appcompat.app.AppCompatActivity;
import android.content.Intent;
import android.os.Bundle;
import android.view.View;
import android.widget.Button;
import android.widget.EditText;

public class MainActivity extends AppCompatActivity {

    Button bCancel, bProceed;
    EditText etFirstName, etLastName, etEmail, etPassword;

    boolean isAllFieldsChecked=false;

    @Override
    protected void onCreate(Bundle savedInstanceState) {
        super.onCreate(savedInstanceState);
        setContentView(R.layout.activity_main);
        bProceed = findViewById(R.id.proceedButton);
        bCancel = findViewById(R.id.cancelButton);
```

```

etFirstName = findViewById(R.id.firstName);
etLastName = findViewById(R.id.lastName);
etEmail = findViewById(R.id.email);
etPassword = findViewById(R.id.password);

bProceed.setOnClickListener(new View.OnClickListener() {
    @Override
    public void onClick(View v) {
        isAllFieldsChecked=isAllFieldsCheckedCheckAllFields();
        if (isAllFieldsChecked) {
            Intent i = new Intent(MainActivity.this, MainActivity2.class);
            startActivity(i);
        }
    }
});

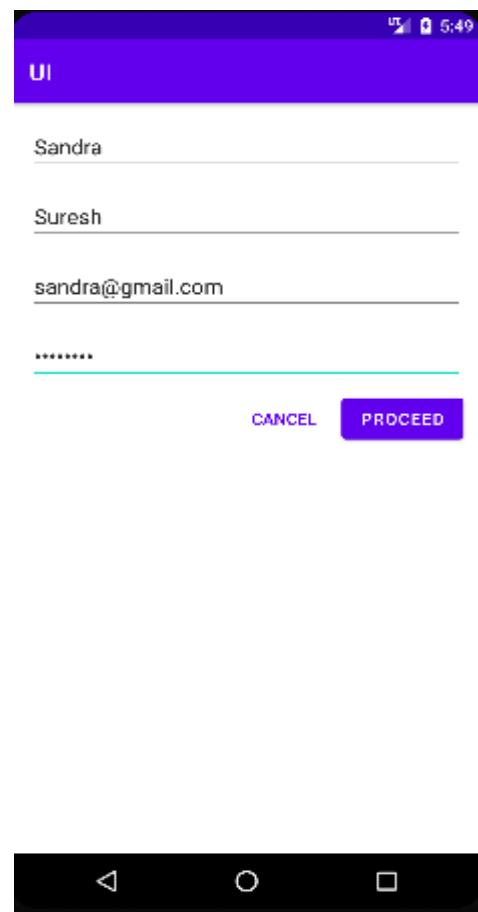
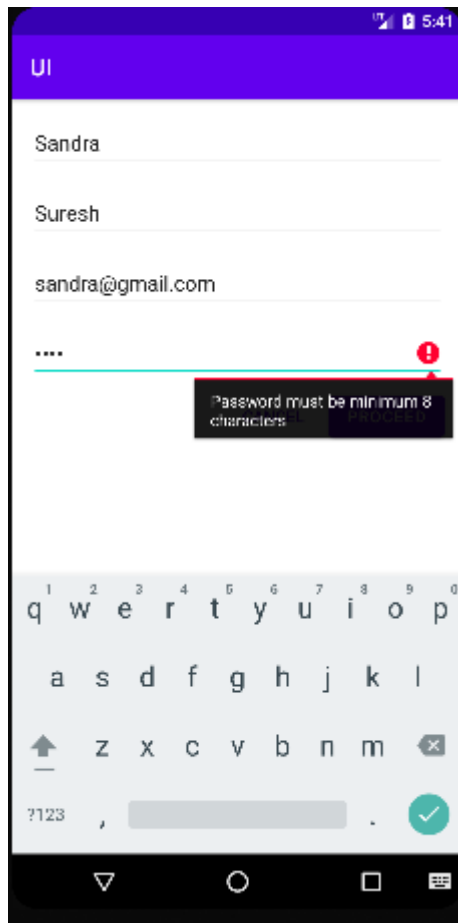
bCancel.setOnClickListener(new View.OnClickListener() {
    @Override
    public void onClick(View v) {
        MainActivity.this.finish();
        System.exit(0);
    }
});
}

private boolean isAllFieldsCheckedCheckAllFields() {
    if (etFirstName.length() == 0) {
        etFirstName.setError("This field is required");
        return false;
    }
    if (etLastName.length() == 0) {
        etLastName.setError("This field is required");
    }
}

```

```
        return false;
    }
    if (etEmail.length() == 0) {
        etEmail.setError("Email is required");
        return false;
    }
    if (etPassword.length() == 0) {
        etPassword.setError("Password is required");
        return false;
    } else if (etPassword.length() < 8) {
        etPassword.setError("Password must be minimum 8 characters");
        return false;
    }
    return true;
}
}
```

Output





Result/Observation

Successfully completed the android program and output is obtained.

Viva(5)	Performance(5)	Total(10)

Assessor:

CO2 PROGRAMS

PROGRAM –7

Name: P J Sreedeeep	Roll No: 20	Name of Lab: Mobile Application Development Lab	Period:
Class: S3, MCA	Date:	Nature of Lab Work: Practical	Batch: 2021-2023

AIM

Android to Demonstrate The Use of Implicit Intent

GUI DESIGN

activity_main.xml

```
<?xml version="1.0" encoding="utf-8"?>

<androidx.constraintlayout.widget.ConstraintLayout
xmlns:android="http://schemas.android.com/apk/res/android"

    xmlns:app="http://schemas.android.com/apk/res-auto"

    xmlns:tools="http://schemas.android.com/tools"

    android:layout_width="match_parent"

    android:layout_height="match_parent"

    tools:context=".MainActivity">

    <EditText

        android:id="@+id/editText"

        android:layout_width="match_parent"

        android:layout_height="wrap_content"

        app:layout_constraintBottom_toBottomOf="parent"

        app:layout_constraintEnd_toEndOf="parent"

        app:layout_constraintStart_toStartOf="parent"

        app:layout_constraintTop_toTopOf="parent" />
```

```

<Button

    android:id="@+id/btn"

    android:text="Search"

    android:onClick="search"

    android:layout_width="wrap_content"

    android:layout_height="wrap_content"

    app:layout_constraintBottom_toBottomOf="parent"

    app:layout_constraintEnd_toEndOf="parent"

    app:layout_constraintStart_toStartOf="parent"

    app:layout_constraintTop_toBottomOf="@+id/editText" />

</androidx.constraintlayout.widget.ConstraintLayout>

```

Mainactivity Java. File

```

import androidx.appcompat.app.AppCompatActivity;
import android.content.Intent;
import android.net.Uri;
import android.os.Bundle;
import android.view.View;
import android.widget.Button;
import android.widget.EditText;

public class MainActivity extends AppCompatActivity {

    @Override

    protected void onCreate(Bundle savedInstanceState) {

        EditText editText;

        Button button;

```

```

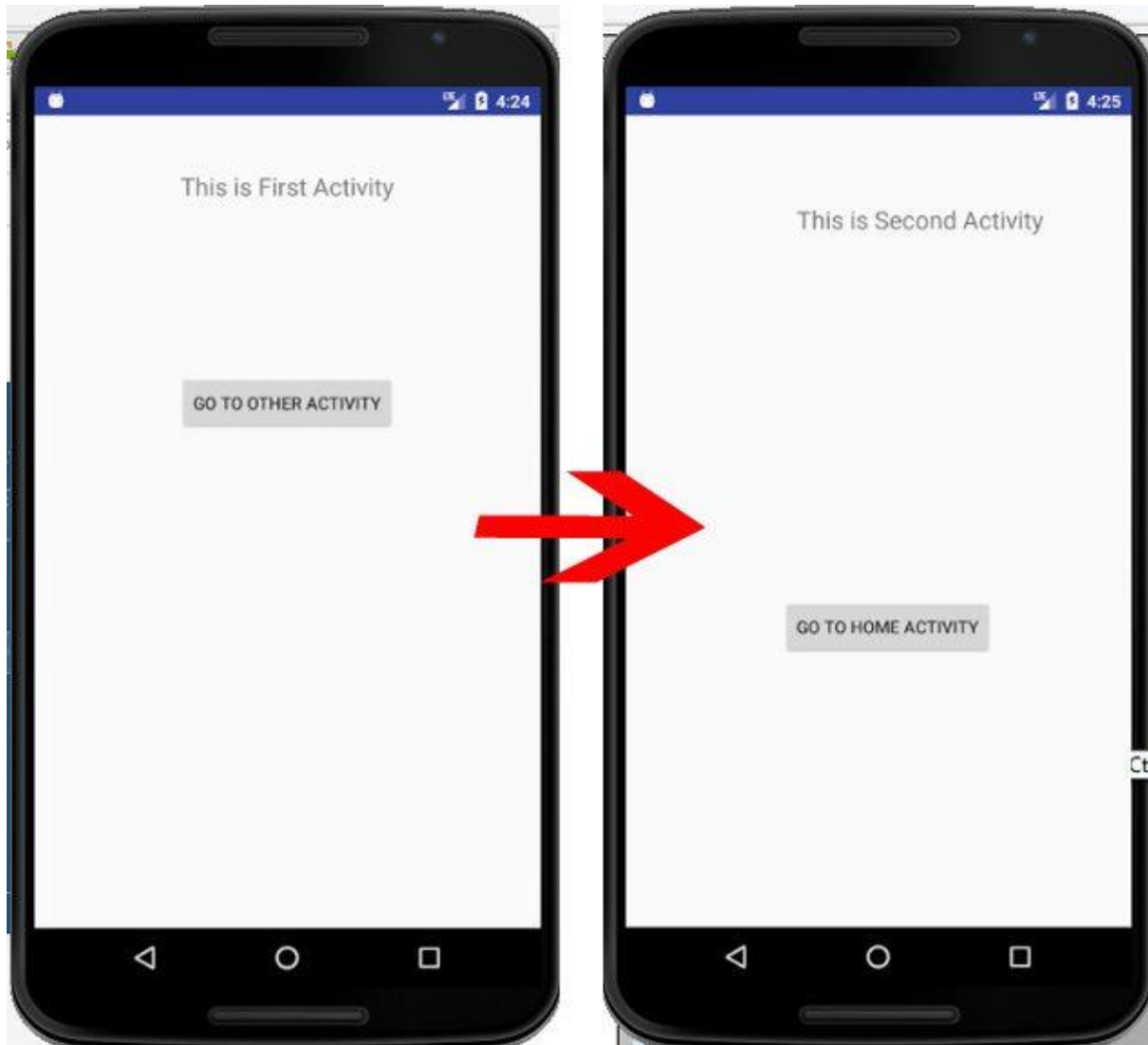
        super.onCreate(savedInstanceState);
        setContentView(R.layout.activity_main);

        button = findViewById(R.id.btn);
        editText = (EditText) findViewById(R.id.editText);

        button.setOnClickListener(new View.OnClickListener() {
            @Override
            public void onClick(View view) {
                String url=editText.getText().toString();
                Intent intent = new Intent(Intent.ACTION_VIEW,
Uri.parse(url));
                startActivity(intent);
            }
        });
    }
}

```

OUTPUT



Result/Observation

Successfully completed the android program and output is obtained.

Viva(5)	Performance(5)	Total(10)

Assessor:

PROGRAM –8

Name: P J Sreedeeep	Roll No: 20	Name of Lab: Mobile Application Development Lab	Period:
Class: S3, MCA	Date:	Nature of Lab Work: Practical	Batch: 2021-2023

AIM

Android Program To Demonstrate Explicit Intent.

GUI DESIGN

activity_main.xml

```
<?xml version="1.0" encoding="utf-8"?>
<androidx.constraintlayout.widget.ConstraintLayout
xmlns:android="http://schemas.android.com/apk/res/android"
    xmlns:app="http://schemas.android.com/apk/res-auto"
    xmlns:tools="http://schemas.android.com/tools"
    android:layout_width="match_parent"
    android:layout_height="match_parent"
    tools:context=".MainActivity">

    <TextView
        android:id="@+id/editText"
        android:layout_width="match_parent"
        android:layout_height="wrap_content"
        android:text="Welcome to Home Screen"
        android:textAlignment="center"
        android:textSize="28sp"
        app:layout_constraintBottom_toBottomOf="parent"
        app:layout_constraintEnd_toEndOf="parent"
        app:layout_constraintHorizontal_bias="0.0"
        app:layout_constraintStart_toStartOf="parent"
        app:layout_constraintTop_toTopOf="parent" />

    <Button
        android:id="@+id/btn1"
        android:text="Go to News Screen"
        android:onClick="newsScreen"
        android:layout_width="wrap_content"
        android:layout_height="wrap_content"
        app:layout_constraintBottom_toBottomOf="parent"
        app:layout_constraintEnd_toEndOf="parent"
        app:layout_constraintStart_toStartOf="parent"
```

```
        app:layout_constraintTop_toBottomOf="@+id/editText" />
</androidx.constraintlayout.widget.ConstraintLayout>
```

MainActivity.java

```
package com.example.intent;
import androidx.appcompat.app.AppCompatActivity;
import android.os.Bundle;
import android.content.Intent;
import android.view.View;

public class MainActivity extends AppCompatActivity {

    @Override
    protected void onCreate(Bundle savedInstanceState) {
        super.onCreate(savedInstanceState);
        setContentView(R.layout.activity_main);
    }

    public void newsScreen(View view) {
        Intent i = new Intent(getApplicationContext(), MainActivity2.class);
        startActivity(i);
    }
}
```

activity_main2.xml

```
<?xml version="1.0" encoding="utf-8"?>
<androidx.constraintlayout.widget.ConstraintLayout
xmlns:android="http://schemas.android.com/apk/res/android"
xmlns:app="http://schemas.android.com/apk/res-auto"
xmlns:tools="http://schemas.android.com/tools"
android:layout_width="match_parent"
android:layout_height="match_parent"
tools:context=".MainActivity2">

    <TextView
        android:id="@+id/editText"
        android:layout_width="match_parent"
        android:layout_height="wrap_content"
        android:text="Welcome to GFG News Screen"
        android:textAlignment="center"
```



```

        android:textSize="28sp"
        app:layout_constraintBottom_toBottomOf="parent"
        app:layout_constraintEnd_toEndOf="parent"
        app:layout_constraintHorizontal_bias="0.0"
        app:layout_constraintStart_toStartOf="parent"
        app:layout_constraintTop_toTopOf="parent" />

<Button
    android:id="@+id/btn2"
    android:text="Go to Home Screen"
    android:onClick="homeScreen"
    android:layout_width="wrap_content"
    android:layout_height="wrap_content"
    app:layout_constraintBottom_toBottomOf="parent"
    app:layout_constraintEnd_toEndOf="parent"
    app:layout_constraintStart_toStartOf="parent"
    app:layout_constraintTop_toBottomOf="@+id/editText" />
</androidx.constraintlayout.widget.ConstraintLayout>

```

Main Activity2.java

```

package com.example.intent;
import androidx.appcompat.app.AppCompatActivity;
import android.content.Intent;
import android.os.Bundle;
import android.view.View;

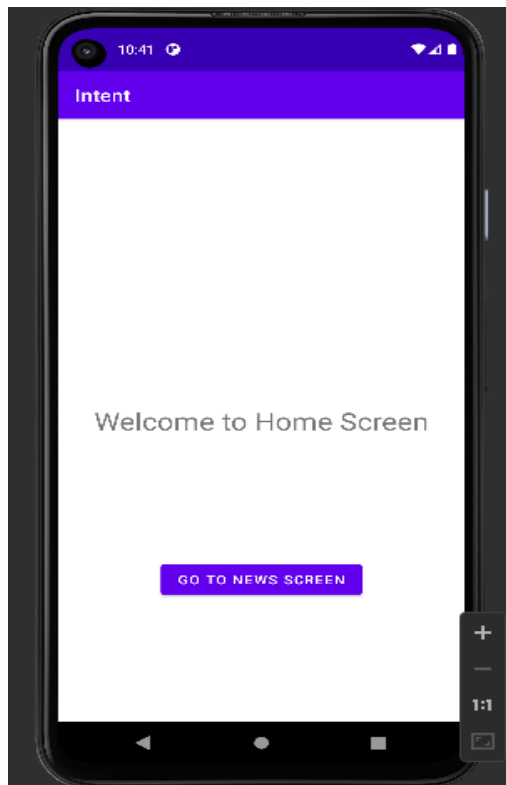
public class MainActivity2 extends AppCompatActivity {

    @Override
    protected void onCreate(Bundle savedInstanceState) {
        super.onCreate(savedInstanceState);
        setContentView(R.layout.activity_main2);
    }

    public void homeScreen(View view) {
        Intent i = new Intent(getApplicationContext(), MainActivity.class);
        startActivity(i);
    }
}

```

OUTPUT



Result/Observation

Successfully completed the android program and output is obtained.

Viva(5)	Performance(5)	Total(10)

Assessor:

PROGRAM –9

Name: P J Sreedeeep	Roll No: 20	Name of Lab: Mobile Application Development Lab	Period:
Class: S3, MCA	Date:	Nature of Lab Work: Practical	Batch: 2021-2023

AIM

Create a Facebook Page using RelativeLayout; set properties using .xml file.

GUI DESIGN

activity_main.xml:

```
<LinearLayout android:layout_width="match_parent" android:layout_height="match_parent"
    android:orientation="vertical"
    xmlns:android="http://schemas.android.com/apk/res/android">

    <ImageView
        android:layout_width="80dp"
        android:layout_height="80dp"
        android:layout_gravity="center"
        android:layout_marginTop="80dp"
        android:src="@drawable/fb_logo"
    />

    <EditText
        android:layout_width="match_parent"
        android:layout_height="wrap_content"
        android:layout_marginLeft="20dp"
        android:layout_marginTop="80dp"
        android:layout_marginRight="20dp"
        android:backgroundTint="#d3d3d3"
        android:hint="Username or Email"
        android:inputType="textEmailAddress"
        android:maxLines="1"
        android:padding="10dp"
        android:textColor="#ffffff"
        android:textColorHint="#d3d3d3"/>

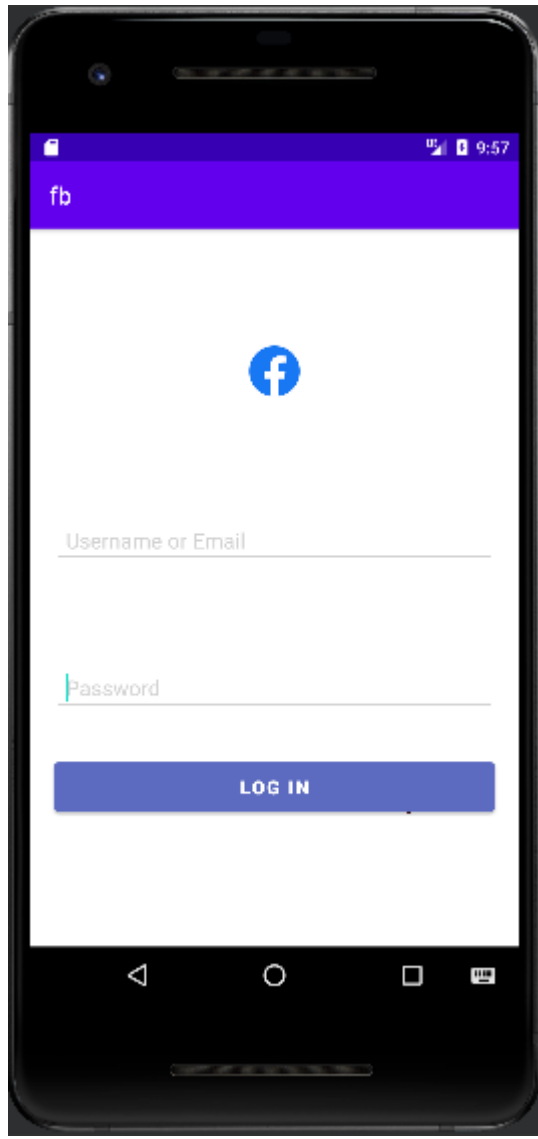
    <EditText
        android:layout_width="match_parent"
        android:layout_height="wrap_content"
        android:layout_marginLeft="20dp"
        android:layout_marginTop="80dp"
        android:layout_marginRight="20dp"
        android:backgroundTint="#d3d3d3"
        android:hint="Password"
        android:inputType="textPassword"
        android:maxLines="1"
        android:padding="10dp"
```

```

        android:textColor="#ffffff"
        android:textColorHint="#d3d3d3"/>
<Button
    android:layout_width="match_parent"
    android:layout_height="wrap_content"
    android:id="@+id/btnlogin"
    android:layout_marginLeft="20dp"
    android:layout_marginTop="35dp"
    android:layout_marginRight="20dp"
    android:backgroundTint="#5c6bc0"
    android:padding="10dp"
    android:text="Log In"
    android:textColor="#ffffff"
    android:textSize="16sp"
    android:textStyle="bold"/>
<RelativeLayout
    android:layout_width="match_parent"
    android:layout_height="wrap_content">
    <LinearLayout
        android:layout_width="match_parent"
        android:layout_height="wrap_content"
        android:layout_alignParentBottom="true"
        android:orientation="vertical">
        <TextView
            android:layout_width="wrap_content"
            android:layout_height="wrap_content"
            android:id="@+id/txtSignUp"
            android:gravity="center_horizontal"
            android:text="Sign up for facebook"
            android:textColor="#ffffff"/>
        <TextView
            android:layout_width="wrap_content"
            android:layout_height="wrap_content"
            android:id="@+id/txtForgotPassword"
            android:layout_gravity="center_horizontal"
            android:layout_marginTop="15dp"
            android:layout_marginBottom="15dp"
            android:text="Forgot Password"
            android:textColor="#ffffff"/>
    </LinearLayout>
</RelativeLayout>

```

OUTPUT



Result/Observation

Successfully completed the android program and output is obtained.

Viva(5)	Performance(5)	Total(10)

Assessor:

CO3
PROGRAMS

PROGRAM 10

Name: P J Sreedeeep	Roll No: 20	Name of Lab: Mobile Application Development Lab	Period:
Class: S3, MCA	Date:	Nature of Lab Work: Practical	Batch: 2021-2023

AIM:

Develop an android application to implement Options Menu

GUI DESIGN

activity_main.xml

```
<?xml version="1.0" encoding="utf-8"?>
<androidx.constraintlayout.widget.ConstraintLayout
xmlns:android="http://schemas.android.com/apk/res/android"
xmlns:app="http://schemas.android.com/apk/res-auto"
xmlns:tools="http://schemas.android.com/tools"
android:layout_width="match_parent"
android:layout_height="match_parent"
tools:context=".MainActivity">
<EditText
    android:id="@+id/popupmenu"
    android:layout_width="wrap_content"
    android:layout_height="wrap_content"
    android:onClick="btnPopup"
    android:hint="Select Item"
    android:editable="false"
    android:gravity="center"
    app:layout_constraintBottom_toBottomOf="parent"
    app:layout_constraintEnd_toEndOf="parent"
    app:layout_constraintStart_toStartOf="parent"
    app:layout_constraintTop_toTopOf="parent" />
</androidx.constraintlayout.widget.ConstraintLayout>
```

MainActivity.java

```
package com.example.menu;

import androidx.annotation.NonNull;
import androidx.appcompat.app.AppCompatActivity;

import android.os.Bundle;
import android.view.Menu;
import android.view.MenuInflater;
import android.view.MenuItem;
import android.view.View;
import android.widget.EditText;
import android.widget.PopupMenu;
import android.widget.Toast;

import java.util.zip.Inflater;

public class MainActivity extends AppCompatActivity {

    Menu myMenu;
    EditText selectItem;

    @Override
    protected void onCreate(Bundle savedInstanceState) {
        super.onCreate(savedInstanceState);
        setContentView(R.layout.activity_main);
    }

    //This function is to create option menu
    @Override
    public boolean onCreateOptionsMenu(Menu menu) {
        MenuInflater inflater = getMenuInflater();
        inflater.inflate(R.menu.main_menu, menu);

        selectItem = (EditText)findViewById(R.id.popupmenu);

        return true;
    }

    //This function is for making the option menu clickable
    @Override
    public boolean onOptionsItemSelected(@NonNull MenuItem item) {
        if (item.getItemId() == R.id.item1)
        {
```



```

        Toast.makeText(this, "Home Selected", Toast.LENGTH_SHORT).show();
    }
    if (item.getItemId() == R.id.item2)
    {
        Toast.makeText(this, "About Selected", Toast.LENGTH_SHORT).show();
    }
    if (item.getItemId() == R.id.item3)
    {
        Toast.makeText(this, "Contact Selected", Toast.LENGTH_SHORT).show();
    }

    return true;
}

//This is for option menu, this function will trigger once the gadget against this
//function is clicked.
public void btnPopup(View view) {
    PopupMenu popup = new PopupMenu(this, view);
    popup.getMenuInflater().inflate(R.menu.main_menu, popup.getMenu());
    popup.show();

    //This function is to make the popup menu clickable
    popup.setOnMenuItemClickListener(new PopupMenu.OnMenuItemClickListener() {
        @Override
        public boolean onMenuItemClick(MenuItem menuItem) {
            if (menuItem.getItemId() == R.id.item1)
            {
                selectItem.setText("Home");
                Toast.makeText(MainActivity.this, "Home Selected",
Toast.LENGTH_SHORT).show();
            }
            if (menuItem.getItemId() == R.id.item2)
            {
                selectItem.setText("About");
                Toast.makeText(MainActivity.this, "About Selected",
Toast.LENGTH_SHORT).show();
            }
            if (menuItem.getItemId() == R.id.item3)
            {
                selectItem.setText("Contact");
                Toast.makeText(MainActivity.this, "Contact Selected",
Toast.LENGTH_SHORT).show();
            }
        }
    });
}

```

```

        return true;
    }
    });
}
}

```

Colors.xml

```

<?xml version="1.0" encoding="utf-8"?>

<resources>
    <color name="colorPrimary">#6200EE</color>
    <color name="colorPrimaryDark">#3700B3</color>
    <color name="colorAccent">#03DAC5</color>
</resources>

```

String.xml

```

<resources>
    <string name="app_name">Menu</string>
</resources>

```

Style.xml

```

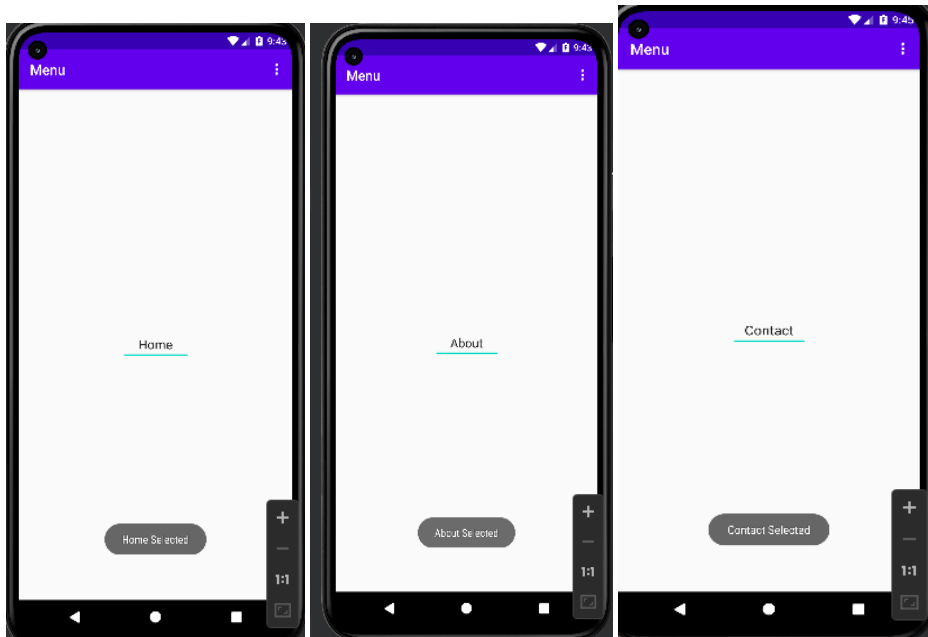
<resources>

    <!-- Base application theme. -->

    <style name="AppTheme" parent="Theme.AppCompat.Light.DarkActionBar">        <!--
    Customize your theme here. -->
        <item name="colorPrimary">@color/colorPrimary</item>
        <item name="colorPrimaryDark">@color/colorPrimaryDark</item>
        <item name="colorAccent">@color/colorAccent</item>
    </style>
</resources>

```

OUTPUT



Result/Observation

Successfully completed the android program and output is obtained.

Viva(5)	Performance(5)	Total(10)

Assessor:

CO4
PROGRAMS

PROGRAM 11

Name: P J Sreedeeep	Roll No: 20	Name of Lab: Mobile Application Development Lab	Period:
Class: S3, MCA	Date:	Nature of Lab Work: Practical	Batch: 2021-2023

AIM:

Android program to demonstrate the working of Alert Box.

GUI DESIGN

activity_main.xml

```
<?xml version="1.0" encoding="utf-8"?>
<RelativeLayout android:layout_width="match_parent"
    android:layout_height="match_parent"
    xmlns:android="http://schemas.android.com/apk/res/android" >

    <Button
        android:layout_width="wrap_content"
        android:layout_height="wrap_content"
        android:text="Show Alert"
        android:id="@+id/getBtn"
        android:layout_marginLeft="150dp"
        android:layout_marginTop="200dp" />

</RelativeLayout>
```

MainActivity.java

```
package com.example.alertbox;

import android.content.DialogInterface;
import android.os.Bundle;
import android.view.View;
import android.widget.Button;
import android.widget.Toast;

import androidx.appcompat.app.AlertDialog;
import androidx.appcompat.app.AppCompatActivity;

public class MainActivity extends AppCompatActivity
{

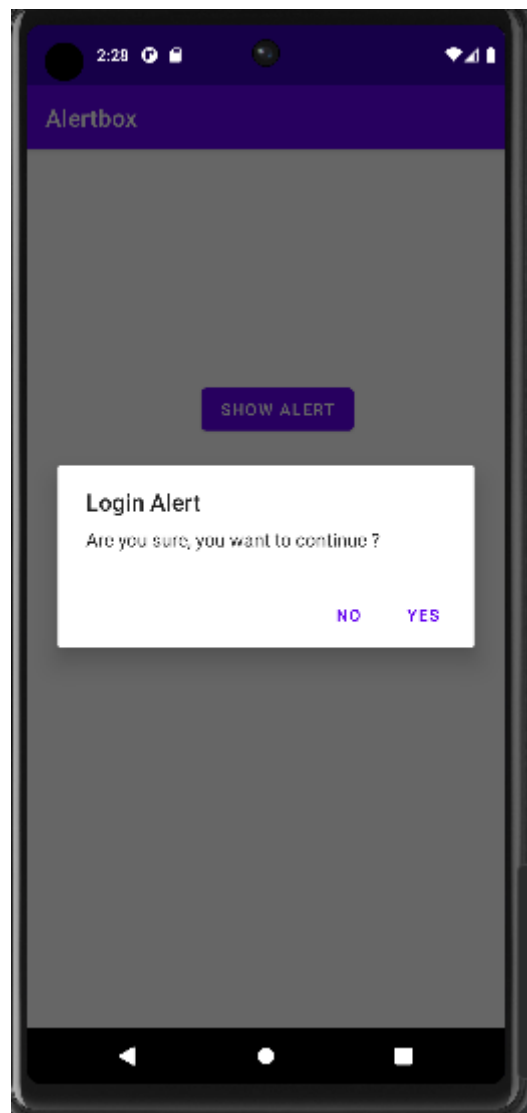
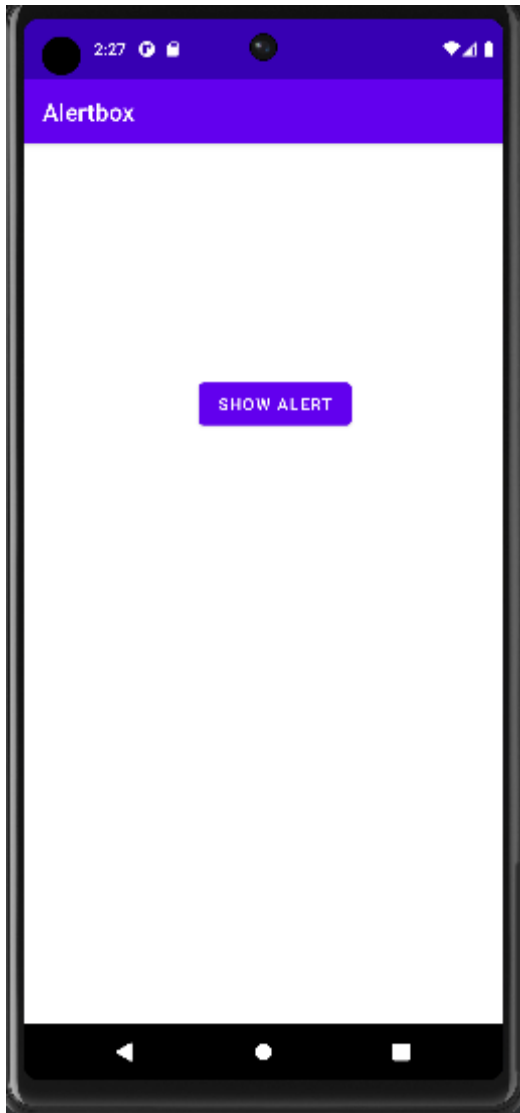
    @Override
    protected void onCreate(Bundle savedInstanceState)
    {
        super.onCreate(savedInstanceState);
```

```

setContentView(R.layout.activity_main);
Button btn=(Button) findViewById(R.id.getBtn);
btn.setOnClickListener(new View.OnClickListener()
{
    @Override
    public void onClick(View v)
    {
        AlertDialog.Builder builder=new AlertDialog.Builder(MainActivity.this);
        builder.setTitle("Login Alert").setMessage("Are you sure, you want to continue ?")
            .setCancelable(false)
            .setPositiveButton("Yes", new DialogInterface.OnClickListener()
            {
                @Override
                public void onClick(DialogInterface dialog, int which)
                {
                    Toast.makeText(MainActivity.this,"Selected Option:
YES",Toast.LENGTH_SHORT).show();
                }
            })
            .setNegativeButton("No",new DialogInterface.OnClickListener()
            {
                @Override
                public void onClick(DialogInterface dialog, int which)
                {
                    Toast.makeText(MainActivity.this,"Selected Option:
No",Toast.LENGTH_SHORT).show();
                }
            });
        AlertDialog dialog=builder.create();
        dialog.show();
    }
});
}
}

```

OUTPUT



Result/Observation

Successfully completed the android program and output is obtained.

Viva(5)	Performance(5)	Total(10)

Assessor:

PROGRAM 12

Name: P J Sreedeeep	Roll No: 20	Name of Lab: Mobile Application Development Lab	Period:
Class: S3, MCA	Date:	Nature of Lab Work: Practical	Batch: 2021-2023

AIM

Android program to implement Spinner

GUI DESIGN

activity_main.xml

```
<?xml version="1.0" encoding="utf-8"?>
<RelativeLayout xmlns:android="http://schemas.android.com/apk/res/android"
    android:layout_width="match_parent" android:layout_height="match_parent">
    <TextView
        android:id="@+id/txtVw"
        android:layout_width="wrap_content"
        android:layout_height="wrap_content"
        android:layout_marginLeft="50dp"
        android:layout_marginTop="150dp"
        android:text="Select User:"
        android:textStyle="bold"
        android:textSize="15dp" />
    <Spinner
        android:id="@+id/spinner1"
        android:layout_width="wrap_content"
        android:layout_height="wrap_content"
        android:layout_alignBottom="@+id/txtVw"
        android:layout_toRightOf="@+id/txtVw" />
```


MainActivity.java

```
package com.example.spin;

import androidx.appcompat.app.AppCompatActivity;

import android.os.Bundle;
import android.view.View;
import android.widget.AdapterView;
import android.widget.AdapterView.OnItemClickListener;
import android.widget.ArrayAdapter;
import android.widget.Spinner;
import android.widget.Toast;

public class MainActivity extends AppCompatActivity implements
    AdapterView.OnItemClickListener {

    String[] users = { "Prasanth AV", "Sandra Suresh", "Nithin Andrews", "Akhila Aravind",
        "Gayathri" };

    @Override

    protected void onCreate(Bundle savedInstanceState) {
        super.onCreate(savedInstanceState);
        setContentView(R.layout.activity_main);

        Spinner spin = (Spinner) findViewById(R.id.spinner1);

        ArrayAdapter<String> adapter = new ArrayAdapter<String>(this,
            android.R.layout.simple_spinner_item, users);

        adapter.setDropDownViewResource(android.R.layout.simple_spinner_dropdown_item);
        spin.setAdapter(adapter);
        spin.setOnItemSelectedListener(this);
    }

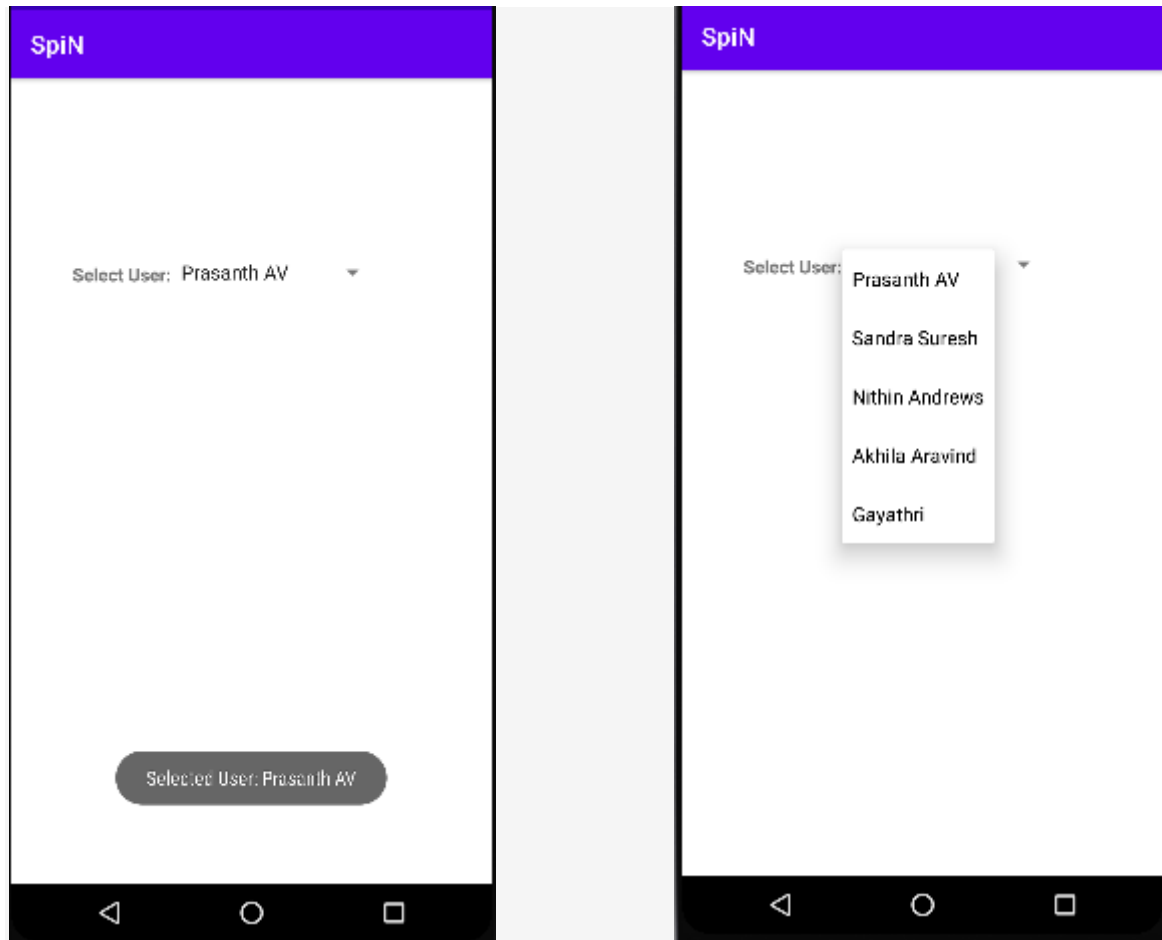
    @Override

    public void onItemClick(AdapterView<?> arg0, View arg1, int position, long id) {
```

```
        Toast.makeText(getApplicationContext(), "Selected User: "+users[position]
,Toast.LENGTH_LONG).show();
    }

    @Override
    public void onNothingSelected(AdapterView<?> arg0) {
        // TODO - Custom Code
    }
```

Output



Result/Observation

Successfully completed the android program and output is obtained.

Viva(5)	Performance(5)	Total(10)

Assessor:

PROGRAM 13

Name: P J Sreedeeep	Roll No: 20	Name of Lab: Mobile Application Development Lab	Period:
Class: S3, MCA	Date:	Nature of Lab Work: Practical	Batch: 2021-2023

AIM

Android program to apply themes via code and manifest file

GUI DESIGN

Themes.xml

```
<resources xmlns:tools="http://schemas.android.com/tools">
    <!-- Base application theme. -->
    <style name="Theme.Theme"
parent="Theme.MaterialComponents.DayNight.DarkActionBar">
        <!-- Primary brand color. -->
        <item name="colorPrimary">@color/design_default_color_primary</item>
        <item
name="colorPrimaryVariant">@color/design_default_color_primary_dark</item>
        <item name="colorOnPrimary">@color/white</item>
    </style>
    <!-- Secondary brand color. -->
    <style name="TextviewStyle" parent="@android:style/Widget.TextView">
        <item name="android:layout_width">wrap_content</item>
        <item name="android:layout_height">wrap_content</item>
        <item name="android:layout_marginLeft">100dp</item>
        <item name="android:layout_marginTop">10dp</item>
        <item name="android:textColor">#86AD33</item>
        <item name="android:textStyle">bold</item>
        <item name="android:textSize">20dp</item>
    </style>
    <style name="ButtonStyle" parent="@android:style/Widget.Button">
        <item name="android:layout_width">200dp</item>
        <item name="android:layout_height">wrap_content</item>
        <item name="android:layout_marginLeft">100dp</item>
        <item name="android:layout_marginTop">10dp</item>
        <item name="android:textColor">#FFFFFF</item>
        <item name="android:background">#F1511B</item>
        <item name="android:textStyle">bold</item>
        <item name="android:textSize">15dp</item>

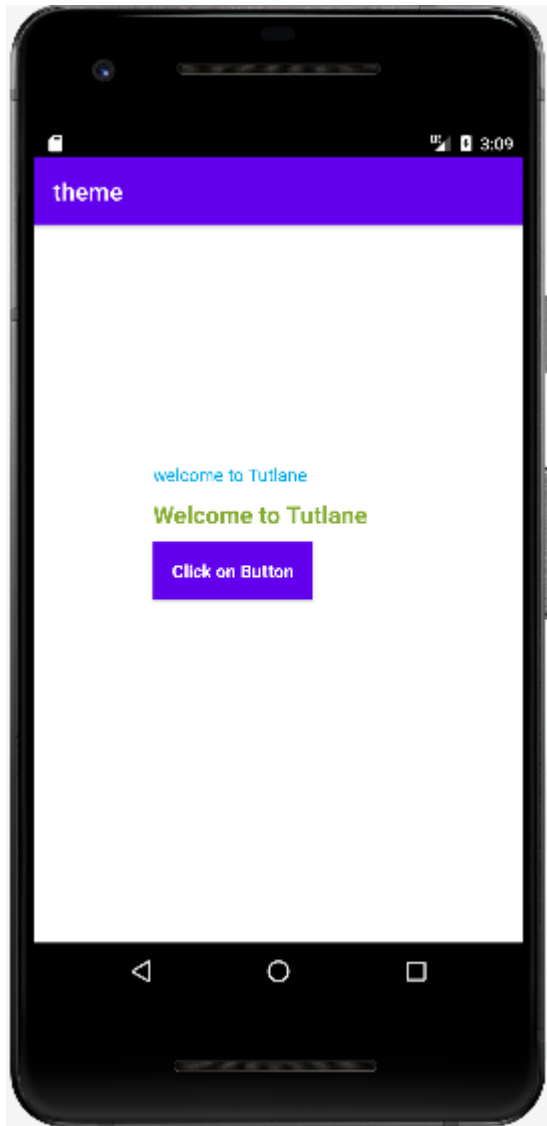
    </style>
    <string name="wlcmmsg">welcome to Tutlane</string>
</resources>
```

activity main.xml

```
<LinearLayout android:layout_width="match_parent"
    android:layout_height="match_parent"
    android:orientation="vertical"
    xmlns:android="http://schemas.android.com/apk/res/android" >
    <TextView
        android:layout_width="wrap_content"
        android:layout_height="wrap_content"
        android:id="@+id/TextView1"
        android:layout_marginLeft="100dp"
        android:layout_marginTop="200dp"
        android:textColor="#00ADEF"
        android:textSize="15dp"
        android:text="@string/wlcmsg">
    </TextView>
    <TextView
        android:id="@+id/TextView2"
        style="@style/TextviewStyle"
        android:text="Welcome to Tutlane"/>
    <Button
        android:layout_width="wrap_content"
        android:layout_height="wrap_content"
        android:id="@+id/btnShow"
        android:text="Click on Button"
        style="@style/ButtonStyle"/>

</LinearLayout>
```

Output:



Result/Observation

Successfully completed the android program and output is obtained.

Viva(5)	Performance(5)	Total(10)

Assessor:

PROGRAM 14

Name: P J Sreedeeep	Roll No: 20	Name of Lab: Mobile Application Development Lab	Period:
Class: S3, MCA	Date:	Nature of Lab Work: Practical	Batch: 2021-2023

AIM:

Create an android application performs CRUD operations in android SQLite

File.xml

```
<?xml version="1.0" encoding="utf-8"?>
<AbsoluteLayout xmlns:android="http://schemas.android.com/apk/res/android"
    android:layout_width="match_parent"
    android:layout_height="match_parent">
    <TextView
        android:layout_width="wrap_content"
        android:layout_height="wrap_content"
        android:layout_x="50dp"
        android:layout_y="20dp"
        android:text="Student Details"
        android:textSize="30sp" />

    <TextView
        android:layout_width="wrap_content"
        android:layout_height="wrap_content"
        android:layout_x="20dp"
        android:layout_y="110dp"
        android:text="Enter Rollno:"
        android:textSize="20sp" />

    <EditText
        android:id="@+id/Rollno"
        android:layout_width="150dp"
        android:layout_height="wrap_content"
        android:layout_x="175dp"
        android:layout_y="100dp"
        android:inputType="number"
        android:textSize="20sp" />

    <TextView
        android:layout_width="wrap_content"
        android:layout_height="wrap_content"
        android:layout_x="20dp"
        android:layout_y="160dp"
        android:text="Enter Name:"
        android:textSize="20sp" />
```

```
<EditText
    android:id="@+id/Name"
    android:layout_width="150dp"
    android:layout_height="wrap_content"
    android:layout_x="175dp"
    android:layout_y="150dp"
    android:inputType="text"
    android:textSize="20sp" />
```

```
<TextView
    android:layout_width="wrap_content"
    android:layout_height="wrap_content"
    android:layout_x="20dp"
    android:layout_y="210dp"
    android:text="Enter Marks:"
    android:textSize="20sp" />
```

```
<EditText
    android:id="@+id/Marks"
    android:layout_width="150dp"
    android:layout_height="wrap_content"
    android:layout_x="175dp"
    android:layout_y="200dp"
    android:inputType="number"
    android:textSize="20sp" />
```

```
<Button
    android:id="@+id/Insert"
    android:layout_width="150dp"
    android:layout_height="wrap_content"
    android:layout_x="25dp"
    android:layout_y="300dp"
    android:text="Insert"
    android:textSize="30dp" />
```

```
<Button
    android:id="@+id/Delete"
    android:layout_width="150dp"
    android:layout_height="wrap_content"
    android:layout_x="200dp"
    android:layout_y="300dp"
    android:text="Delete"
    android:textSize="30dp" />
```

```
<Button
    android:id="@+id/Update"
    android:layout_width="150dp"
    android:layout_height="wrap_content"
    android:layout_x="25dp"
```



```
        android:layout_y="400dp"
        android:text="Update"
        android:textSize="30dp" />
```

```
<Button
    android:id="@+id/View"
    android:layout_width="150dp"
    android:layout_height="wrap_content"
    android:layout_x="200dp"
    android:layout_y="400dp"
    android:text="View"
    android:textSize="30dp" />
```

```
<Button
    android:id="@+id/ViewAll"
    android:layout_width="200dp"
    android:layout_height="wrap_content"
    android:layout_x="100dp"
    android:layout_y="500dp"
    android:text="View All"
    android:textSize="30dp" />
```

```
</AbsoluteLayout>
```

File:java

```
package com.androapp.data;
```

```
import android.app.Activity;
import android.app.AlertDialog.Builder;
import android.content.Context;
import android.database.Cursor;
import android.database.sqlite.SQLiteDatabase;
import android.os.Bundle;
import android.view.View;
import android.view.View.OnClickListener;
import android.widget.Button;
import android.widget.EditText;
```

```
public class MainActivity extends Activity implements OnClickListener
{
    EditText Rollno,Name,Marks;
    Button Insert,Delete,Update,View,ViewAll;
    SQLiteDatabase db;
```

```
@Override
public void onCreate(Bundle savedInstanceState)
{
    super.onCreate(savedInstanceState);
```

```

setContentView(R.layout.activity_main);

Rollno=(EditText)findViewById(R.id.Rollno);
Name=(EditText)findViewById(R.id.Name);
Marks=(EditText)findViewById(R.id.Marks);
Insert=(Button)findViewById(R.id.Insert);
Delete=(Button)findViewById(R.id.Delete);
Update=(Button)findViewById(R.id.Update);
View=(Button)findViewById(R.id.View);
ViewAll=(Button)findViewById(R.id.ViewAll);

Insert.setOnClickListener(this);
Delete.setOnClickListener(this);
Update.setOnClickListener(this);
View.setOnClickListener(this);
ViewAll.setOnClickListener(this);

db=openOrCreateDatabase("StudentDB", Context.MODE_PRIVATE, null);
db.execSQL("CREATE TABLE IF NOT EXISTS student(rollno VARCHAR,name
VARCHAR,marks VARCHAR);");
}
public void onClick(View view)
{
    if(view==Insert)
    {
        if(Rollno.getText().toString().trim().length()==0||
            Name.getText().toString().trim().length()==0||
            Marks.getText().toString().trim().length()==0)
        {
            showMessage("Error", "Please enter all values");
            return;
        }
        db.execSQL("INSERT INTO student
VALUES('"+Rollno.getText()+"','"+Name.getText()+"',
        '"+Marks.getText()+"');");
        showMessage("Success", "Record added");
        clearText();
    }

    if(view==Delete)
    {
        if(Rollno.getText().toString().trim().length()==0)
        {
            showMessage("Error", "Please enter Rollno");
            return;
        }
    }
}

```

```

        Cursor c=db.rawQuery("SELECT * FROM student WHERE
rollno='"+Rollno.getText()+"'", null);
        if(c.moveToFirst())
        {
            db.execSQL("DELETE FROM student WHERE rollno='"+Rollno.getText()+"'");
            showMessage("Success", "Record Deleted");
        }
        else
        {
            showMessage("Error", "Invalid Rollno");
        }
        clearText();
    }

    if(view==Update)
    {

        if(Rollno.getText().toString().trim().length()==0)
        {
            showMessage("Error", "Please enter Rollno");
            return;
        }
        Cursor c=db.rawQuery("SELECT * FROM student WHERE
rollno='"+Rollno.getText()+"'", null);
        if(c.moveToFirst()) {
            db.execSQL("UPDATE student SET name='"+ Name.getText() + "',marks='"+
Marks.getText() +
            "' WHERE rollno='"+Rollno.getText()+"'");
            showMessage("Success", "Record Modified");
        }
        else {
            showMessage("Error", "Invalid Rollno");
        }
        clearText();
    }

    if(view==View)
    {

        if(Rollno.getText().toString().trim().length()==0)
        {
            showMessage("Error", "Please enter Rollno");
            return;
        }
        Cursor c=db.rawQuery("SELECT * FROM student WHERE
rollno='"+Rollno.getText()+"'", null);
        if(c.moveToFirst())
        {
            Name.setText(c.getString(1));
            Marks.setText(c.getString(2));
        }
    }

```

```

    }
    else
    {
        showMessage("Error", "Invalid Rollno");
        clearText();
    }
}

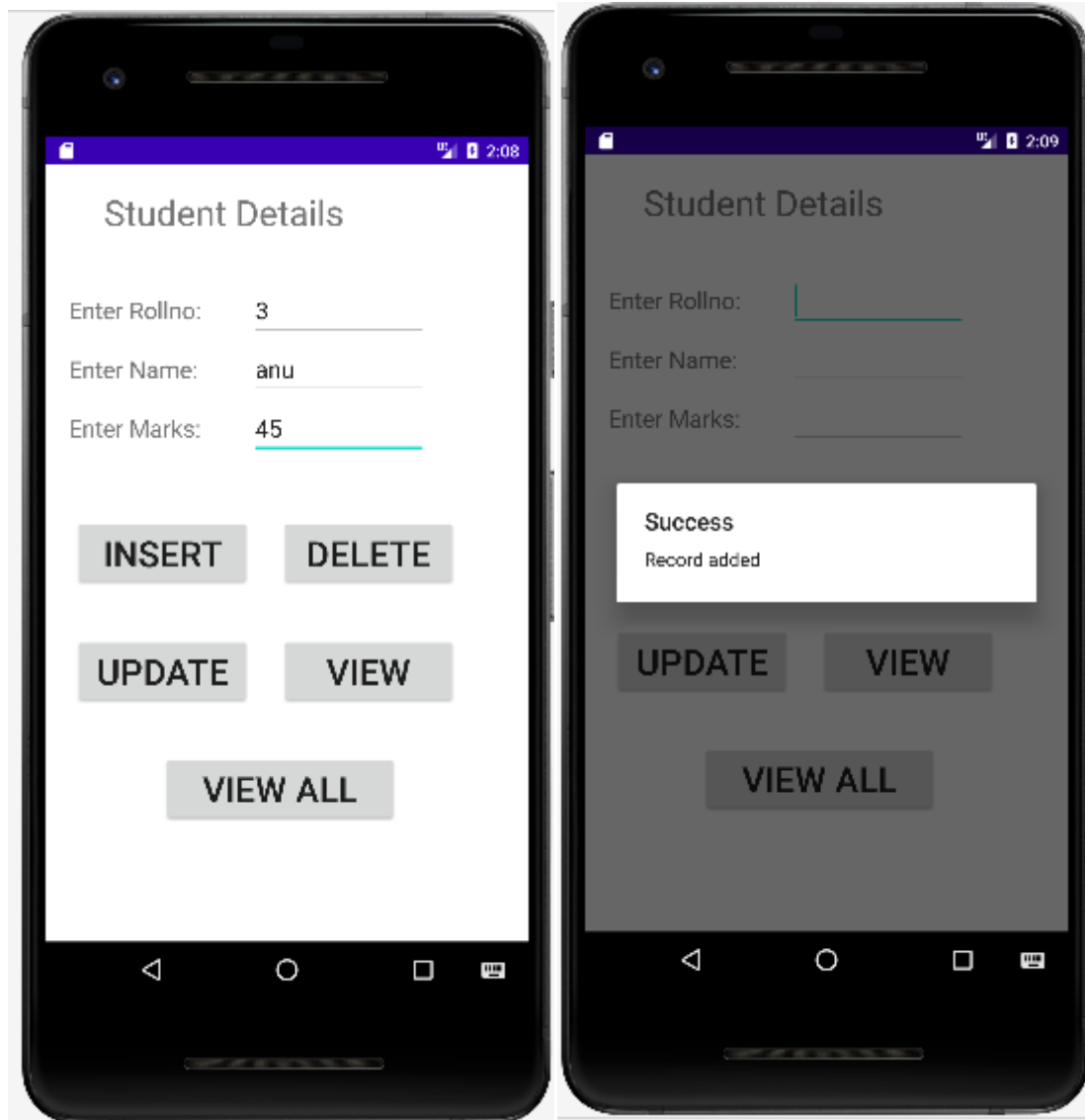
    if(view==ViewAll)
    {
        Cursor c=db.rawQuery("SELECT * FROM student", null);
        if(c.getCount()==0)
        {
            showMessage("Error", "No records found");
            return;
        }
        StringBuffer buffer=new StringBuffer();
        while(c.moveToNext())
        {
            buffer.append("Rollno: "+c.getString(0)+"\n");
            buffer.append("Name: "+c.getString(1)+"\n");
            buffer.append("Marks: "+c.getString(2)+"\n\n");
        }
        showMessage("Student Details", buffer.toString());
    }
}

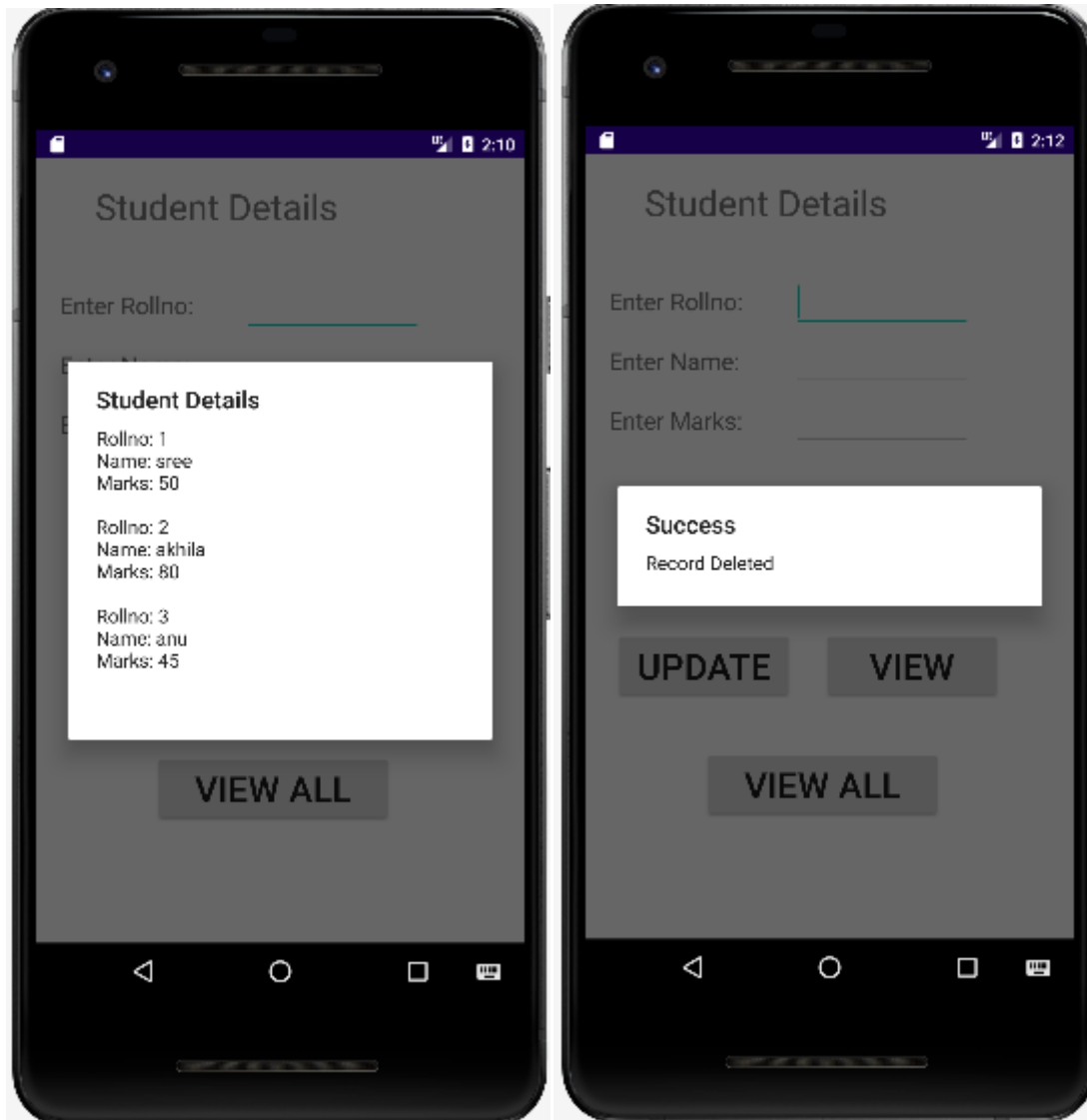
public void showMessage(String title,String message)
{
    Builder builder=new Builder(this);
    builder.setCancelable(true);
    builder.setTitle(title);
    builder.setMessage(message);
    builder.show();
}

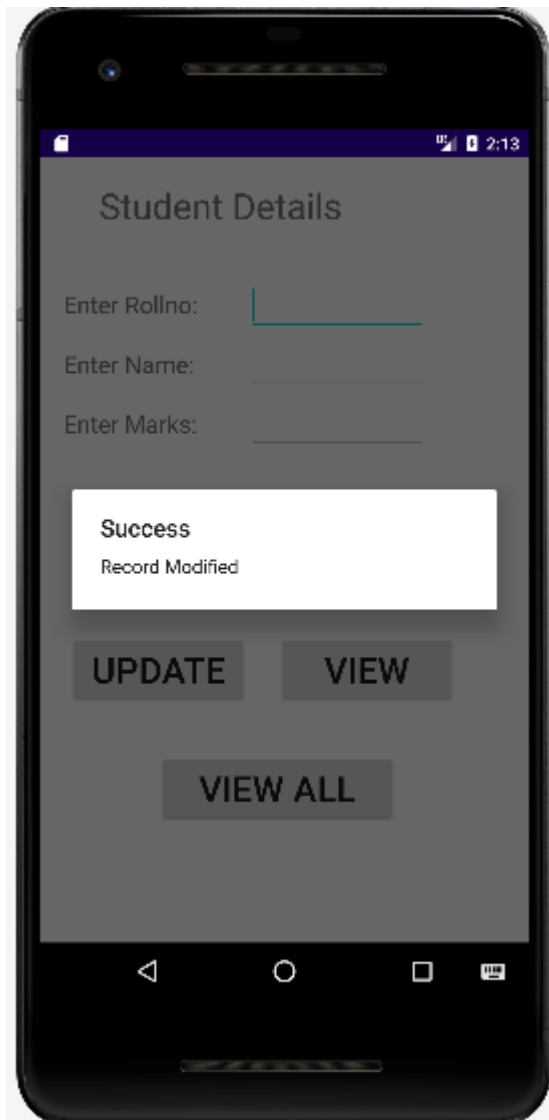
public void clearText()
{
    Rollno.setText("");
    Name.setText("");
    Marks.setText("");
    Rollno.requestFocus();
}
}

```

Output







Result/Observation

Successfully completed the android program and output is obtained.

Viva(5)	Performance(5)	Total(10)

Assessor:

CO5
PROGRAMS

PROGRAM 15

Name: P J Sreedeeep	Roll No: 20	Name of Lab: Mobile Application Development Lab	Period:
Class: S3, MCA	Date:	Nature of Lab Work: Practical	Batch: 2021-2023

AIM

Develop an application as a Micro project which uses SQLite database as an assignment

GUI DESIGN

Entry.xml

```
<?xml version="1.0" encoding="utf-8"?>
<AbsoluteLayout xmlns:android="http://schemas.android.com/apk/res/android"
    android:layout_width="match_parent"
    android:layout_height="match_parent"
    android:background="@drawable/img2">
    <TextView
        android:layout_width="wrap_content"
        android:layout_height="wrap_content"
        android:layout_x="50dp"
        android:layout_y="20dp"
        android:text="Student Details"
        android:textSize="30sp" />

    <TextView
        android:layout_width="wrap_content"
        android:layout_height="wrap_content"
```

```
android:layout_x="20dp"
android:layout_y="110dp"
android:text="Enter Rollno:"
android:textSize="20sp" />
```

<EditText

```
android:id="@+id/Rollno"
android:layout_width="150dp"
android:layout_height="wrap_content"
android:layout_x="175dp"
android:layout_y="100dp"
android:inputType="number"
android:textSize="20sp" />
```

<TextView

```
android:layout_width="wrap_content"
android:layout_height="wrap_content"
android:layout_x="20dp"
android:layout_y="160dp"
android:text="Enter Name:"
android:textSize="20sp" />
```

<EditText

```
android:id="@+id/Name"
android:layout_width="150dp"
android:layout_height="wrap_content"
android:layout_x="175dp"
android:layout_y="150dp"
android:inputType="text"
android:textSize="20sp" />
```

<TextView

```
    android:layout_width="wrap_content"
    android:layout_height="wrap_content"
    android:layout_x="20dp"
    android:layout_y="210dp"
    android:text="Enter Marks:"
    android:textSize="20sp" />
```

<EditText

```
    android:id="@+id/Marks"
    android:layout_width="150dp"
    android:layout_height="wrap_content"
    android:layout_x="175dp"
    android:layout_y="200dp"
    android:inputType="number"
    android:textSize="20sp" />
```

<Button

```
    android:id="@+id/Insert"
    android:layout_width="150dp"
    android:layout_height="wrap_content"
    android:layout_x="25dp"
    android:layout_y="300dp"
    android:text="Insert"
    android:textSize="30dp" />
```

<Button

```
    android:id="@+id/Delete"
    android:layout_width="150dp"
```

```
android:layout_height="wrap_content"
android:layout_x="200dp"
android:layout_y="300dp"
android:text="Delete"
android:textSize="30dp" />
```

<Button

```
android:id="@+id/Update"
android:layout_width="150dp"
android:layout_height="wrap_content"
android:layout_x="25dp"
android:layout_y="400dp"
android:text="Update"
android:textSize="30dp" />
```

<Button

```
android:id="@+id/View"
android:layout_width="150dp"
android:layout_height="wrap_content"
android:layout_x="200dp"
android:layout_y="400dp"
android:text="View"
android:textSize="30dp" />
```

<Button

```
android:id="@+id/ViewAll"
android:layout_width="200dp"
android:layout_height="wrap_content"
android:layout_x="100dp"
android:layout_y="500dp"
```

```
    android:text="View All"
    android:textSize="30dp" />
```

```
</AbsoluteLayout>
```

activity_main.xml

```
<?xml version="1.0" encoding="utf-8"?>
<RelativeLayout xmlns:android="http://schemas.android.com/apk/res/android"
    xmlns:tools="http://schemas.android.com/tools"
    android:layout_width="match_parent"
    android:layout_height="match_parent"
    android:background="@drawable/img1"
    tools:context=".MainActivity">

    <TextView
        android:id="@+id/textView"
        android:layout_width="346dp"
        android:layout_height="wrap_content"
        android:layout_alignParentStart="true"
        android:layout_alignParentEnd="true"
        android:layout_alignParentBottom="true"
        android:layout_marginStart="53dp"
        android:layout_marginEnd="11dp"
        android:layout_marginBottom="445dp"
        android:text="Student Details"
        android:textColor="#4A4444"
```

```
        android:textSize="40sp"
        android:textStyle="bold" />
</RelativeLayout>
```

Ic_launcher_background.xml

```
<?xml version="1.0" encoding="utf-8"?>
<vector xmlns:android="http://schemas.android.com/apk/res/android"
    android:width="108dp"
    android:height="108dp"
    android:viewportWidth="108"
    android:viewportHeight="108">
    <path
        android:fillColor="#3DDC84"
        android:pathData="M0,0h108v108h-108z" />
    <path
        android:fillColor="#00000000"
        android:pathData="M9,0L9,108"
        android:strokeWidth="0.8"
        android:strokeColor="#33FFFFFF" />
    <path
        android:fillColor="#00000000"
        android:pathData="M19,0L19,108"
        android:strokeWidth="0.8"
        android:strokeColor="#33FFFFFF" />
    <path
        android:fillColor="#00000000"
        android:pathData="M29,0L29,108"
        android:strokeWidth="0.8"
        android:strokeColor="#33FFFFFF" />
```

```

<path
    android:fillColor="#00000000"
    android:pathData="M39,0L39,108"
    android:strokeWidth="0.8"
    android:strokeColor="#33FFFFFF" />
<path
    android:fillColor="#00000000"
    android:pathData="M49,0L49,108"
    android:strokeWidth="0.8"
    android:strokeColor="#33FFFFFF" />
<path
    android:fillColor="#00000000"
    android:pathData="M59,0L59,108"
    android:strokeWidth="0.8"
    android:strokeColor="#33FFFFFF" />
<path
    android:fillColor="#00000000"
    android:pathData="M69,0L69,108"
    android:strokeWidth="0.8"
    android:strokeColor="#33FFFFFF" />
<path
    android:fillColor="#00000000"
    android:pathData="M79,0L79,108"
    android:strokeWidth="0.8"
    android:strokeColor="#33FFFFFF" />
<path
    android:fillColor="#00000000"
    android:pathData="M89,0L89,108"
    android:strokeWidth="0.8"
    android:strokeColor="#33FFFFFF" />

```

```

<path
    android:fillColor="#00000000"
    android:pathData="M99,0L99,108"
    android:strokeWidth="0.8"
    android:strokeColor="#33FFFFFF" />
<path
    android:fillColor="#00000000"
    android:pathData="M0,9L108,9"
    android:strokeWidth="0.8"
    android:strokeColor="#33FFFFFF" />
<path
    android:fillColor="#00000000"
    android:pathData="M0,19L108,19"
    android:strokeWidth="0.8"
    android:strokeColor="#33FFFFFF" />
<path
    android:fillColor="#00000000"
    android:pathData="M0,29L108,29"
    android:strokeWidth="0.8"
    android:strokeColor="#33FFFFFF" />
<path
    android:fillColor="#00000000"
    android:pathData="M0,39L108,39"
    android:strokeWidth="0.8"
    android:strokeColor="#33FFFFFF" />
<path
    android:fillColor="#00000000"
    android:pathData="M0,49L108,49"
    android:strokeWidth="0.8"
    android:strokeColor="#33FFFFFF" />

```



```

<path
    android:fillColor="#00000000"
    android:pathData="M0,59L108,59"
    android:strokeWidth="0.8"
    android:strokeColor="#33FFFFFF" />
<path
    android:fillColor="#00000000"
    android:pathData="M0,69L108,69"
    android:strokeWidth="0.8"
    android:strokeColor="#33FFFFFF" />
<path
    android:fillColor="#00000000"
    android:pathData="M0,79L108,79"
    android:strokeWidth="0.8"
    android:strokeColor="#33FFFFFF" />
<path
    android:fillColor="#00000000"
    android:pathData="M0,89L108,89"
    android:strokeWidth="0.8"
    android:strokeColor="#33FFFFFF" />
<path
    android:fillColor="#00000000"
    android:pathData="M0,99L108,99"
    android:strokeWidth="0.8"
    android:strokeColor="#33FFFFFF" />
<path
    android:fillColor="#00000000"
    android:pathData="M19,29L89,29"
    android:strokeWidth="0.8"
    android:strokeColor="#33FFFFFF" />

```

```

<path
    android:fillColor="#00000000"
    android:pathData="M19,39L89,39"
    android:strokeWidth="0.8"
    android:strokeColor="#33FFFFFF" />
<path
    android:fillColor="#00000000"
    android:pathData="M19,49L89,49"
    android:strokeWidth="0.8"
    android:strokeColor="#33FFFFFF" />
<path
    android:fillColor="#00000000"
    android:pathData="M19,59L89,59"
    android:strokeWidth="0.8"
    android:strokeColor="#33FFFFFF" />
<path
    android:fillColor="#00000000"
    android:pathData="M19,69L89,69"
    android:strokeWidth="0.8"
    android:strokeColor="#33FFFFFF" />
<path
    android:fillColor="#00000000"
    android:pathData="M19,79L89,79"
    android:strokeWidth="0.8"
    android:strokeColor="#33FFFFFF" />
<path
    android:fillColor="#00000000"
    android:pathData="M29,19L29,89"
    android:strokeWidth="0.8"
    android:strokeColor="#33FFFFFF" />

```

```

<path
    android:fillColor="#00000000"
    android:pathData="M39,19L39,89"
    android:strokeWidth="0.8"
    android:strokeColor="#33FFFFFF" />
<path
    android:fillColor="#00000000"
    android:pathData="M49,19L49,89"
    android:strokeWidth="0.8"
    android:strokeColor="#33FFFFFF" />
<path
    android:fillColor="#00000000"
    android:pathData="M59,19L59,89"
    android:strokeWidth="0.8"
    android:strokeColor="#33FFFFFF" />
<path
    android:fillColor="#00000000"
    android:pathData="M69,19L69,89"
    android:strokeWidth="0.8"
    android:strokeColor="#33FFFFFF" />
<path
    android:fillColor="#00000000"
    android:pathData="M79,19L79,89"
    android:strokeWidth="0.8"
    android:strokeColor="#33FFFFFF" />
</vector>

```

Entry.java

```

package com.pandanadroversapplications.student;
import android.app.Activity;

```

```

import android.app.AlertDialog.Builder;
import android.content.Context;
import android.database.Cursor;
import android.database.sqlite.SQLiteDatabase;
import android.os.Bundle;
import android.view.View;
import android.view.View.OnClickListener;
import android.widget.Button;
import android.widget.EditText;

public class Entry extends Activity implements OnClickListener
{
    EditText Rollno,Name,Marks;
    Button Insert,Delete,Update,View,ViewAll;
    SQLiteDatabase db;

    /** Called when the activity is first created. */
    @Override
    public void onCreate(Bundle savedInstanceState)
    {
        super.onCreate(savedInstanceState);
        setContentView(R.layout.activity_entry);

        Rollno=(EditText)findViewById(R.id.Rollno);
        Name=(EditText)findViewById(R.id.Name);
        Marks=(EditText)findViewById(R.id.Marks);
        Insert=(Button)findViewById(R.id.Insert);
        Delete=(Button)findViewById(R.id.Delete);
        Update=(Button)findViewById(R.id.Update);
        View=(Button)findViewById(R.id.View);
    }
}

```

```

ViewAll=(Button)findViewById(R.id.ViewAll);

Insert.setOnClickListener(this);
Delete.setOnClickListener(this);
Update.setOnClickListener(this);
View.setOnClickListener(this);
ViewAll.setOnClickListener(this);


// Creating database and table
db=openOrCreateDatabase("StudentDB", Context.MODE_PRIVATE, null);
db.execSQL("CREATE TABLE IF NOT EXISTS student(rollno VARCHAR,name
VARCHAR,marks VARCHAR);");
}
public void onClick(View view)
{
// Inserting a record to the Student table
if(view==Insert)
{
// Checking for empty fields
if(Rollno.getText().toString().trim().length()==0||
    Name.getText().toString().trim().length()==0||
    Marks.getText().toString().trim().length()==0)
{
    showMessage("Error", "Please enter all values");
    return;
}

db.execSQL("INSERT INTO student
VALUES('"+Rollno.getText()+"','"+Name.getText()+"
','"+Marks.getText()+"');");

showMessage("Success", "Record added");
clearText();
}

```

```

    }

    // Deleting a record from the Student table
    if(view==Delete)
    {
        // Checking for empty roll number
        if(Rollno.getText().toString().trim().length()==0)
        {
            showMessage("Error", "Please enter Rollno");
            return;
        }

        Cursor c=db.rawQuery("SELECT * FROM student WHERE
rollno='"+Rollno.getText()+"'", null);
        if(c.moveToFirst())
        {
            db.execSQL("DELETE FROM student WHERE rollno='"+Rollno.getText()+"'");
            showMessage("Success", "Record Deleted");
        }
        else
        {
            showMessage("Error", "Invalid Rollno");
        }
        clearText();
    }

    // Updating a record in the Student table
    if(view==Update)
    {
        // Checking for empty roll number
        if(Rollno.getText().toString().trim().length()==0)
        {
            showMessage("Error", "Please enter Rollno");
            return;
        }
    }

```

```

    }

    Cursor c=db.rawQuery("SELECT * FROM student WHERE
rollno='"+Rollno.getText()+"'", null);

    if(c.moveToFirst()) {

        db.execSQL("UPDATE student SET name='"+ Name.getText() + "',marks='"+
Marks.getText() +

        "' WHERE rollno='"+Rollno.getText()+"'");

        showMessage("Success", "Record Modified");
    }
    else {

        showMessage("Error", "Invalid Rollno");
    }

    clearText();
}

// Display a record from the Student table
if(view==View)
{
    // Checking for empty roll number
    if(Rollno.getText().toString().trim().length()==0)
    {
        showMessage("Error", "Please enter Rollno");
        return;
    }

    Cursor c=db.rawQuery("SELECT * FROM student WHERE
rollno='"+Rollno.getText()+"'", null);

    if(c.moveToFirst())
    {
        Name.setText(c.getString(1));
        Marks.setText(c.getString(2));
    }
    else

```

```

        {
            showMessage("Error", "Invalid Rollno");
            clearText();
        }
    }

    // Displaying all the records
    if(view==ViewAll)
    {
        Cursor c=db.rawQuery("SELECT * FROM student", null);
        if(c.getCount()==0)
        {
            showMessage("Error", "No records found");
            return;
        }

        StringBuffer buffer=new StringBuffer();
        while(c.moveToNext())
        {
            buffer.append("Rollno: "+c.getString(0)+"\n");
            buffer.append("Name: "+c.getString(1)+"\n");
            buffer.append("Marks: "+c.getString(2)+"\n\n");
        }

        showMessage("Student Details", buffer.toString());
    }
}

public void showMessage(String title,String message)
{
    Builder builder=new Builder(this);
    builder.setCancelable(true);
    builder.setTitle(title);
    builder.setMessage(message);
}

```



```

        builder.show();
    }
    public void clearText()
    {
        Rollno.setText("");
        Name.setText("");
        Marks.setText("");
        Rollno.requestFocus();
    }
}

```

Main Activity.java

```

package com.pandanadroversapplications.student;
import androidx.appcompat.app.AppCompatActivity;
import android.content.Intent;
import android.os.Bundle;
import android.os.Handler;
import java.util.Objects;
public class MainActivity extends AppCompatActivity {

    @Override
    protected void onCreate(Bundle savedInstanceState) {
        super.onCreate(savedInstanceState);
        setContentView(R.layout.activity_main);

        Objects.requireNonNull(getSupportActionBar()).hide();
        new Handler().postDelayed(() -> {
            startActivity(new Intent(MainActivity.this,Entry.class));
            finish();

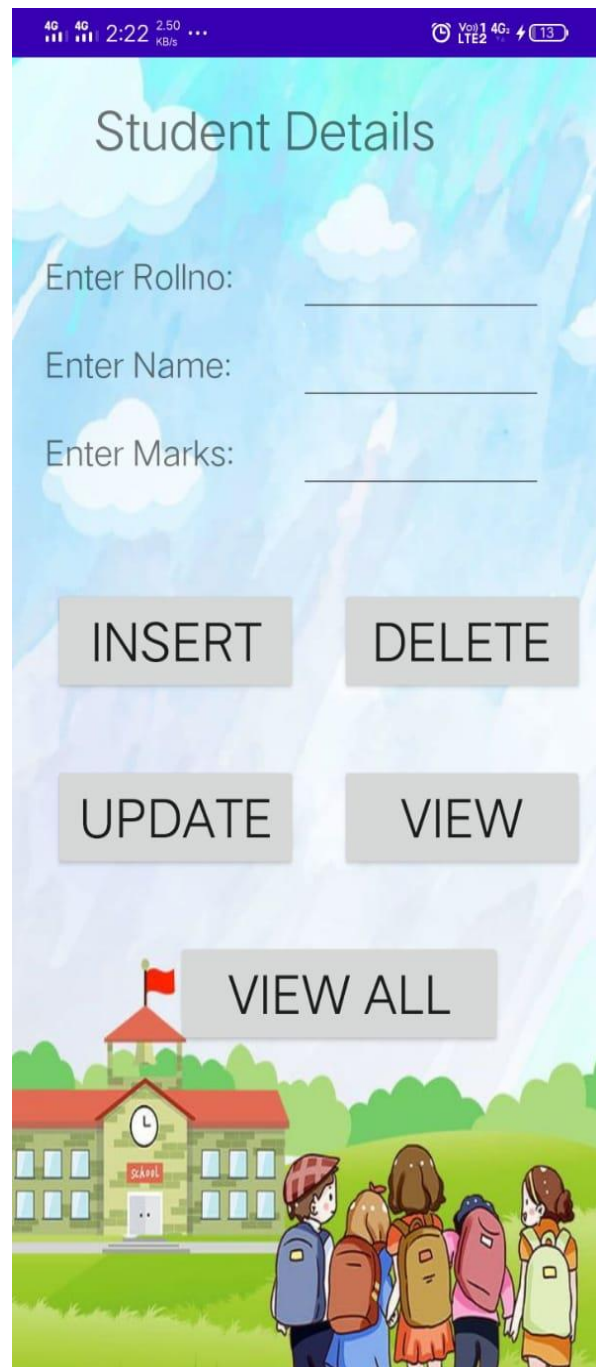
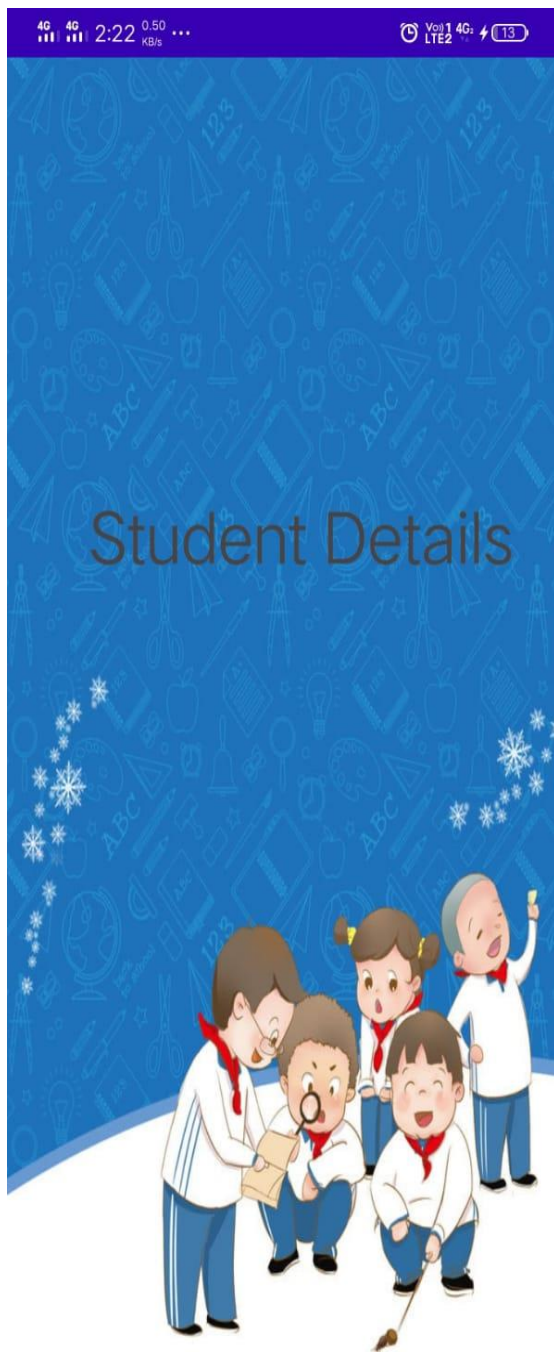
```

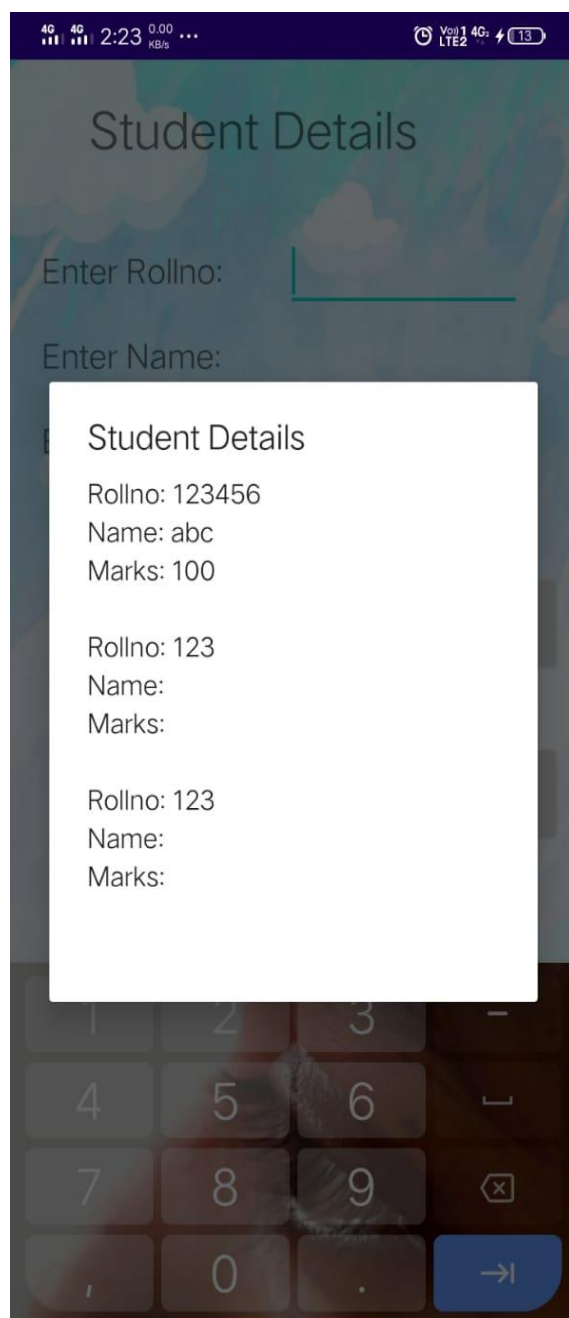
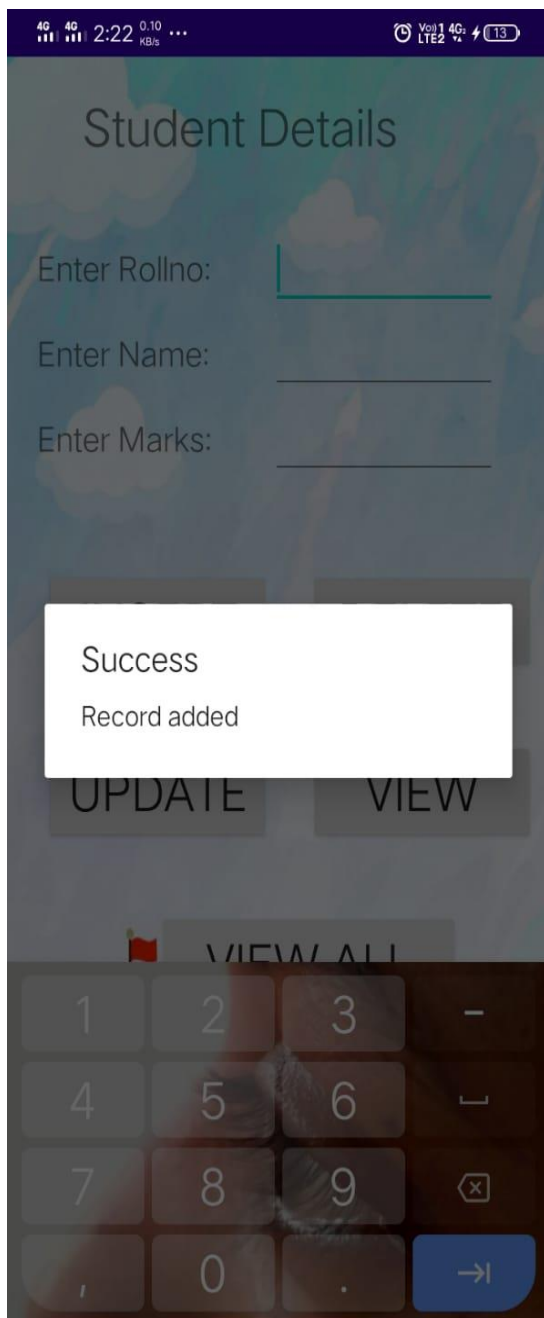
```
}, 2000);
```

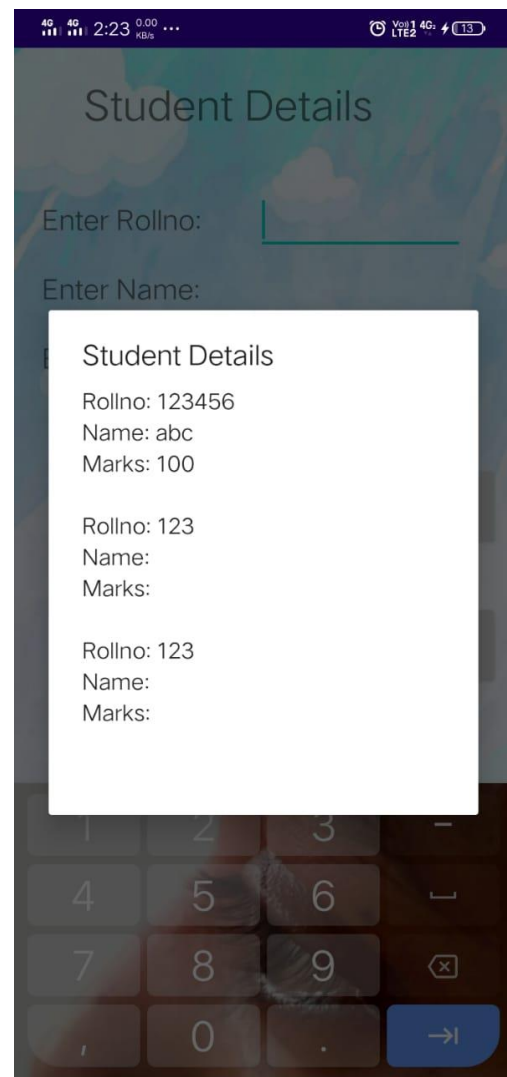
```
}
```

```
}
```

Output







Result/Observation

Successfully completed the android program and output is obtained.

Viva(5)	Performance(5)	Total(10)

Assessor: