



BANK LOAN REPORT | SUMMARY



Summary

Overview

Details

State

All

Grade

All

Purpose

All

Total Loan Applications

38.6K

MTD

4.3K

MoM

6.9%

Total Funded Amount

\$435.8M

MTD

\$54.0M

MoM

13.0%

Total amount Recieved

\$473.1M

MTD

\$58.1M

MoM

15.8%

Average Interest Rate

12.0%

MTD

12.4%

MoM

3.5%

Average DTI

13.3%

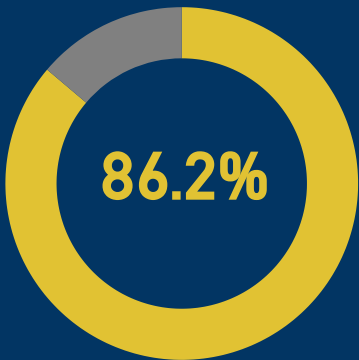
MTD

13.7%

MoM

2.7%

Good Loan issued



Good Loan Application

33.2K

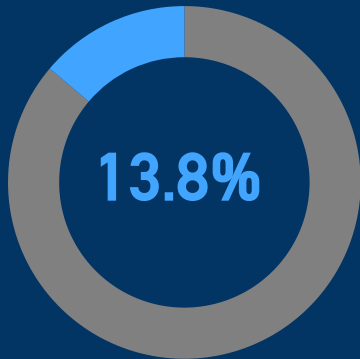
Good loan Funded Amount

\$370.2M

Good Loan Amount Recieved

\$435.8M

Bad Loan issued



Bad Loan Application

5.3K

Bad loan Funded Amount

\$65.5M

Bad Loan Amount Recieved

\$37.3M

Loan Status

Loan status	Total loan applications	Total amount received	Total funded amount	MTD funded amount	MTD total amount recieved	Average interest rate	Average DTI
Charged Off	5333	\$3,72,84,763	\$6,55,32,225	\$87,32,775	\$53,24,211	13.88%	14.00%
Current	1098	\$2,41,99,914	\$1,88,66,500	\$39,46,625	\$49,34,318	15.10%	14.72%
Fully Paid	32145	\$41,15,86,256	\$35,13,58,350	\$4,13,02,025	\$4,78,15,851	11.64%	13.17%
Grand Total	38576	\$47,30,70,933	\$43,57,57,075	\$5,39,81,425	\$5,80,74,380	12.05%	13.33%



BANK LOAN REPORT | OVERVIEW

Summary

Overview

Details

Select Measure

Total loan applicati... ▾

State

All ▾

Grade

All ▾

Good v/s Bad Loan

All ▾

Total Loan Applications

38.6K

MTD

4.3K

MoM

6.9%

Total Funded Amount

\$435.8M

MTD

\$54.0M

MoM

13.0%

Total amount Recieved

\$473.1M

MTD

\$58.1M

MoM

15.8%

Average Interest Rate

12.0%

MTD

12.4%

MoM

3.5%

Average DTI

13.3%

MTD

13.7%

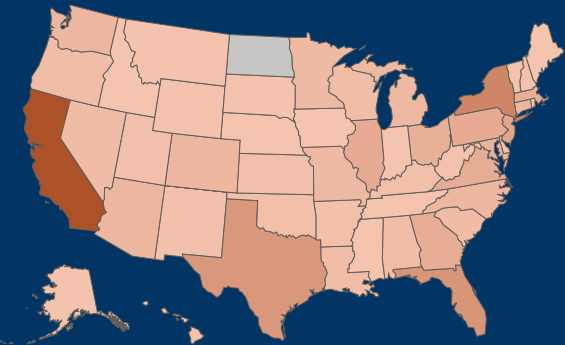
MoM

2.7%

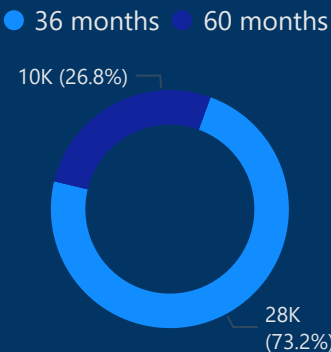
Total loan applications by Month




Total loan applications by State



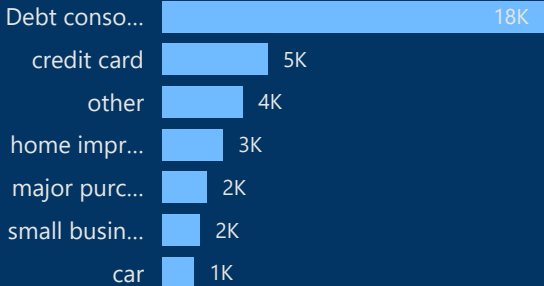
Total loan applications by Term



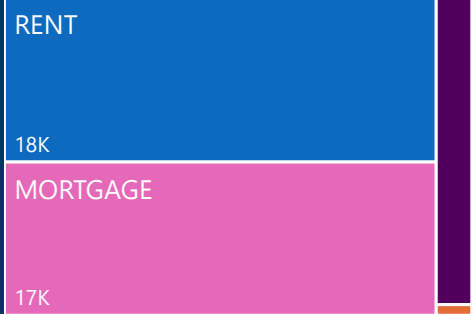
Total funded amount by Employee Length



Total loan applications by Purpose



Total loan applications by Home Ownership





BANK LOAN REPORT | DETAILS

Summary

Overview

Details

Select Measure

Total loan applicati... ▾

State

All ▾

Grade

All ▾

Good v/s Bad Loan

All ▾

Total Loan Applications

38.6K

MTD

MoM

4.3K

6.9%

Total Funded Amount

\$435.8M

MTD

MoM

\$54.0M

13.0%

Total amount Recieved

\$473.1M

MTD

MoM

\$58.1M

15.8%

Average Interest Rate

12.0%

MTD

MoM

12.4%

3.5%

Average DTI

13.3%

MTD

MoM

13.7%

2.7%

id	Purpose	Home Ownership	Grade	Sub Grade	Issue Date	Funded amount	Int rate	Installment	Amount recieved
989285	Debt consolidation	RENT	G	G1	11 October 2021	\$35,000	0.23	981.45	\$58,564
812976	Debt consolidation	MORTGAGE	G	G2	11 August 2021	\$35,000	0.22	976.24	\$58,480
972576	credit card	MORTGAGE	F	F5	11 October 2021	\$35,000	0.22	973.64	\$57,835
874599	Debt consolidation	MORTGAGE	G	G3	11 September 2021	\$35,000	0.23	983.66	\$56,849
768930	small business	MORTGAGE	F	F3	11 June 2021	\$35,000	0.21	946.68	\$56,663
674448	Debt consolidation	MORTGAGE	G	G2	11 February 2021	\$35,000	0.20	936.66	\$56,199
914211	Debt consolidation	MORTGAGE	F	F1	11 October 2021	\$35,000	0.21	944.71	\$55,907
772157	small business	RENT	G	G1	11 June 2021	\$35,000	0.22	968.86	\$55,769
1057770	Debt consolidation	MORTGAGE	E	E5	11 December 2021	\$35,000	0.20	933.14	\$55,139
833224	Debt consolidation	MORTGAGE	F	F2	11 August 2021	\$35,000	0.21	939.41	\$55,106
698163	home improvement	MORTGAGE	G	G2	11 March 2021	\$35,000	0.20	936.66	\$54,774
762870	Debt consolidation	OWN	E	E4	11 May 2021	\$35,000	0.19	913.52	\$54,746
768153	home improvement	MORTGAGE	F	F2	11 June 2021	\$35,000	0.21	939.41	\$54,715
1057239	Debt consolidation	RENT	E	E3	11 December 2021	\$35,000	0.19	916.03	\$54,427
1034299	credit card	MORTGAGE	E	E3	11 December 2021	\$35,000	0.19	916.03	\$54,287
1008529	Debt consolidation	MORTGAGE	E	E5	11 November 2021	\$35,000	0.20	933.14	\$54,182
722481	Debt consolidation	RENT	G	G1	11 April 2021	\$35,000	0.21	951.21	\$54,133