



blinkit

India's Last Minute App

FILTER PANEL

Outlet Location...

- ☐ Tier 1
- ☐ Tier 2
- ☐ Tier 3

Outlet Size

- ☐ High
- ☐ Medium
- ☐ Small

Item Type

- ☐ Baking Goods
- ☐ Breads
- ☐ Breakfast
- ☐ Canned
- ☐ Dairy
- ☐ Frozen Foods

\$1.20M

TOTAL SALES



141

AVG SALES



\$8,523

NO OF ITEMS



3.9

AVG RATING



Total Sales

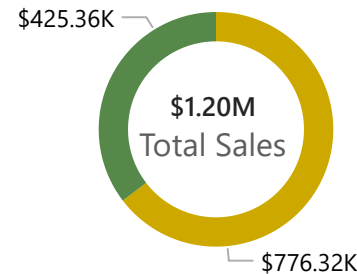
Average Sales

Number of Items

Average Rating

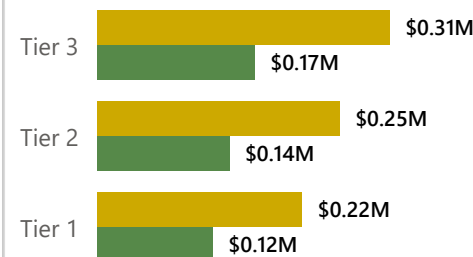
FAT CONTENT

Low Fat Regular

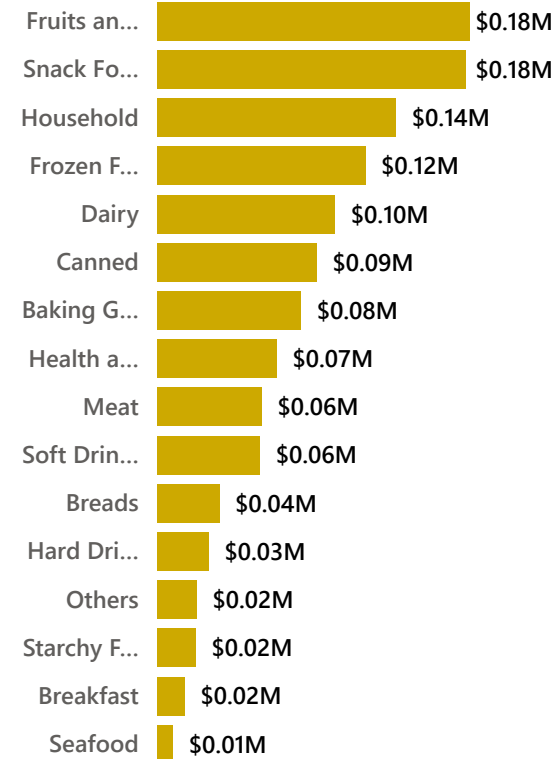


FAT BY OUTLET

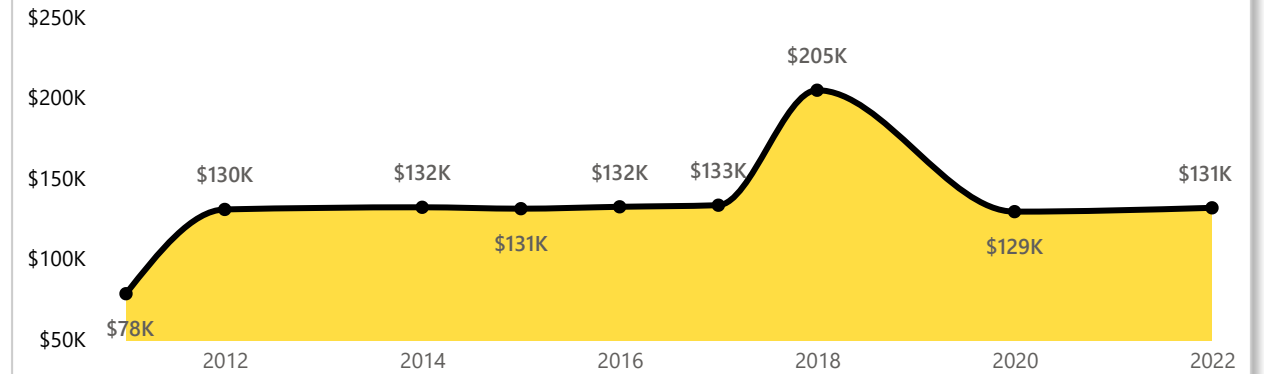
Low Fat Regular



ITEM TYPE

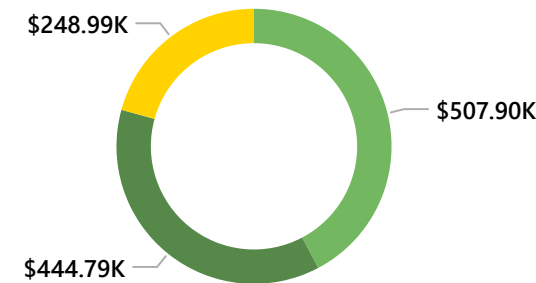


OUTLET ESTABLISHMENT

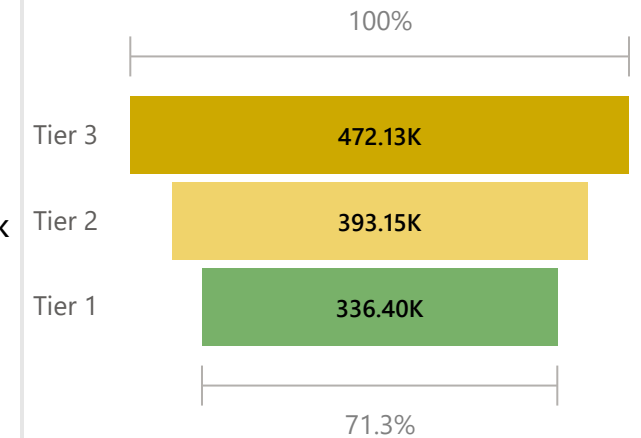


OUTLET SIZE

Medium Small High



OTLET LOCATION



OUTLET TYPE

Outlet_Type	Total Sales	No of Items	Avg Sales	Avg Rating	Item Visibility
Supermarket Type2	\$131.48K	\$928	142	4	57
Grocery Store	\$151.94K	\$1,083	140	4	114
Supermarket Type1	\$787.55K	\$5,577	141	4	339
Supermarket Type3	\$130.71K	\$935	140	4	55