

Credit Card Transaction Report

Revenue

57M

Amount

46M

Total Interest

8.0M

Count

667.2K



week_start_date

01 January 2023

08 January 2023

F

M

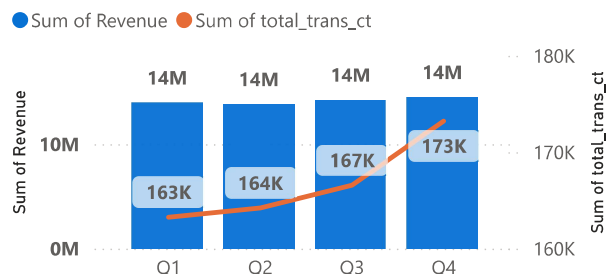
Low

Med

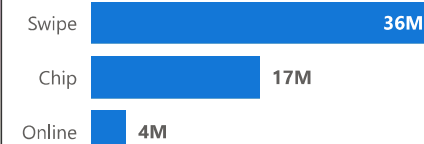
High

card_category	Sum of Revenue	Sum of total_trans_amt	Sum of interest_earned
Blue	47188612	37840749	6614173
Gold	2533682	2091362	384755
Platinum	1135608	953314	161629
Silver	5659109	4647596	821923
Total	56517011	45533021	7982480

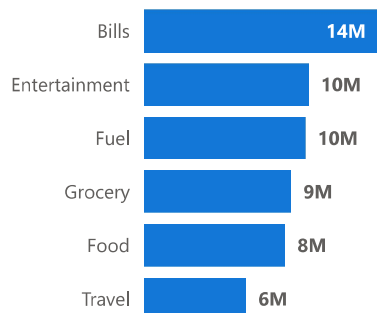
QTR Revenue and total trans count



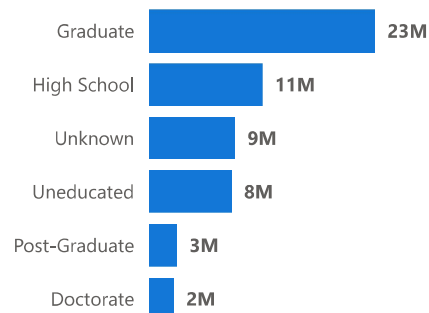
Revenue by card_category



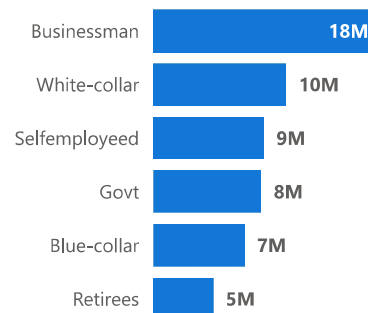
Revenue by exp_type



Revenue by Education_level



Revenue by customer_job



Revenue by card_category

