



HR ANALYTICS DASHBOARD

Total Employee

1480

Marital Status

All

Business Travel

All

Gender

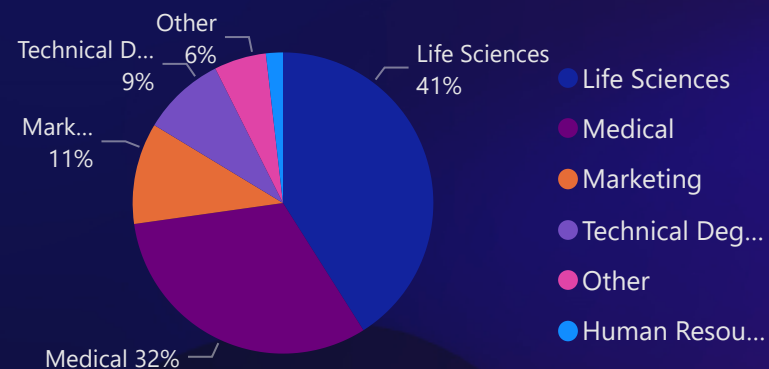
Female

Male

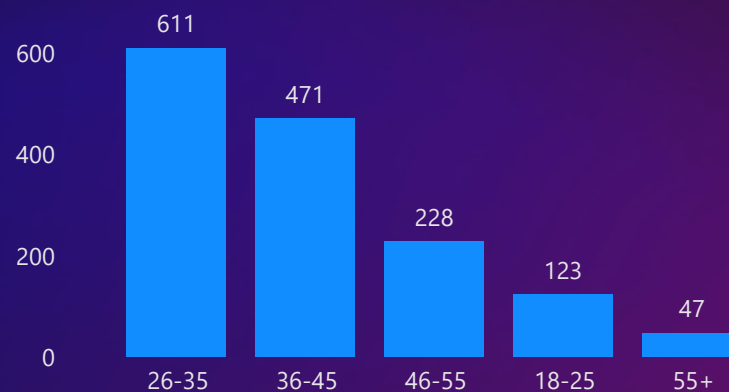
Job Role

All

Attrition by Education

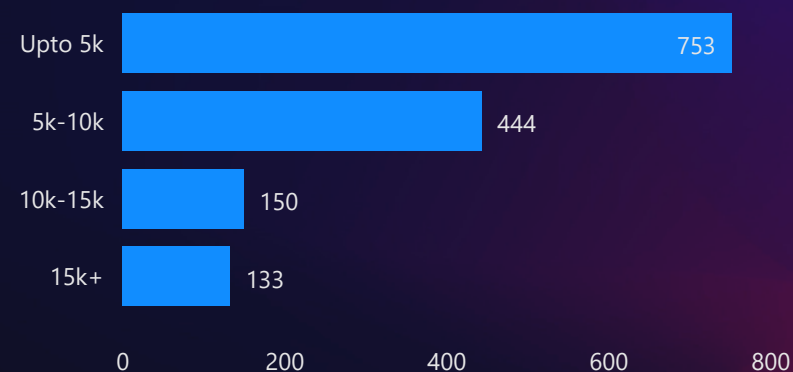


Attrition by Age

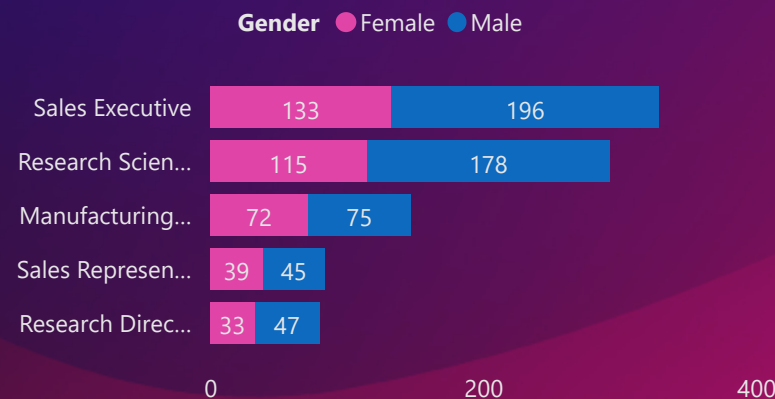


JobRole	1	2	3	4	Total
Sales Representative	12	42	84	92	230
Sales Executive	70	110	273	452	905
Research Scientist	55	106	270	380	811
Research Director	15	32	81	88	216
Manufacturing Director	27	66	147	152	392
Manager	21	42	81	132	276
Laboratory Technician	56	96	228	324	704
Human Resources	10	32	39	52	133
Healthcare Representative	27	38	129	172	366
Total	293	564	1332	1844	4033

Attrition by Salary



Attrition by Job Role according to Gender



Attrition by Job Satisfaction

