



Home



Date



Refresh

# Financial Dashboard

All



Select all

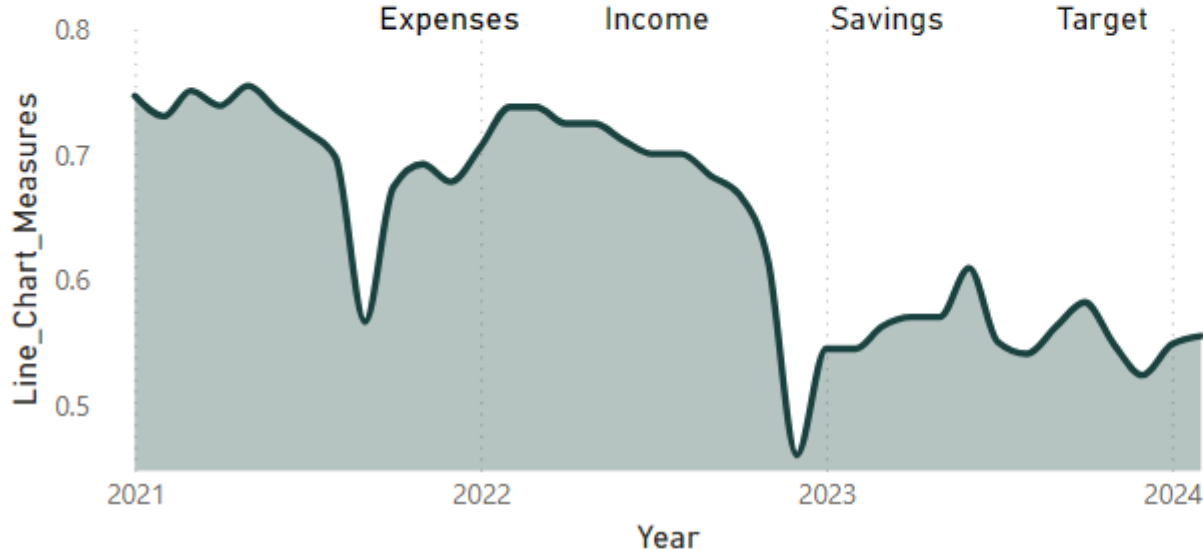
2021

2022

2023

2024

## Expenses by date



3M

Income value

64%

Savings %



2M

Savings



1M

Expense value

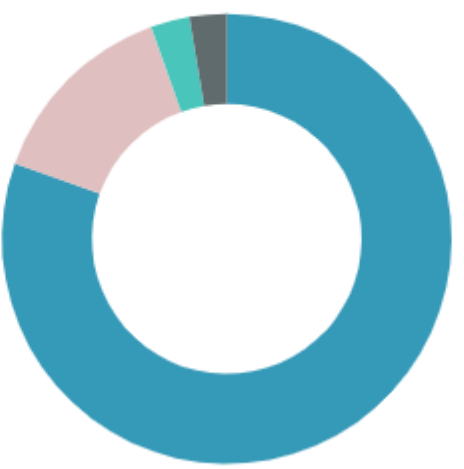
## Expense



### Component

- House Rent
- Groceries & ...
- EMIs
- Health
- Leisure
- Shopping
- Travel
- Other

## Savings



### Component

- Liquid Cash
- Mutual funds
- Emergency F...
- Fixed Deposit

Type	2021	2022	2023	2024
Expense	\$3,03,333	\$3,64,318	\$5,14,090	\$6,78,901
Income	\$7,71,000	\$8,96,000	\$9,64,200	\$10,96,000
Savings	\$5,44,400	\$6,10,900	\$5,39,700	\$6,17,099
Target	\$4	\$4	\$4	\$4
Total	\$16,18,737	\$18,71,222	\$20,17,994	\$23,96,000



Home



Date



Refresh

# Financial Dashboard

All



Select all

2021

2022

2023

2024

## Expenses by date



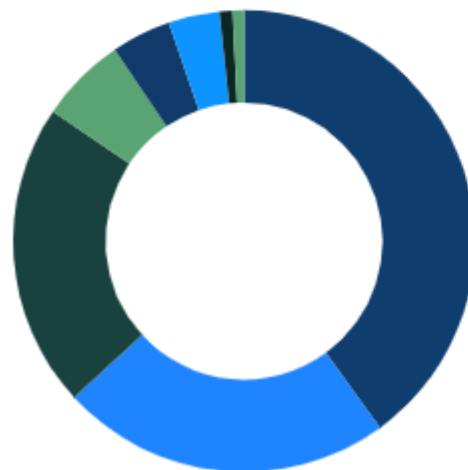
3M

Income value

64%

Savings %

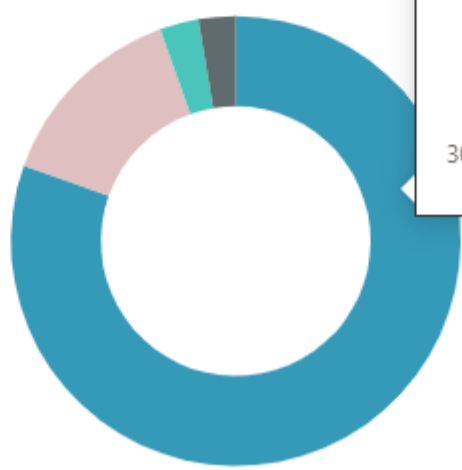
## Expense



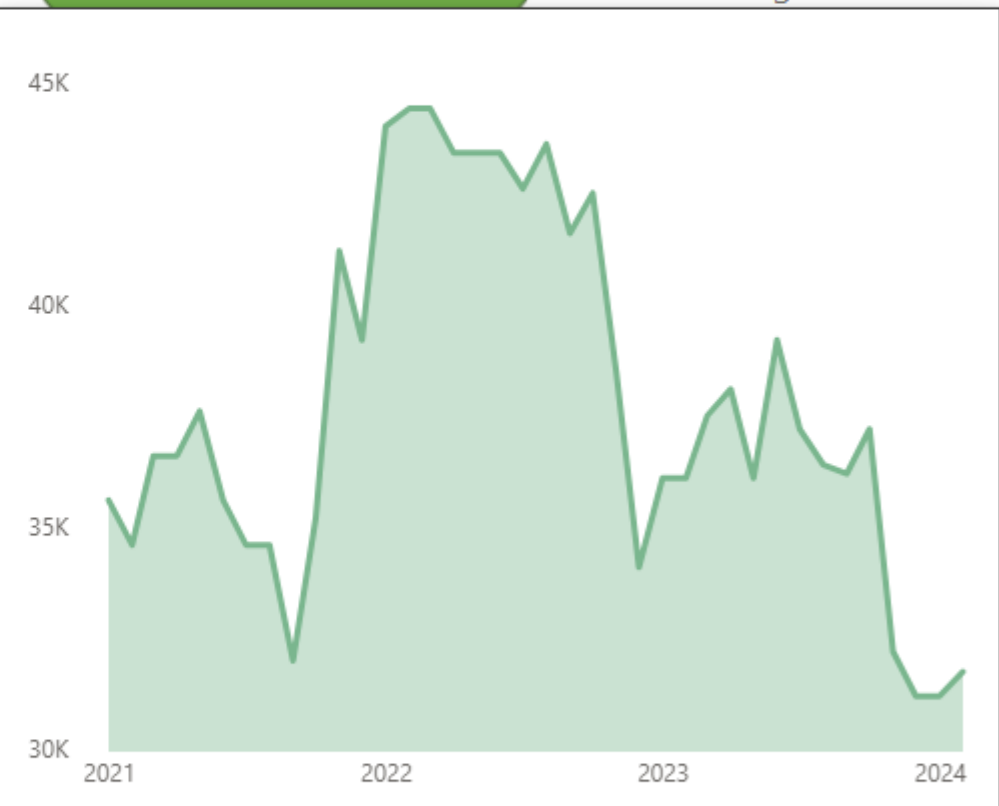
### Component

- House Rent
- Groceries & ...
- EMIs
- Health
- Leisure
- Shopping
- Travel
- Other

## Savings



- Mutual funds
- Emergency F...
- Fixed Deposit



20
4,090
4,200
9,700
\$4
7,994
\$



Home



Date



Refresh

# Financial Dashboard

All

Select all

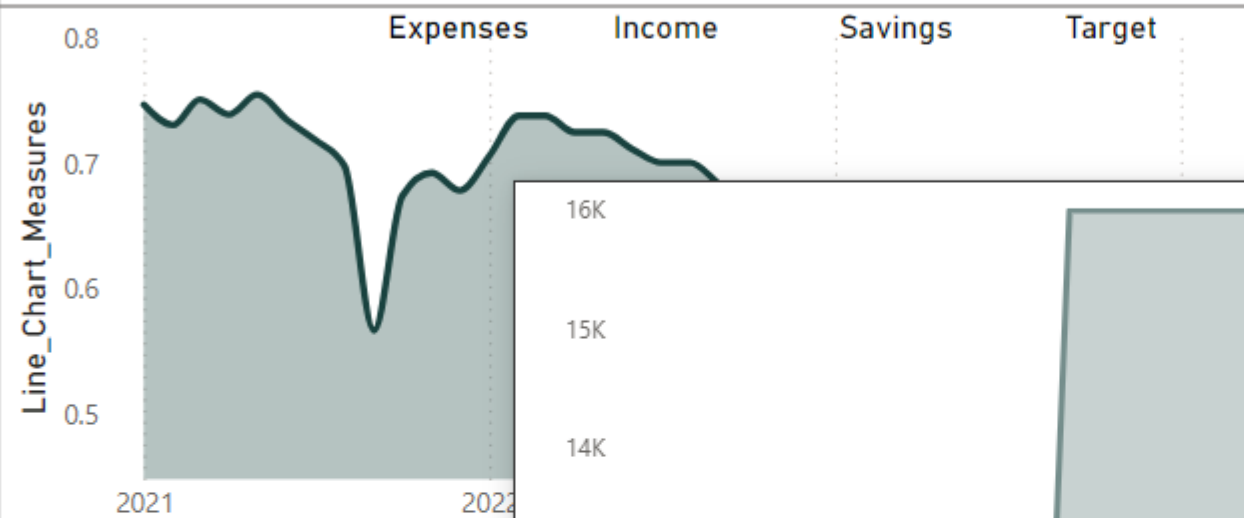
2021

2022

2023

2024

## Expenses by date



3M

Income value

64%

Savings %



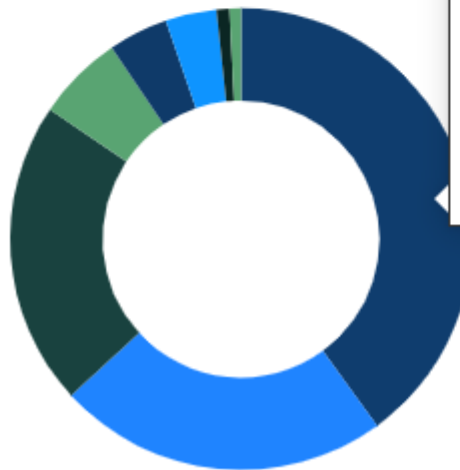
2M

Savings

1M

Expense value

## Expense



Health

Leisure

Shopping

Travel

Other

## Component

Liquid Cash

Mutual funds

Emergency F...

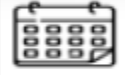
Fixed Deposit

Type	2021	2022	2023	2024
Expense	\$3,03,333	\$3,64,318	\$5,14,090	
Income	\$7,71,000	\$8,96,000	\$9,64,200	
Savings	\$5,44,400	\$6,10,900	\$5,39,700	
Target	\$4	\$4	\$4	
Total	\$16,18,737	\$18,71,222	\$20,17,994	\$



Home

Ctrl+click here to follow link



Date

# Financial Dashboard

All

Select all

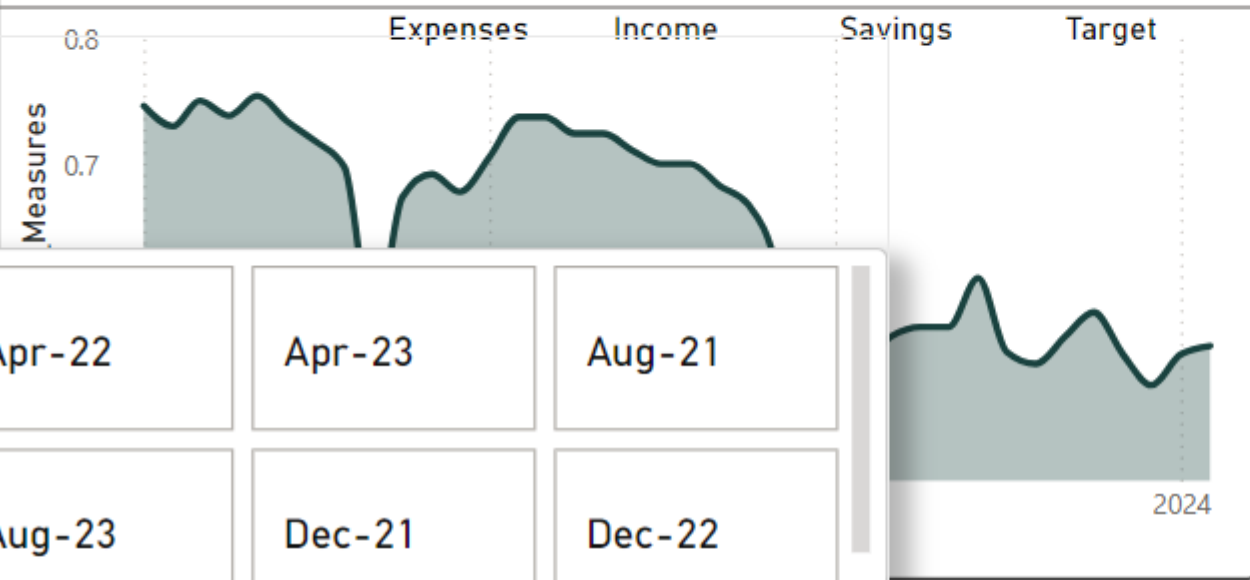
2021

2022

2023

2024

## Expenses by date



Apr-21

Apr-22

Apr-23

Aug-21

Aug-22

Aug-23

Dec-21

Dec-22

Dec-23

Feb-21

Feb-22

Feb-23

Feb-24

Jan-21

Jan-22

Jan-23



3M

Income value

64%

Savings %



2M

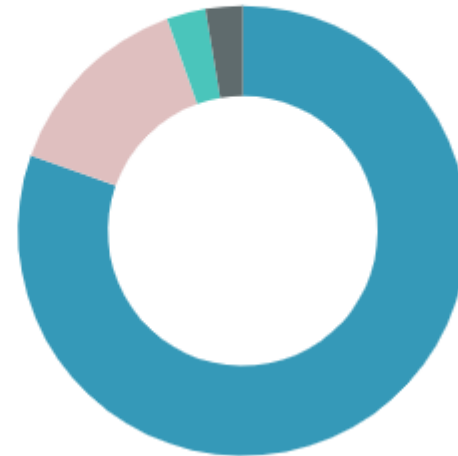
Savings



1M

Expense value

## Savings



### Component

- Liquid Cash
- Mutual funds
- Emergency F...
- Fixed Deposit

Type	2021	2022	2023	2024
Expense	\$3,03,333	\$3,64,318	\$5,14,090	
Income	\$7,71,000	\$8,96,000	\$9,64,200	
Savings	\$5,44,400	\$6,10,900	\$5,39,700	
Target	\$4	\$4	\$4	
Total	\$16,18,737	\$18,71,222	\$20,17,994	\$

- Leisure
- Shopping
- Travel
- Other



Home



Date



Refresh

# Financial Dashboard

All



Select all

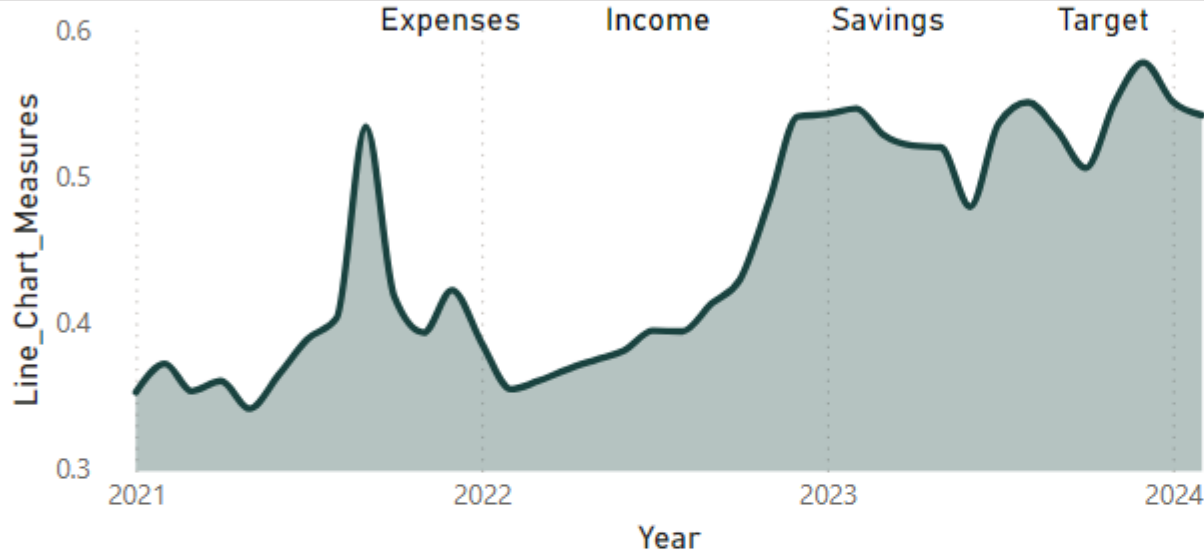
2021

2022

2023

2024

## Income by date



3M

Income value

64%

Savings %



2M

Savings



1M

Expense value

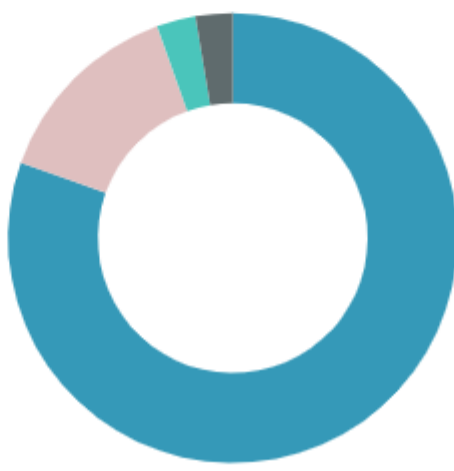
## Expense



### Component

- House Rent
- Groceries & ...
- EMIs
- Health
- Leisure
- Shopping
- Travel
- Other

## Savings



### Component

- Liquid Cash
- Mutual funds
- Emergency F...
- Fixed Deposit

Type	2021	2022	2023	2024
Expense	\$3,03,333	\$3,64,318	\$5,14,090	\$6,43,180
Income	\$7,71,000	\$8,96,000	\$9,64,200	\$10,96,000
Savings	\$5,44,400	\$6,10,900	\$5,39,700	\$6,10,900
Target	\$4	\$4	\$4	\$4
Total	\$16,18,737	\$18,71,222	\$20,17,994	\$23,54,080



Home



Date



Refresh

# Financial Dashboard

All



Select all

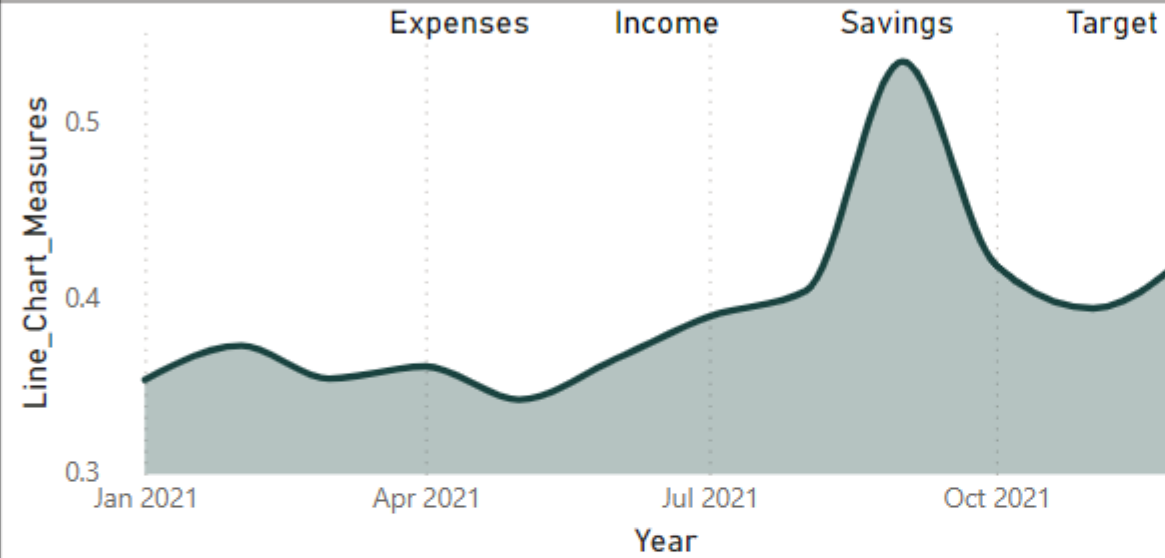
2021

2022

2023

2024

## Income by date



771K

Income value

71%

Savings %



544K

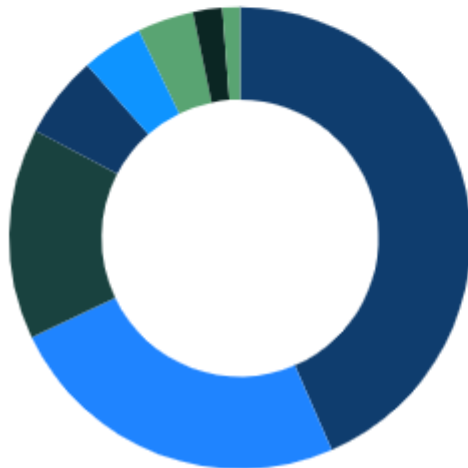
Savings



303K

Expense value

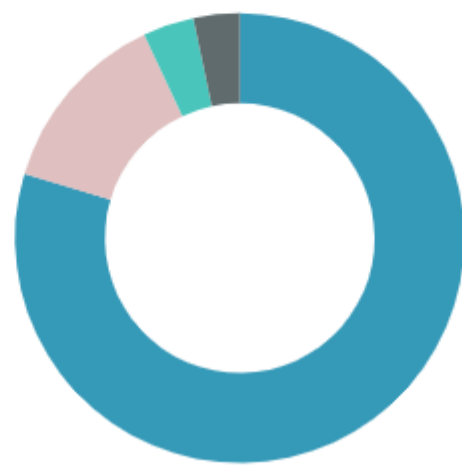
## Expense



### Component

- House Rent
- Groceries & ...
- EMIs
- Leisure
- Shopping
- Health
- Travel
- Other

## Savings



### Component

- Liquid Cash
- Mutual funds
- Emergency F...
- Fixed Deposit

Type	2021	Total
Expense	\$3,03,333	\$3,03,333
Income	\$7,71,000	\$7,71,000
Savings	\$5,44,400	\$5,44,400
Target	\$4	\$4
Total	\$16,18,737	\$16,18,737