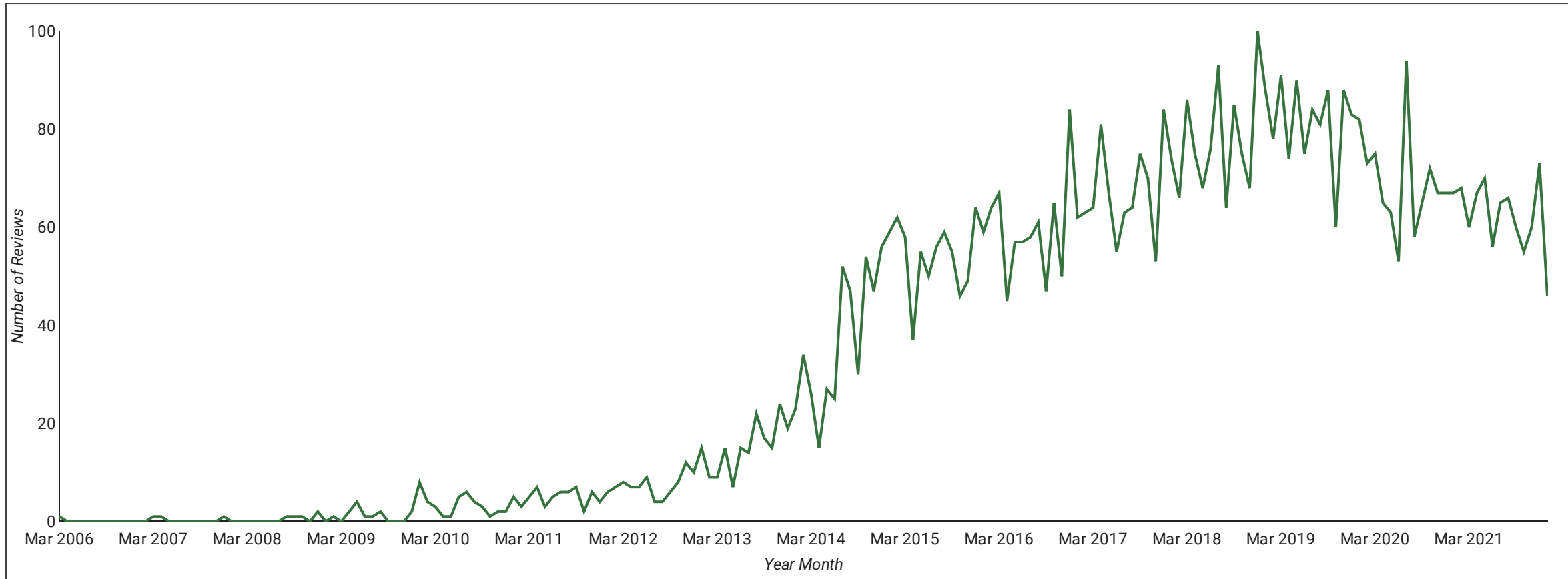
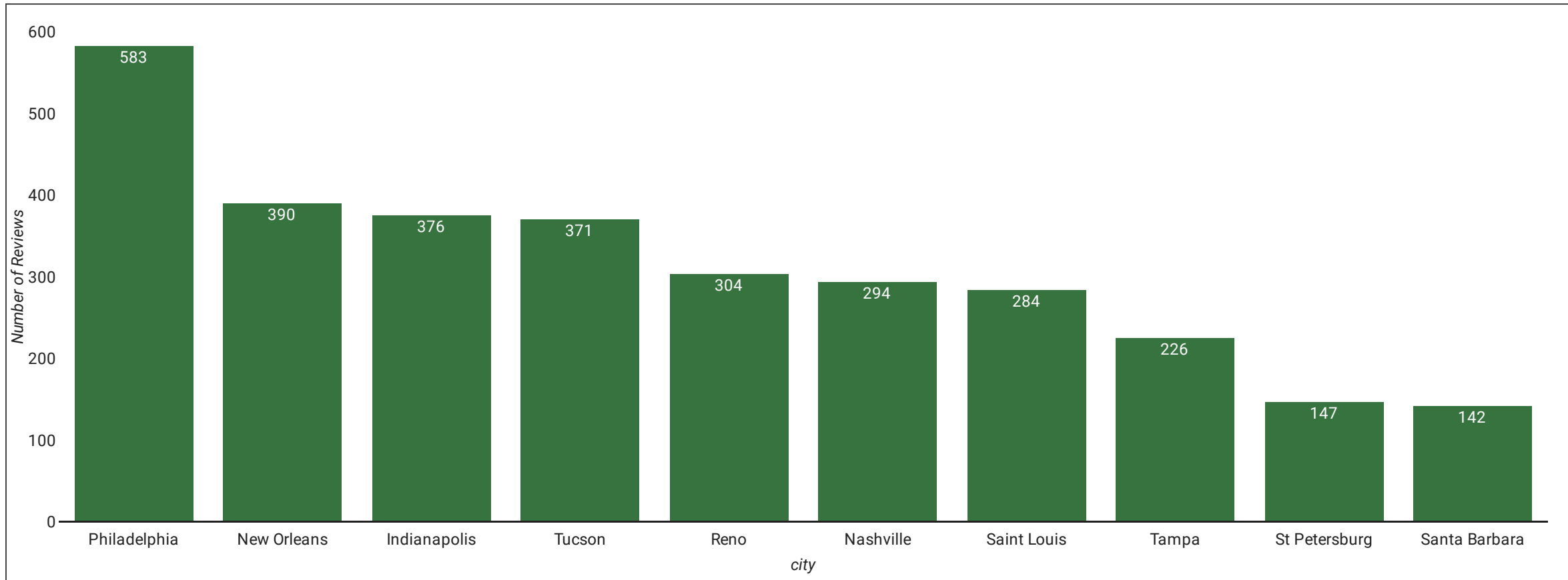


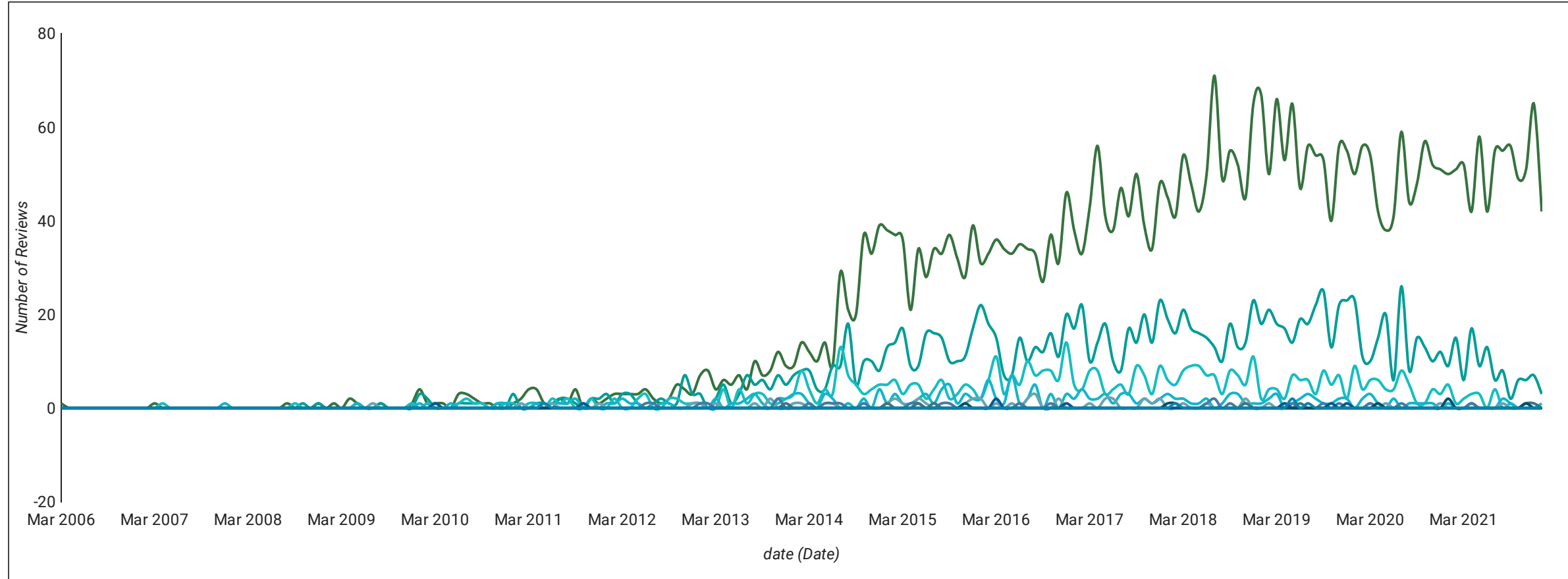
User Reviews by Month



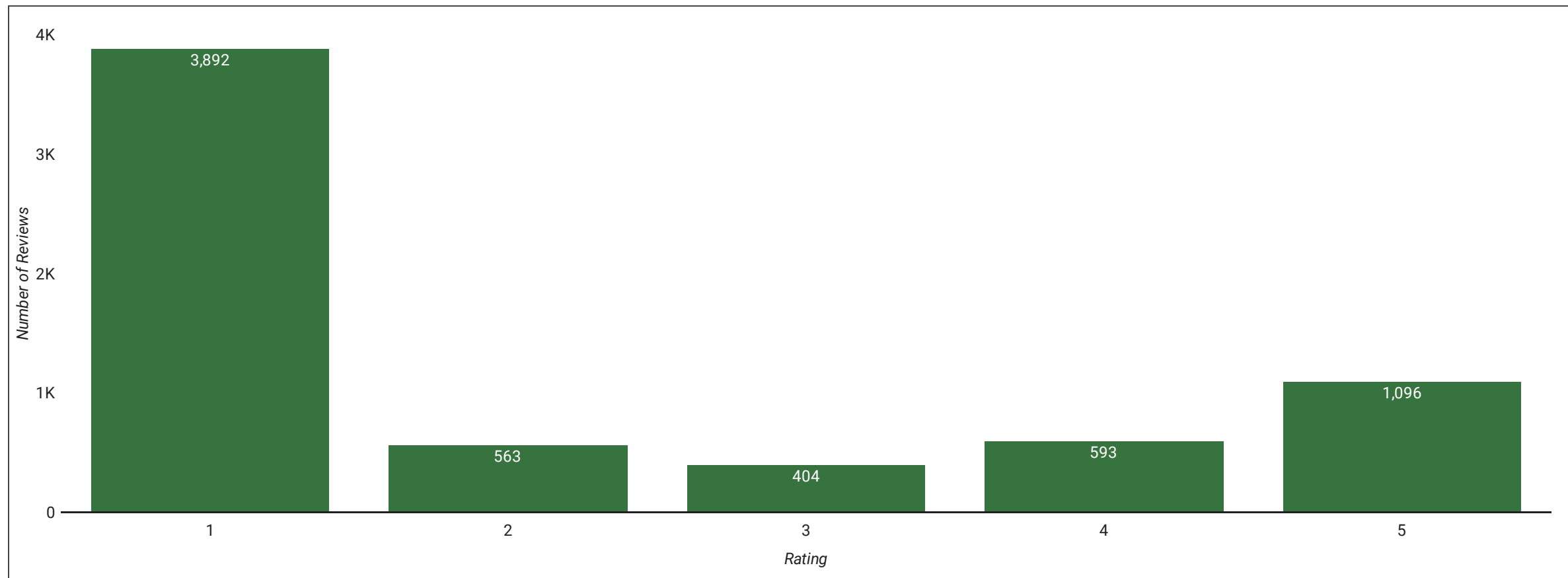
Top Cities by User Reviews



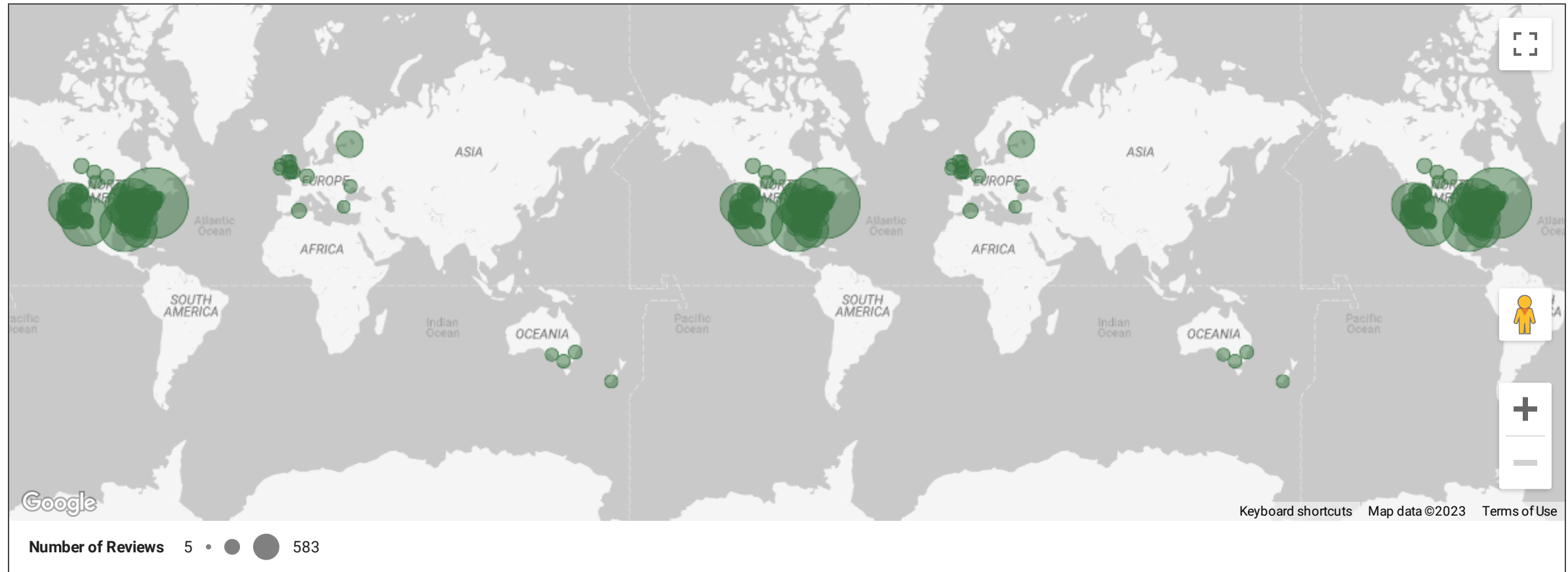
Number of Useful, Funny and Cool Reviews by Month



Distribution of User Ratings



User Reviews by Location in the US



Select date range



Automated User Review Classification (1)

City



Delivery experience : 35.67%

Customer service : 30.97%

Online ordering experience : 9.55%

Location : 8.76%

Pizza Quality : 7.81%

Value for money : 5.77%

Dietar...

Atmo...



Review ID	User ID	Business Name	Business Address	User Reviews	Machine-Learned Topic Modelling	TM Precision Rate ❶ ▾	Machine-Learned Sentiment Analysis	SA Precision Rate ❷ ▾	Extracted Keywords
HGGsGIHrd oZm2DzF5y NPLg	yGk9QoP Rh_e5Sdi e2XvwzQ	Domino's Pizza	4855 General Meyer Ave	extremely poor customer service if i could give negative stars i would the manager seems to care but that needs to be passed down to his staff which i can only speak for one female employee with nopeopleskills customer service skills no where to be found we need people who give a damn and are for helping the customer for what they come to get not feel as if we are including you at your job that you need to do which you are being paid for sounds easy right so whats the fn problem reconsider going here untilthe revampthe staff and managment	Customer service	98.33%	Negative	99.20%	customer, staff, poor, negative, star
GqjrESl0t2w Qc9gec707J A	7wif1XC8 Nwg1leXv RyKkvq	Domino's Pizza	8914 Frankford Ave	worst customer service ever put me on hold 3 times never got back on phone after the 4th time i called back the guys said i told you to hold i asked to speak to the manager who said he was the gm and said they were short staffed what did i expect them to do rude ignorant and didnt apologize	Customer service	97.36%	Negative	98.84%	time, bad, customer, hold, phone
BfGwz39LzN	3QVxV1Q	Domino's	716 South St	worst customer service never on time for example ordered	Customer service	97.98%	Negative	98.66%	time, poor customer

Select date range

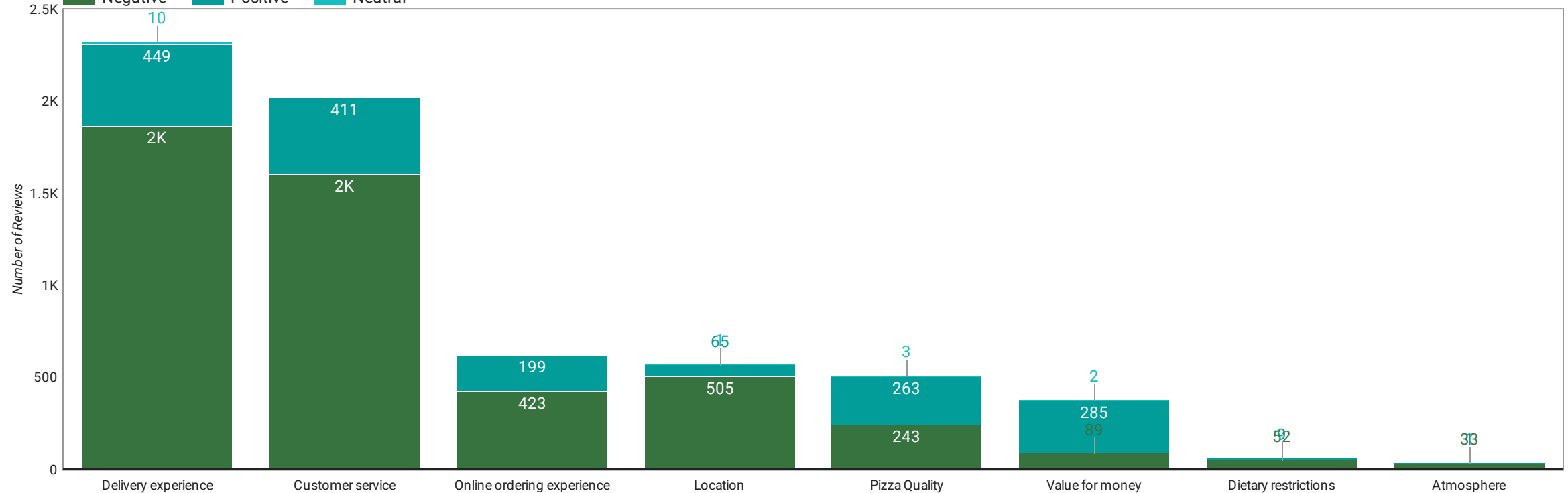


User Review Sentiment Analysis (1)

City



Negative Positive Neutral



Select date range



User Review Sentiment Analysis (2)

City



✓ **Topic Modelling**

Reviews

🔍 Type to search

✓ Delivery experience

2.3K

✓ Customer service

2K

✓ Online ordering experience

622

✓ Location

571

✓ Pizza Quality

509

✓ Value for money

376

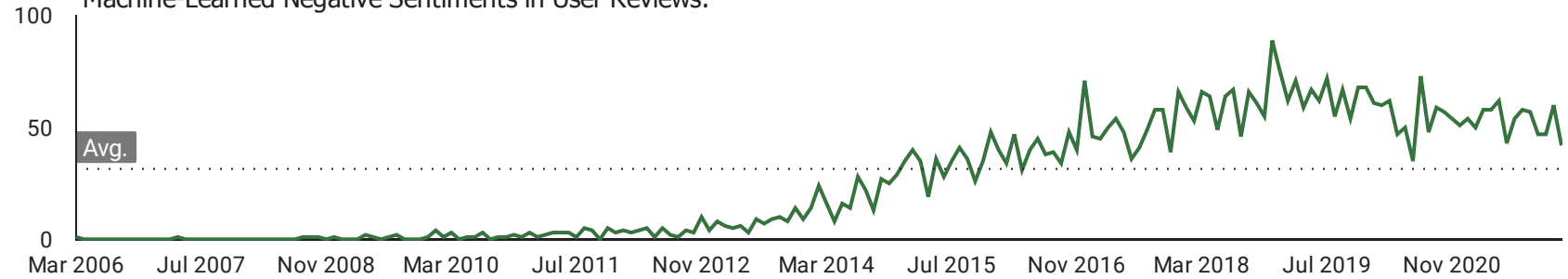
✓ Dietary restrictions

61

✓ Atmosphere

34

Machine-Learned Negative Sentiments in User Reviews:



Machine-Learned Positive Sentiments in User Reviews:

