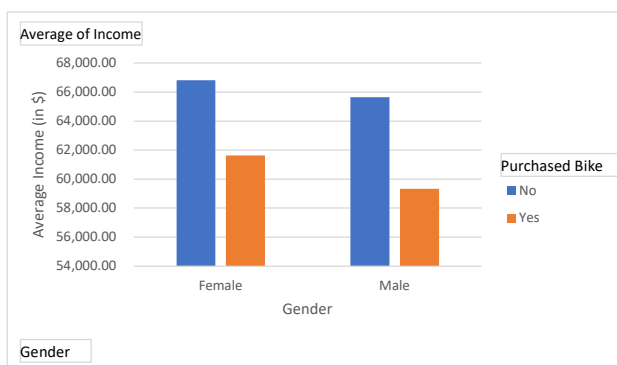
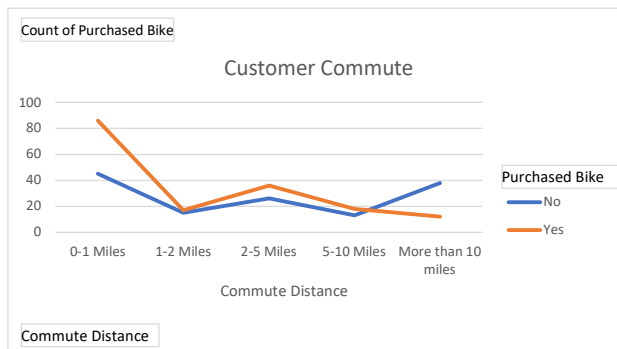


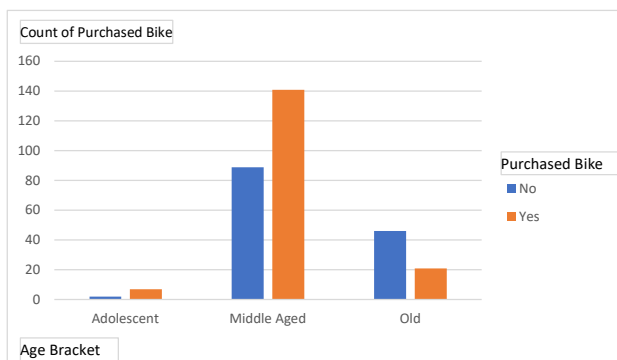
Average of Income Gender	Bike Purchased (Yes/No)		Grand Total
	No	Yes	
Female	66,818.18	61,625.00	63,972.60
Male	65,633.80	59,325.84	62,125.00
Grand Total	66,204.38	60,414.20	63,006.54



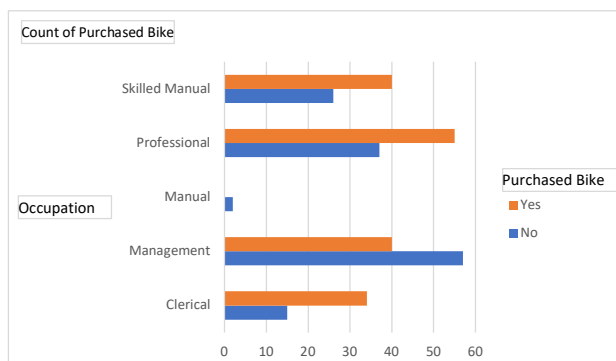
Count of Purchased Bike Commute Distance	Bike Purchased (Yes/No)		Grand Total
	No	Yes	
0-1 Miles	45	86	131
1-2 Miles	15	17	32
2-5 Miles	26	36	62
5-10 Miles	13	18	31
More than 10 miles	38	12	50
Grand Total	137	169	306



Count of Purchased Bike Age Bracket	Column Labels		Grand Total
	No	Yes	
Adolescent	2	7	9
Middle Aged	89	141	230
Old	46	21	67
Grand Total	137	169	306



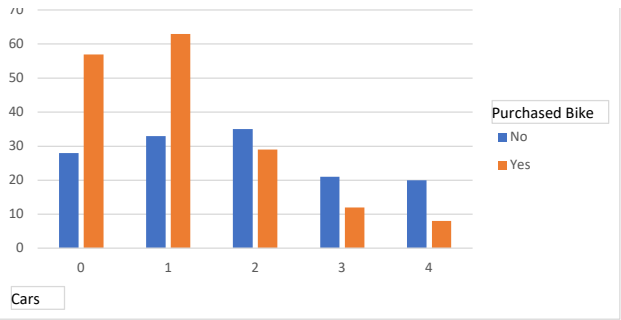
Count of Purchased Bike Occupation	Bike Purchased (Yes/No)		Grand Total
	No	Yes	
Clerical	15	34	49
Management	57	40	97
Manual	2		2
Professional	37	55	92
Skilled Manual	26	40	66
Grand Total	137	169	306



Count of Purchased Bike No of Cars Owned	Bike Purchased (Yes/No)		Grand Total
	No	Yes	



0	28	57	85
1	33	63	96
2	35	29	64
3	21	12	33
4	20	8	28
Grand Total	137	169	306



Count of Purchased Bike	Column Labels		
Row Labels	No	Yes	Grand Total
Married	88	78	166
Single	49	91	140
Grand Total	137	169	306

