

Divido – Expense Sharing Web Application

Internship Project Presentation


Presented by: Anusreya Ganesh

Date: 27-06-2025



What is Divido?

Divido simplifies shared expenses for groups, making financial management effortless. Track, split, and settle debts with friends, family, or colleagues.



Powerful Tech Stack



Python Django

Robust web framework



SQLite

Lightweight database



Django Templates

Dynamic UI rendering



Chart.js

Visual analytics

Core Features



User Authentication

Secure registration & login with OTP



User Authentication

Secure registration & login with OTP



Group Management

Create, join, and manage expense groups



Expense Splitting

Flexible splitting options & automated settlements



Dashboard Analytics

Visual insights into spending habits



Financial Tracking

Clear overview of transactions and dues



Light/Dark theme toggle

improved visual comfort and accessibility

Architecture: MVT Pattern

1

Model

Data layer (Django ORM)

2

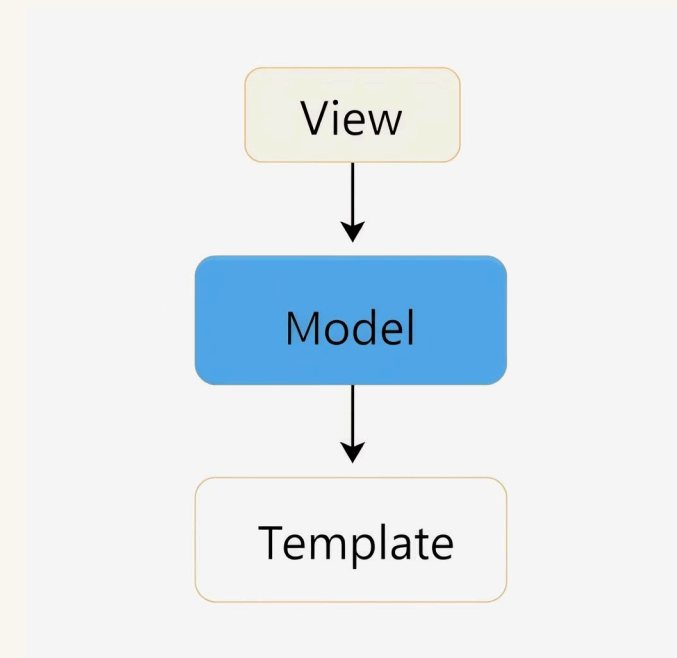
View

Business logic & data processing

3

Template

User interface (dynamic HTML)



Divido leverages Django's MVT pattern for a clean, scalable, and maintainable codebase. The ORM handles database interactions, while dynamic templates ensure a responsive user experience.

Key Data Models

The application's core functionality is built upon these interconnected models:

| | |
|--------------|--|
| User | Authentication and profile data |
| Group | Container for shared expenses |
| GroupMembers | Defines members within a group |
| Split | Individual expense details and divisions |
| Payer | Records who paid for what |
| Settlement | Tracks outstanding dues between members |

Group Overview

[← Back to Groups](#)

grp1
trip to Budapest

↑

Newest First

▼

▼

All

▼

-- Select --

▼

₹1000.00

₹15000.00

₹10000.00

Add a New Split

Amount: ₹

Description:

Split Type:
Equal

Create Split

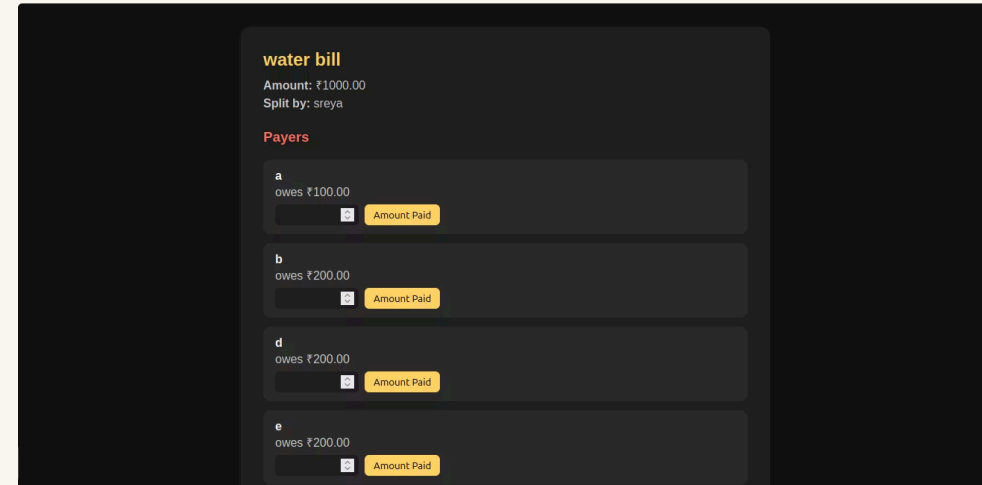
To Be Paid
₹8700.00

To Pay
₹0.00

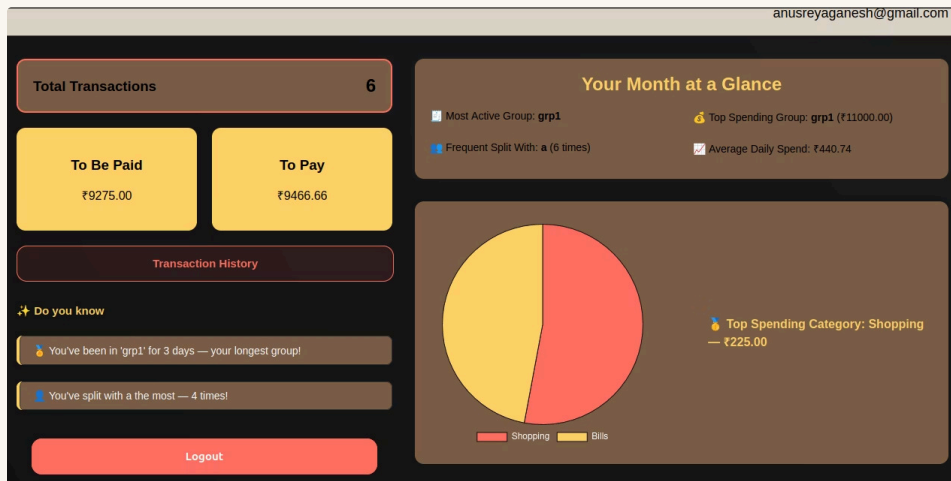
- View all expenses shared within a group
- See total amount spent and individual contributions
- Access admin actions like adding/removing members
- Track group members and their payment status

Split Overview

- View detailed breakdown of a single expense
- See who paid and who owes how much
- Track settlements made toward the split
- Supports partial payments and real-time due updates



Dashboard & Analytics



Month at a Glance

Overview of monthly spending

Financial Summary

Quick view of "To Pay" vs. "To Be Paid"

Visual insights from Chart.js help users understand their spending patterns and manage their finances effectively.

Future Enhancements



Payment Gateway

Direct settlements



Image Uploads

Attach receipts



Ratings & Reviews

User feedback



Notifications System:

In-app or email notifications



Enhanced Security

Two-Factor Authentication



Performance

Optimization