



Airbnb Listing in Chicago & New OrLens : Overvie..

Neighbourhood Group
■ chicago
■ New orlens

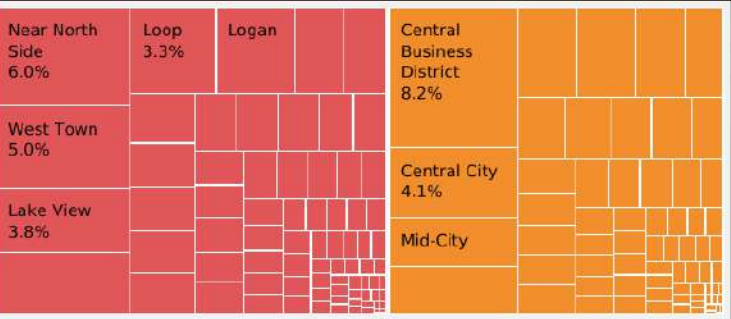
Airbnb Listing by Chicago & New_orlens

Total Airbnb.. 15,387 Total Price 2.975.520

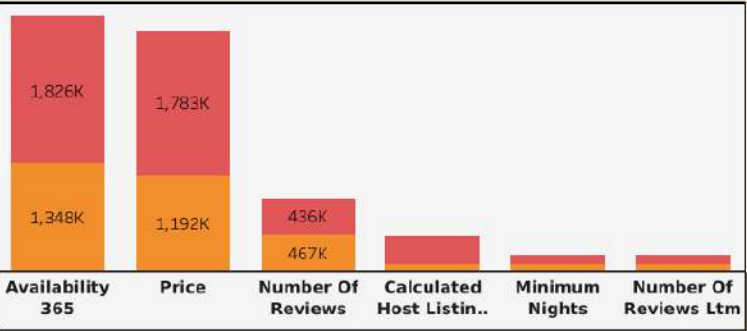
Neighbourhood Group All

Neighbourhood Group	Price	Running Sum of Price ..
chicago	1,783,321	1,783,321
New orlens	1,192,199	2,975,520

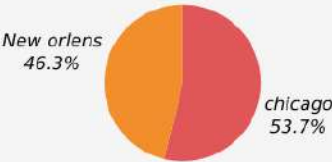
No. of Listing distribution w.r.t. Neighbourhood



Neighbourhood group Distribution



Neighbourhood group Distribution

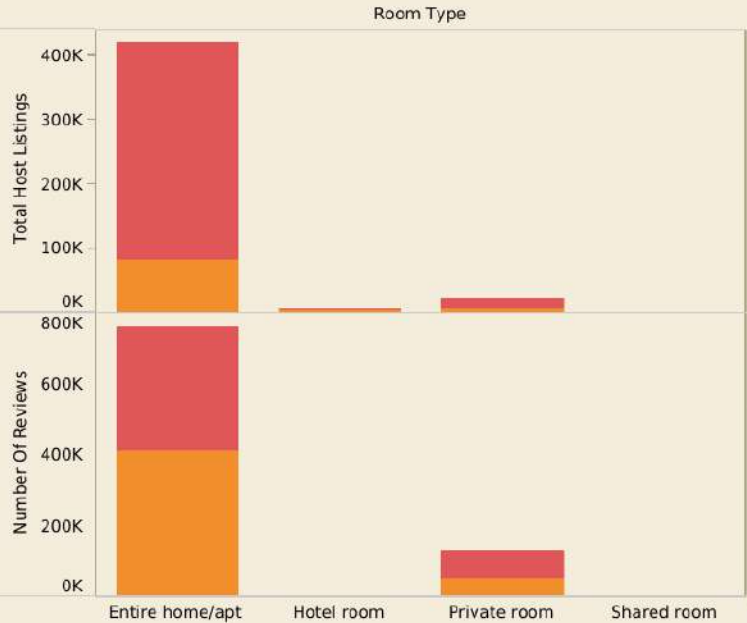




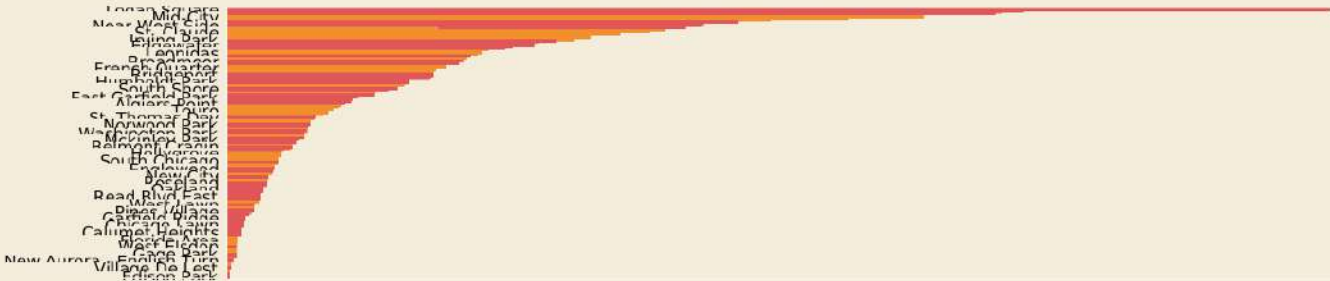
Airbnb Listing in Chicago & New Orleans : Property Analysis

Neighbourhood Group
chicago
New orleans
All

Host Listing & Room type Distribution



Top 10 Popular Neighbourhood



Year Wise Room Demand

Room Type	% of Host Id	2024	2023	2022	2021	2020	2019	2018	2017	2016	2015
Entire home/apt	10%	~10K	~10K	~10K	~10K	~10K	~10K	~10K	~10K	~10K	~10K
Hotel	10%	~10K	~10K	~10K	~10K	~10K	~10K	~10K	~10K	~10K	~10K
Private	10%	~10K	~10K	~10K	~10K	~10K	~10K	~10K	~10K	~10K	~10K
Shared	10%	~10K	~10K	~10K	~10K	~10K	~10K	~10K	~10K	~10K	~10K

Distribution of Rooms





Airbnb Listing in Chicago & New Orleans : Pricing Analysis

Neighbourhood Group
All

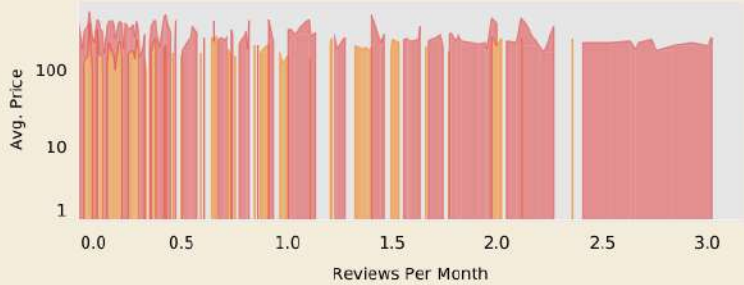
Neighbourhood Group
chicago
New orleans

Price
3,541.663437022 to 1,508,087.25395206

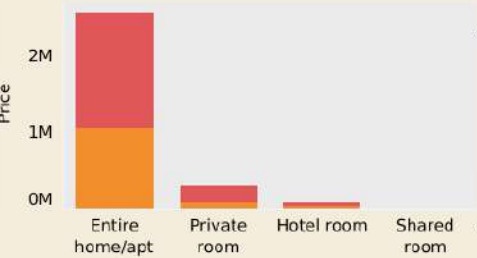
Neighbourhood w.r.t. price



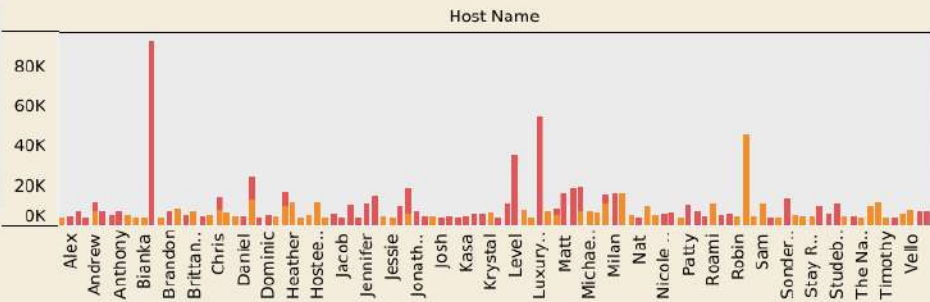
Reviews w.r.t. price



Price belongs to Properties



Price Impacting Hosts

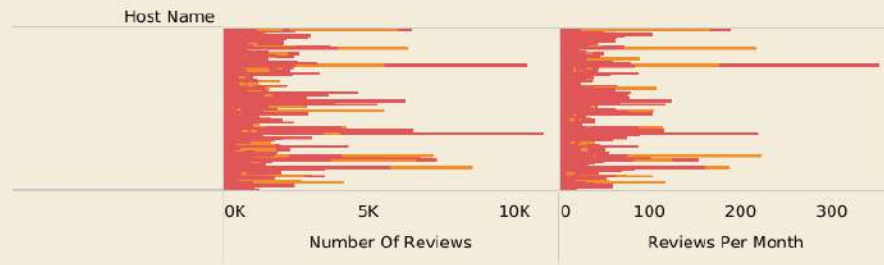





Airbnb Listing in Chicago & New Orleans : Host Analysis

Neighbourhood Group
chicago
New orleans
Neighbourhood Group
All

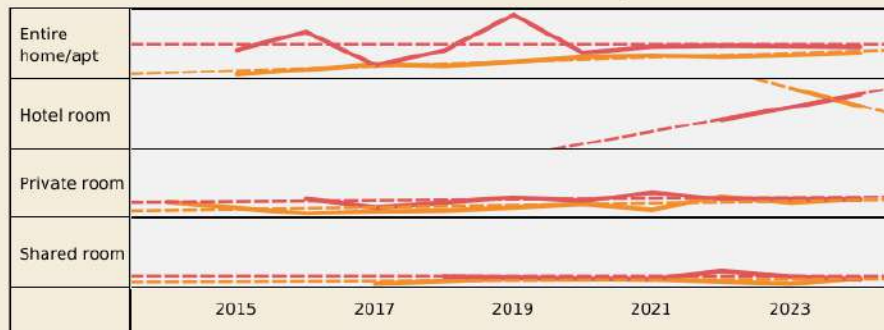
Relationship w.r.t. Host & Reviews



Corelation between Price w.r.t. Host name



Room wise distribution w.r.t. Price & reviews per month



Distribution of Host

