

2023

2024

2025

Jan

Feb

Mar

Apr

May

Jun

Jul

Aug

Sep

Oct

Nov

Dec

Product Name

Baseball Glove

Basketball

Boxing Gloves

Climbing Rope

Cycling Helmet

Dumbbells

Fitness Tracker

Football Helmet

Golf Clubs

Hockey Stick

Ice Skates

Kayak

Running Shoes

Ski Boots

Soccer Ball

Surfboard

Swim Goggles

Tennis Racket

Volleyball

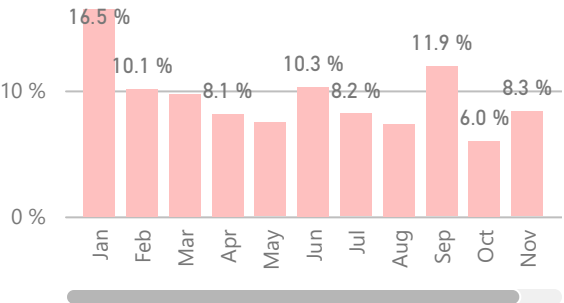
Yoga Mat

Conversion

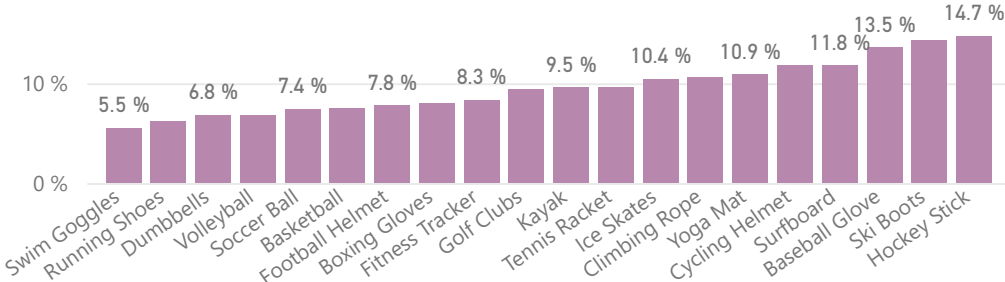
9.5 %

Conversion Rate

Conversion Rate by Month



Conversion Rate by Product Name



Social Media

90,79,276

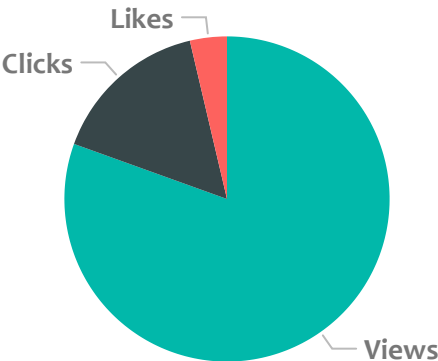
Views

17,85,010

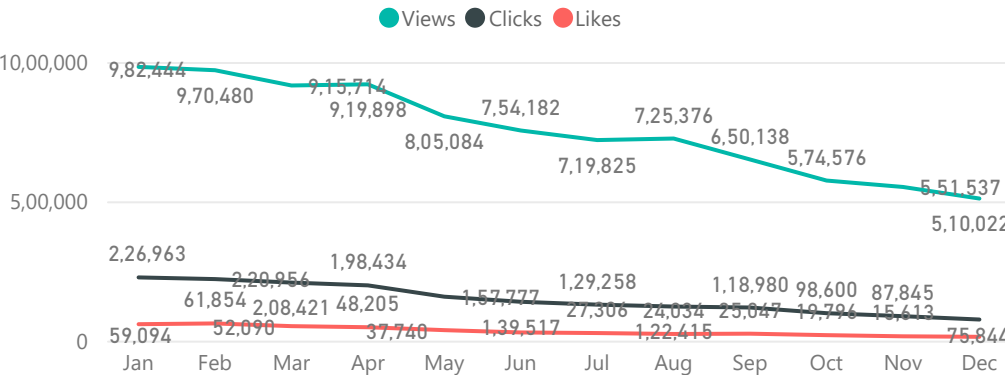
Clicks

4,14,122

Likes



Views, Clicks and Likes by MonthNameShort

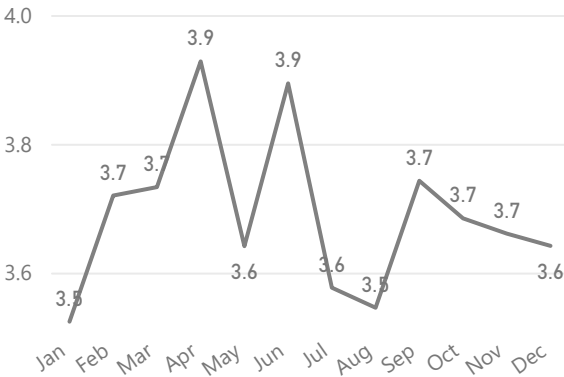


Customer Reviews

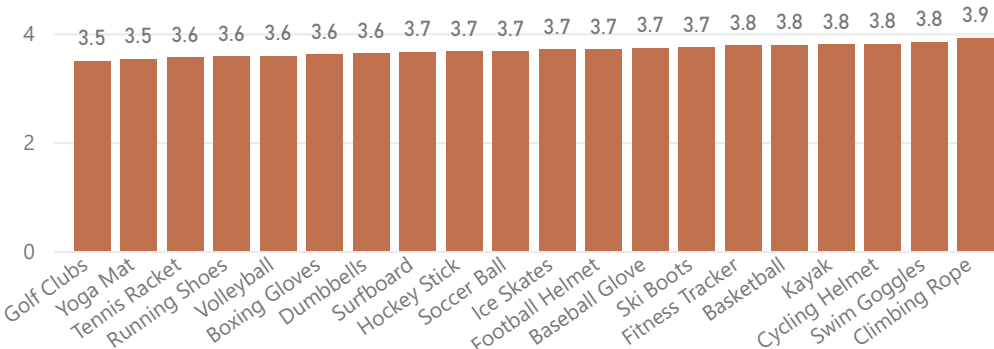
3.7

Rating (Average)

Rating (Average) by Month



Rating (Average) by Product Name



```

7      ContentID,
8      CampaignID,
9      ProductID,
10     UPPER(REPLACE(ContentType, 'Social media', 'SOCIAL MEDIA')) AS ContentType,
11     LEFT(ViewsClicksCombined, CHARINDEX('-', ViewsClicksCombined) - 1) AS Views,
12     RIGHT(ViewsClicksCombined, LEN(ViewsClicksCombined) - CHARINDEX('-', ViewsClicksCombined)) AS Clicks,
13     Likes, -- no comma after this if it is not the last column
14     FORMAT(CONVERT(DATE, EngagementDate), 'dd.MM.yyyy') AS EngagementDate
15 FROM dbo.engagement_data

```

100 % No issues found

Ln: 16 Ch: 35 SPC CRLF

Results Messages

	EngagementID	ContentID	Content Type	Likes	EngagementDate	CampaignID	ProductID	ViewsClicksCombined
1	1	39	Blog	190	2023-08-30	1	9	1883-671
2	2	48	Blog	114	2023-03-28	18	20	5280-532
3	3	16	video	32	2023-12-08	7	14	1905-204
4	4	43	Video	17	2025-01-21	19	20	2766-257
5	5	16	newsletter	306	2024-02-21	6	15	5116-1524
6	6	32	Socialmedia	648	2023-06-18	18	19	8237-1641
7	7	33	SOCIALMEDIA	1	2025-10-01	12	2	750-34
8	8	47	Blog	1	2025-03-31	17	6	891-35

	EngagementID	ContentID	CampaignID	ProductID	ContentType	Views	Clicks	Likes	EngagementDate
1	1	39	1	9	BLOG	1883	671	190	30.08.2023
2	2	48	18	20	BLOG	5280	532	114	28.03.2023
3	3	16	7	14	VIDEO	1905	204	32	08.12.2023
4	4	43	19	20	VIDEO	2766	257	17	21.01.2025
5	6	32	18	19	SOCIALM...	8237	1641	648	18.06.2023
6	7	33	12	2	SOCIALM...	750	34	1	01.10.2025
7	8	47	17	6	BLOG	891	35	1	31.03.2025
8	9	48	13	16	BLOG	5571	1527	123	19.03.2024
9	10	4	15	15	BLOG	4370	207	25	03.12.2023