

Outlet Location...

All

Outlet Size

All

Item Type

All



1.20M

TOTAL SALES



140.99

AVG SALES



9K

NO OF ITEMS



3.92

AVG RATING



TOTAL SALES

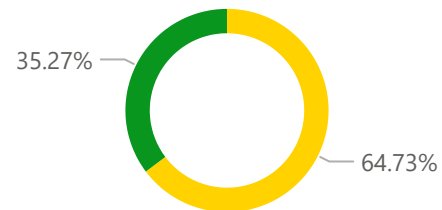
AVG SALES

NO OF ITE...

AVG RATING

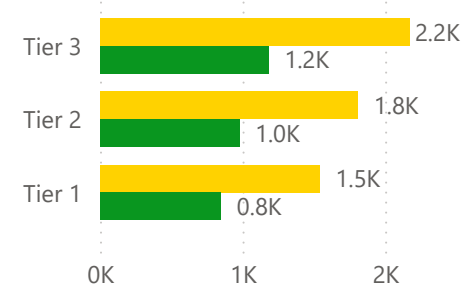
FAT CONTENT

Low Fat Regular

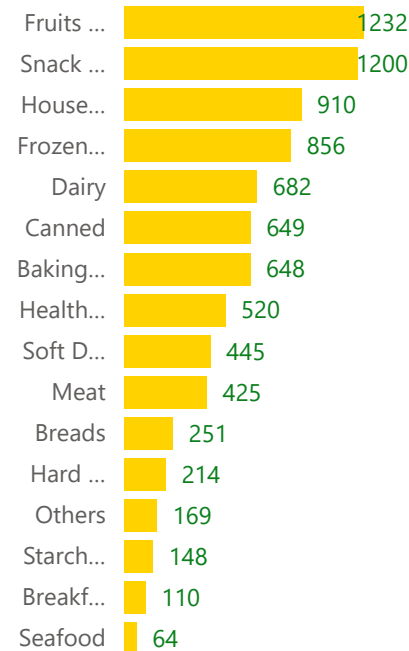


OUTLET LOCATION

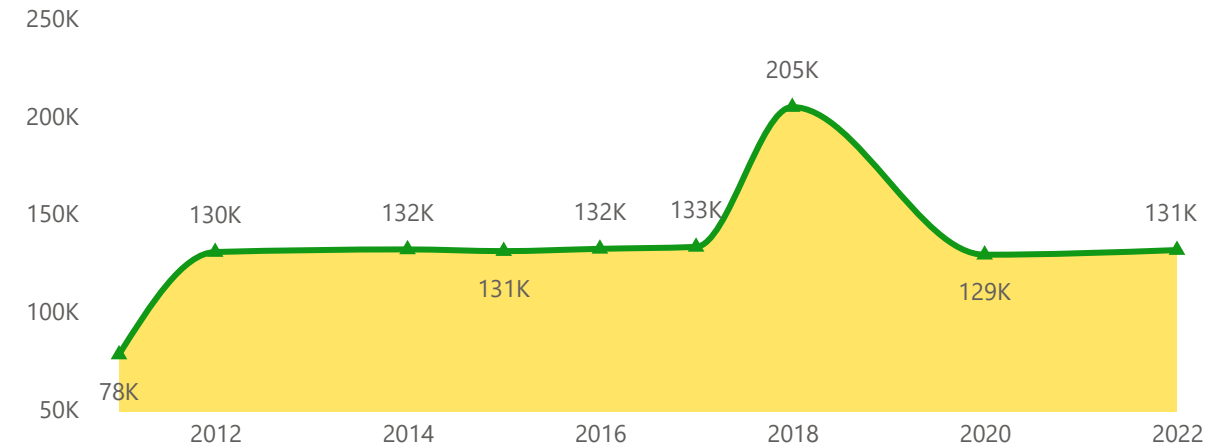
Low Fat Regular



ITEM TYPE

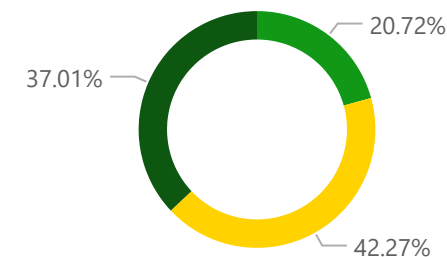


ESTABLISHMENT YEAR

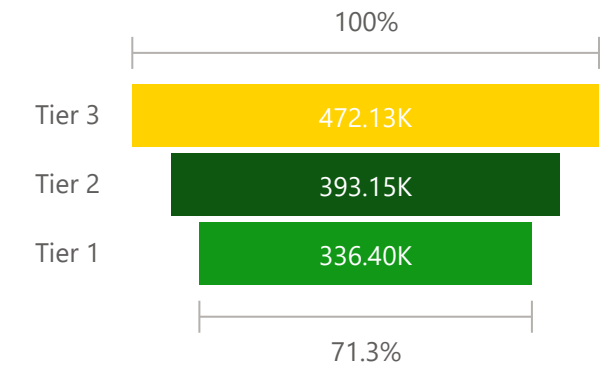


OUTLET SIZE

High Medium Small



OUTLET LOCATION



Outlet Type	TOTAL SALES	AVG SALES	NO OF ITEMS	AVG RATING
Grocery Store	1,51,939.15	140.29	1083	3.93
Supermarket Type1	7,87,549.89	141.21	5577	3.92
Supermarket Type2	1,31,477.78	141.68	928	3.93
Supermarket Type3	1,30,714.67	139.80	935	3.91
Total	12,01,681.49	140.99	8523	3.92

**blinkit**

India's Last Minute App

1.20M



TOTAL SALES

140.99



AVG SALES

9K



NO OF ITEMS

3.92



AVG RATING

TOTAL SALES

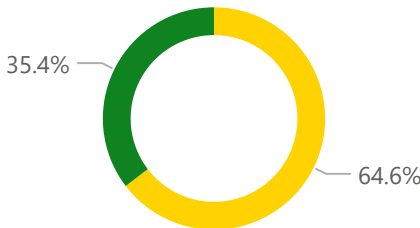
AVG SALES

NO OF ITEMS

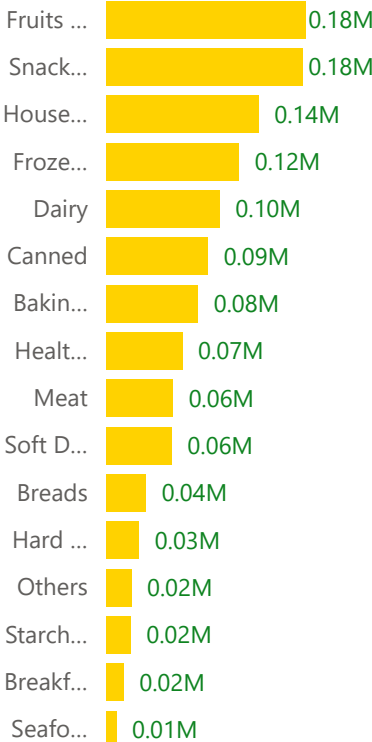
AVG RATING

FAT CONTENT

● Low Fat ● Regular

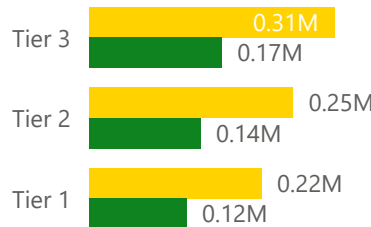


ITEM TYPE



OUTLET LOCATION

Item ... ● Low Fat ● Regular



0.0M

0.2M

0.4M

0.0M

0.1M

0.2M