

1st KPI's

TOTAL WINNERS
539

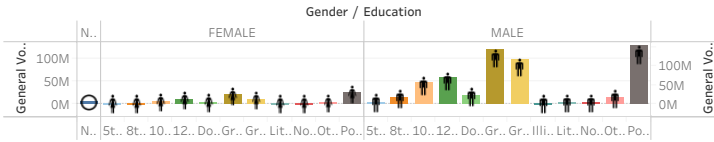
2nd KPI's

TOTAL CRIMINAL CASES
2,018

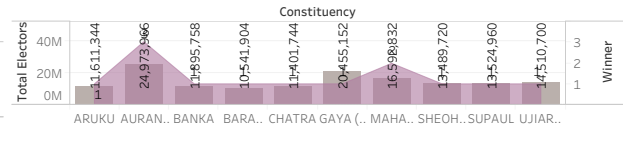
3rd KPI's

TOTAL VOTES
594,240,703

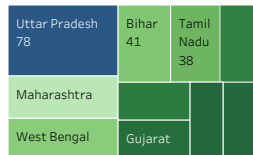
Gender & educational Wise General Votes.



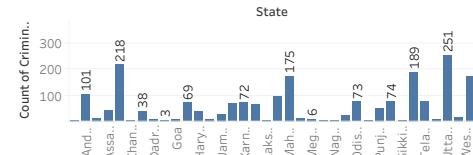
constituency wise Winners and Electors




State wise Winner



State wise Criminal Cases



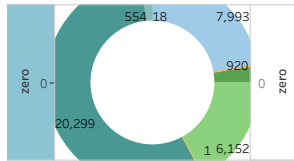
State wise General Votes and Postal Votes.



party wise
winner



Party Wise Postal Votes



Winners by Education and Category.

Category	Education											Not Available	Others
	Null	5th Pass	8th Pass	10th Pass	12th Pass	Doctora..	Gradua..	Graduat e Profe..	Illiterate	Literate			
Null	0												
GENERAL		2	8	35	49	17	103	73	1	1	0	14	
SC		1	3	8	10	6	18	12	0	1	0	1	
ST		1	1	2	10	0	11	14	0	0	0	2	