

Plugging into the Future: An Exploration of Electricity Consumption Patterns

A PROJECT REPORT

Submitted by

SRIMAN SANJAI S 20203131522115

SOWMIYA 20203131522114

SUMISHA 20203131522116

VISHWA VV 20203131522117

IN PARTIAL FULFILLMENT FOR THE AWARD OF THE DEGREE
OF
BACHELOR OF SCIENCE
IN
PHYSICS



PIONEER KUMARASWAMY COLLEGE

NAGERCOIL-629 003

MANONMANIAM SUNDARANAR UNIVERSITY

TIRUNELVELI-627 012

APRIL-2023

CONTENTS

1. INTRODUCTION

1.1. OVERVIEW

1.2. PURPOSE

2. PROBLEM DEFINITION & DESIGN THINKING

2.1. EMPATHY MAP

2.2. IDEATION & BRAINSTORMING MAP

3. RESULT

4. ADVANTAGES & DISADVANTAGES

5. APPLICATIONS

6. CONCLUSION

7. FUTURE SCOPE

1. INTRODUCTION

1.1. OVERVIEW:

Electricity consumption patterns refer to the way in which electricity is used by different individuals, households, industries, and countries over a certain period. Here's an overview of electricity consumption patterns:

Residential: Residential electricity consumption typically includes lighting, heating and cooling systems, refrigeration, and other appliances such as TVs, computers, and smartphones. It varies significantly depending on factors such as location, weather, and household size.

Commercial: Commercial electricity consumption refers to the use of electricity by businesses such as offices, hospitals, schools, and shops. It includes lighting, air conditioning, heating, refrigeration, and other equipment such as computers and printers.

Industrial: Industrial electricity consumption refers to the use of electricity in manufacturing, processing, and other industrial processes. It includes energy-intensive processes such as smelting, refining, and other industrial processes that require high energy inputs.

Transportation: Transportation electricity consumption includes electric vehicles and public transportation systems such as trains and subways.

Renewable energy: Renewable energy consumption refers to the use of electricity generated from renewable sources such as wind, solar, and hydropower.

Non-renewable energy: Non-renewable energy consumption refers to the use of electricity generated from non-renewable sources such as coal, natural gas, and oil.

Overall, electricity consumption patterns vary depending on the location, economic conditions, energy policies, and individual behaviors. However, there is a growing trend towards sustainable energy use, with more focus on renewable energy sources and energy-efficient technologies.

1.2. PURPOSE:

Analyzing electricity consumption patterns can have several purposes, including:

Understanding Energy Usage: By analyzing electricity consumption patterns, individuals, businesses, and governments can gain a better understanding of how energy is being used in different contexts. This information can help identify areas where energy consumption can be reduced or optimized.

Identifying Opportunities for Energy Savings: By analyzing electricity consumption patterns, it is possible to identify areas where energy can be saved. This information can be used to implement energy-saving measures, such as improving insulation, upgrading appliances, or changing lighting systems.

Predicting Energy Demand: By analyzing historical electricity consumption patterns, it is possible to predict future energy demand. This information can be used to plan for future energy supply, such as building new power plants or investing in renewable energy sources.

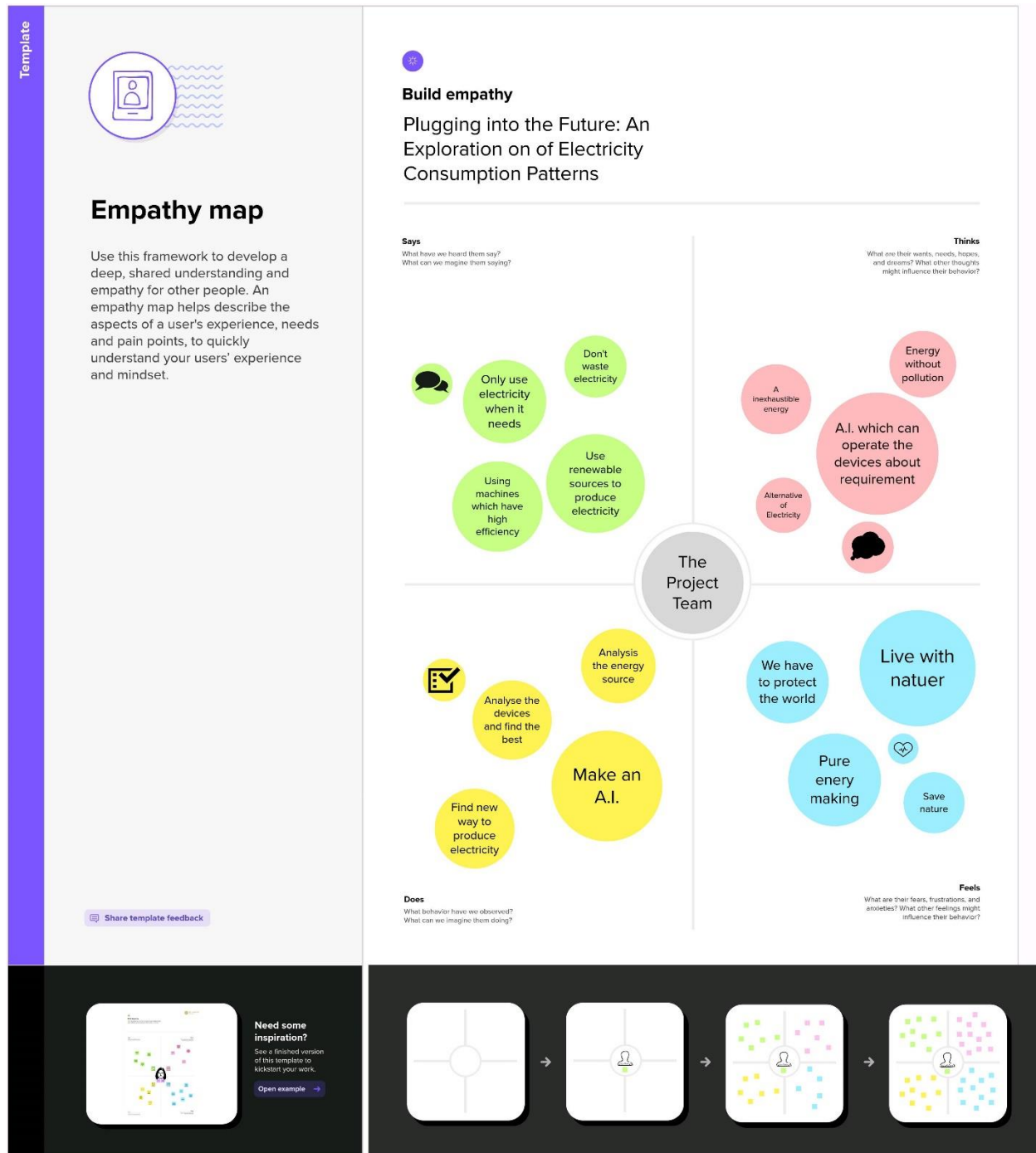
Monitoring Energy Efficiency: By analyzing electricity consumption patterns over time, it is possible to monitor the effectiveness of energy efficiency measures. This information can be used to identify areas where additional measures are needed, or to track the progress of existing measures.

Billing and Budgeting: Electricity consumption patterns are used by utility companies to bill customers for their energy usage. Businesses and households can also use this information to budget for their energy costs and make decisions about energy use.


Overall, analyzing electricity consumption patterns is essential for managing energy use effectively and efficiently. It helps individuals, businesses, and governments make informed decisions about energy use, reduce energy costs, and minimize environmental impact.

2. PROBLEM DEFINITION & DESIGN THINKING

2.1. EMPATHY MAP:

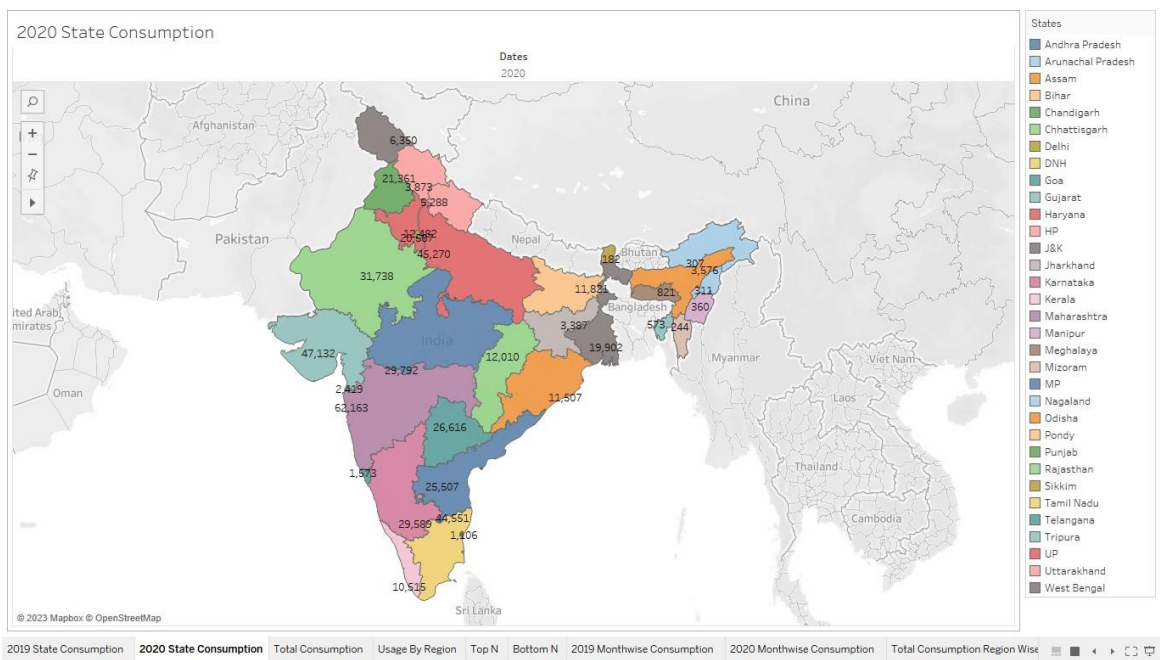
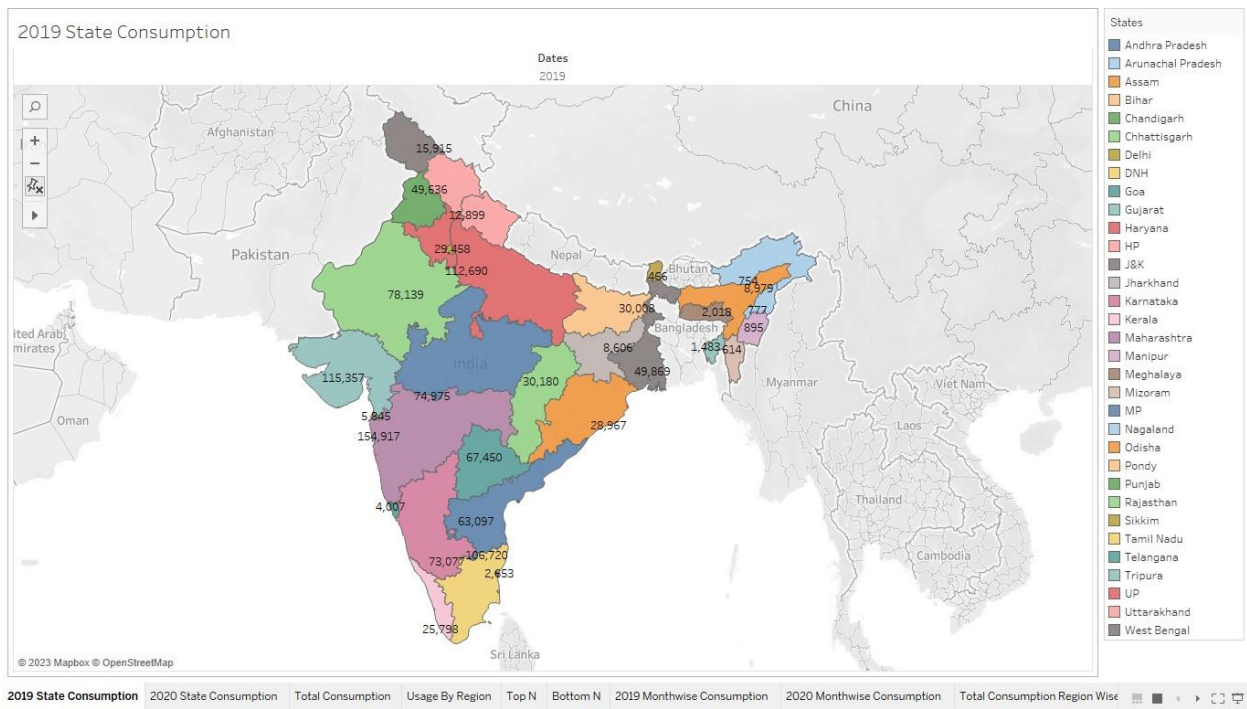


2.2. IDEATION & BRAINSTORMING MAP:

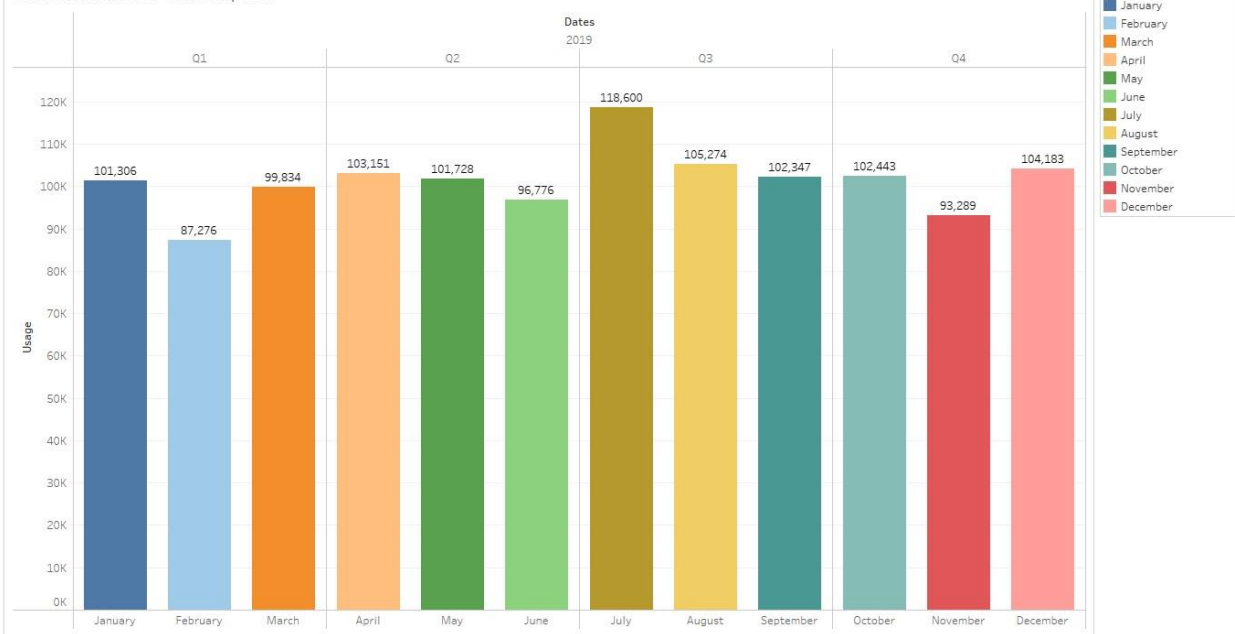


3. RESULT:

VISUALIZATION:

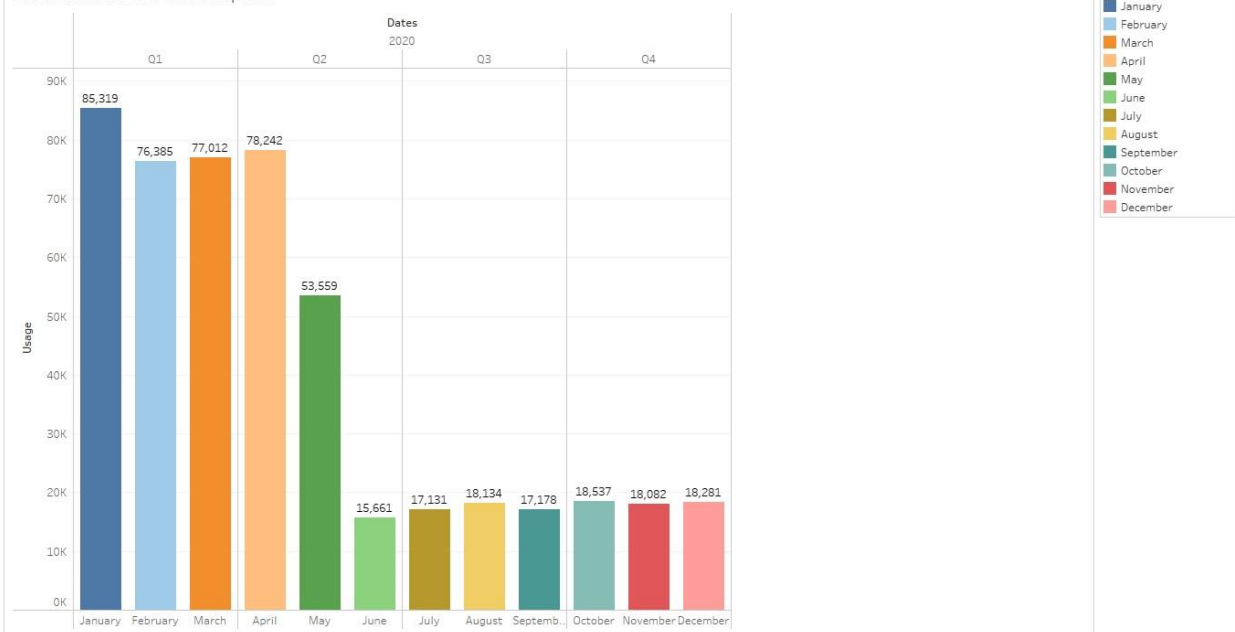


2019 Monthwise Consumption



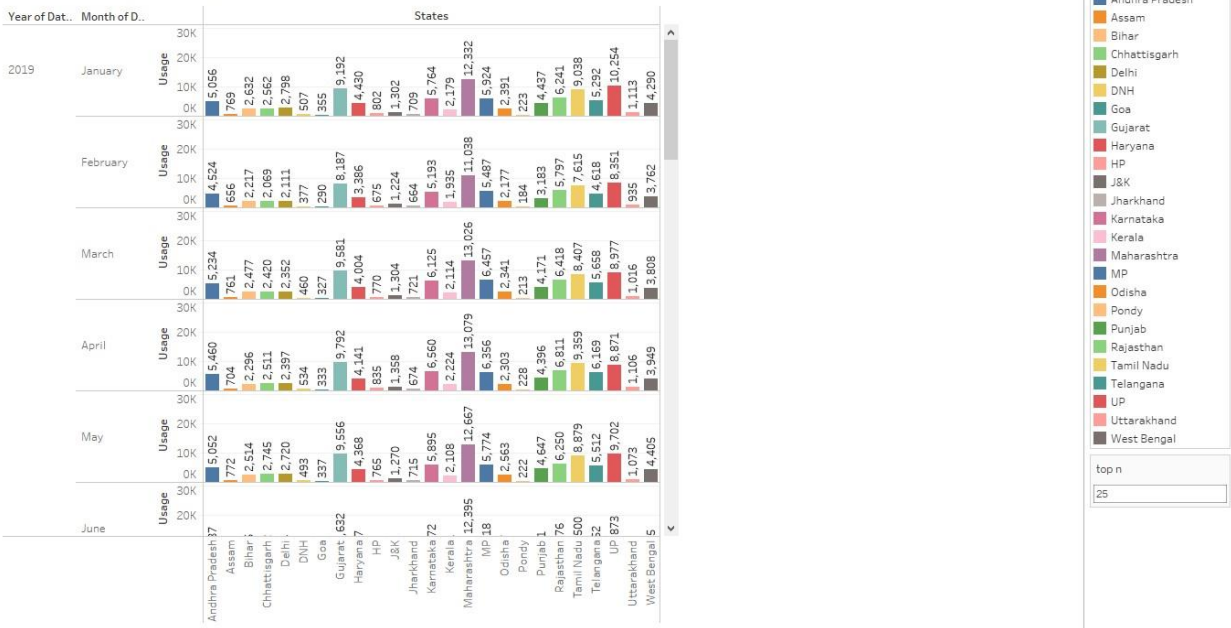
[2019 State Consumption](#)
[2020 State Consumption](#)
[Total Consumption](#)
[Usage By Region](#)
[Top N](#)
[Bottom N](#)
[2019 Monthwise Consumption](#)
[2020 Monthwise Consumption](#)
[Total Consumption Region Wise](#)

2020 Monthwise Consumption



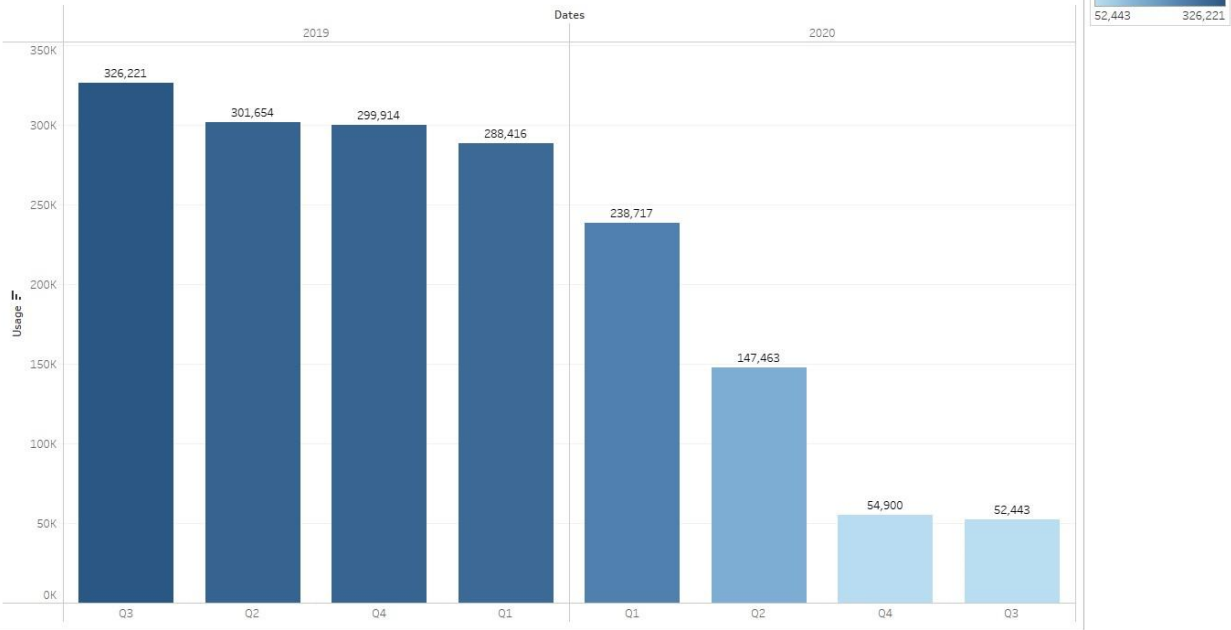
[2019 State Consumption](#)
[2020 State Consumption](#)
[Total Consumption](#)
[Usage By Region](#)
[Top N](#)
[Bottom N](#)
[2019 Monthwise Consumption](#)
[2020 Monthwise Consumption](#)
[Total Consumption Region Wise](#)

Month wise Top consumption



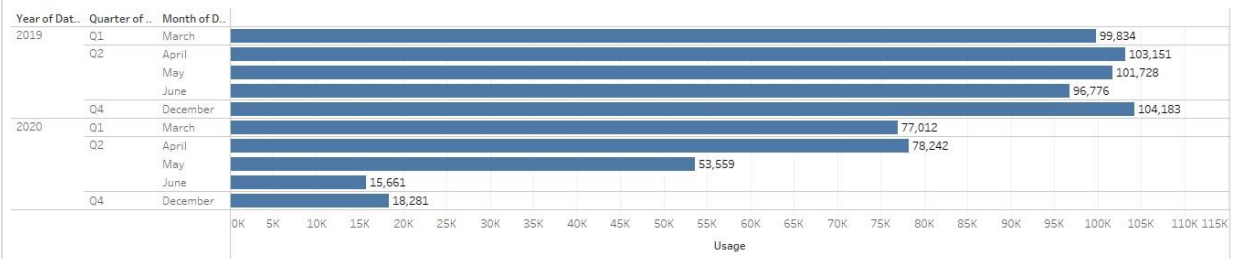
ption Usage By Region Top N Bottom N 2019 Monthwise Consumption 2020 Monthwise Consumption Total Consumption Region Wise Usage Before and After Lokdown Month wise Top consumption

Quarter Usage



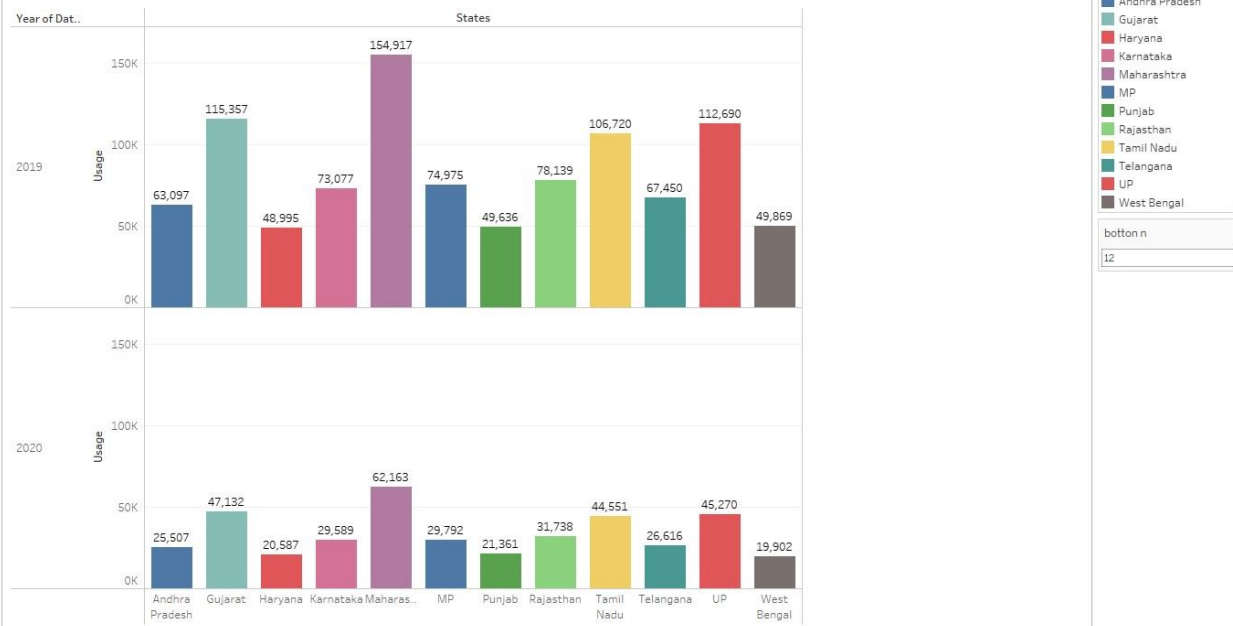
ie Consumption 2020 Monthwise Consumption Total Consumption Region Wise Usage Before and After Lokdown Month wise Top consumption Region wise State Usage Usage by region Quarter Usage

Usage Before and After Lokdown

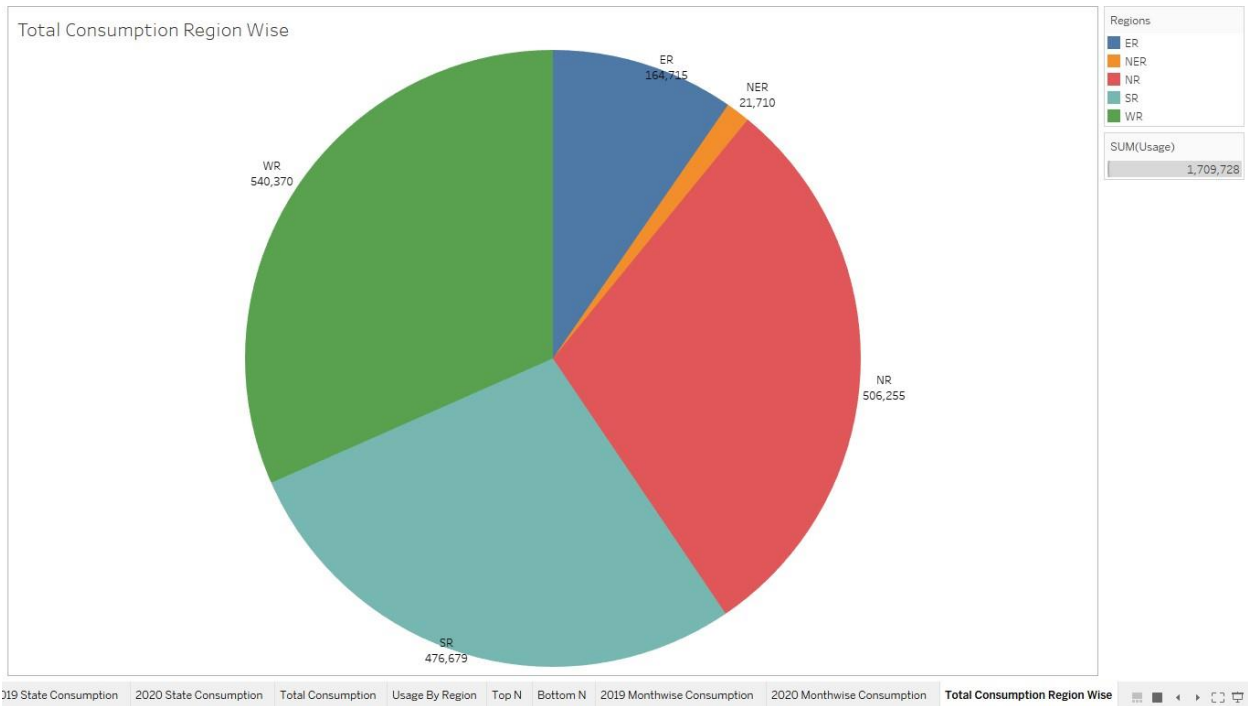
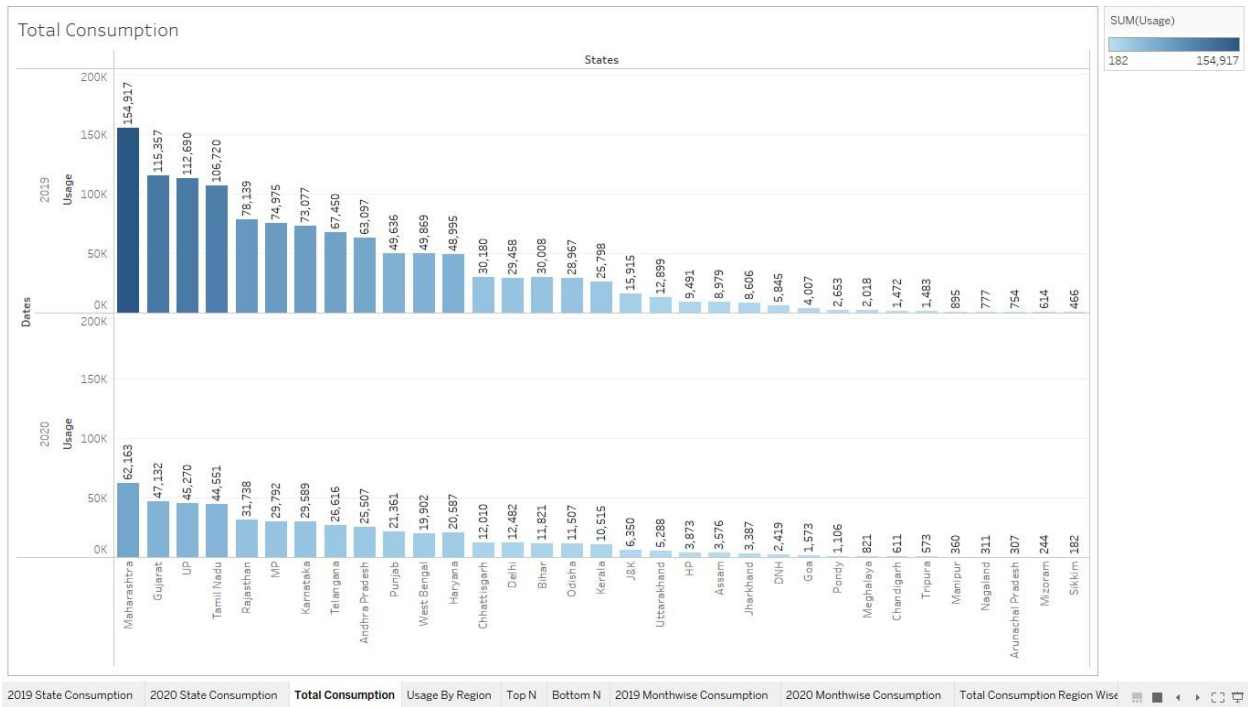


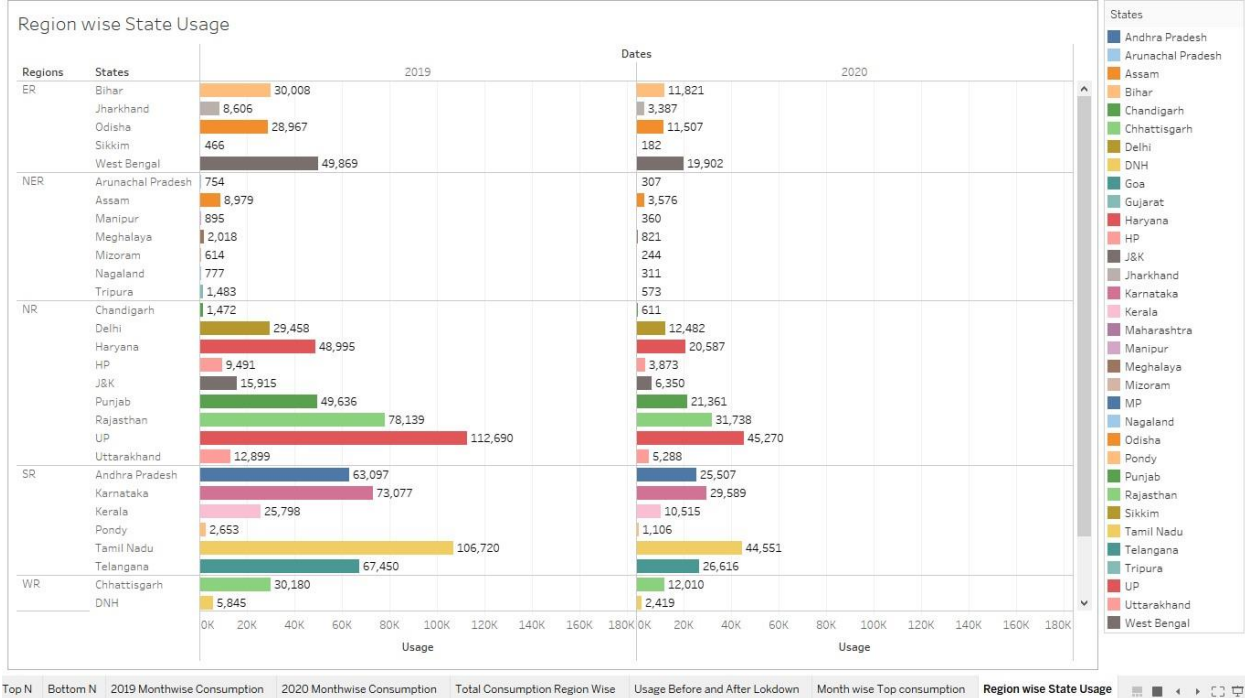
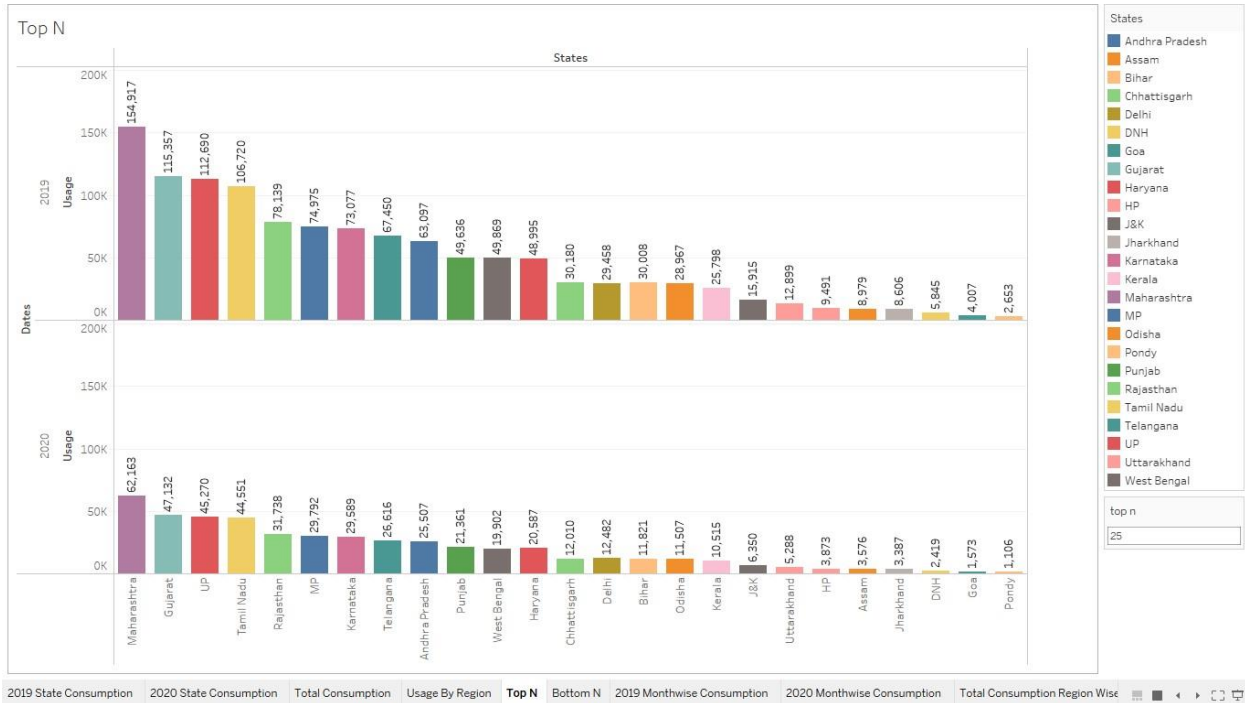
[e Consumption](#)
[Total Consumption](#)
[Usage By Region](#)
[Top N](#)
[Bottom N](#)
[2019 Monthwise Consumption](#)
[2020 Monthwise Consumption](#)
[Total Consumption Region Wise](#)
[Usage Before and After Lokdo...](#)

Bottom N

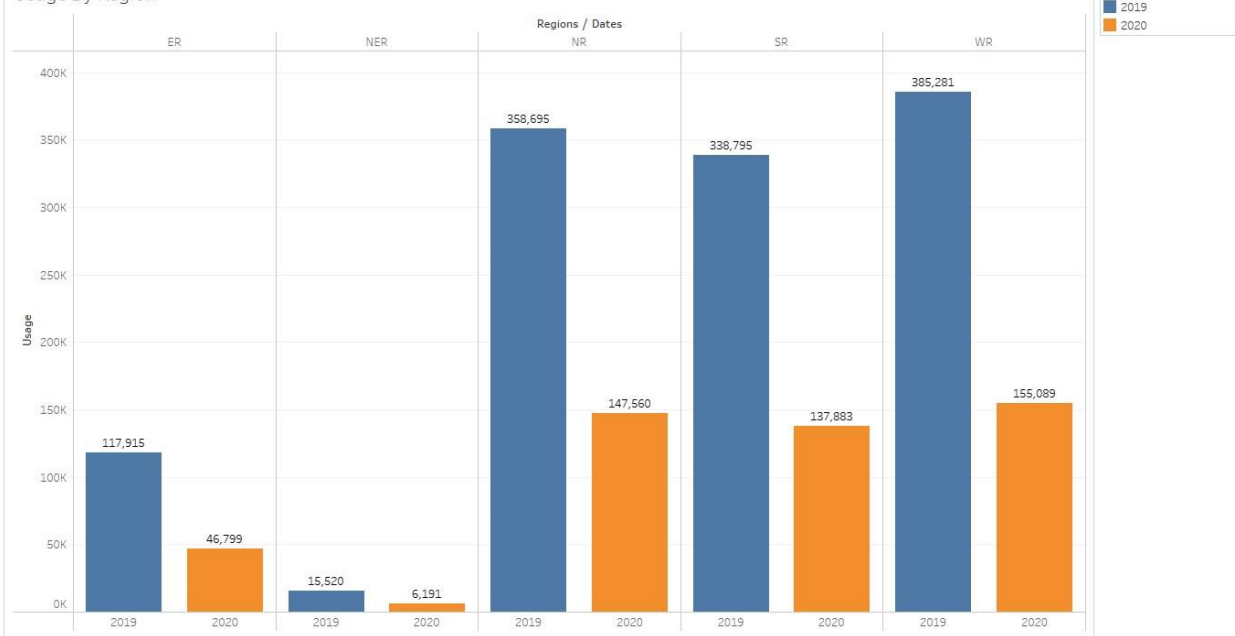


[2019 State Consumption](#)
[2020 State Consumption](#)
[Total Consumption](#)
[Usage By Region](#)
[Top N](#)
[Bottom N](#)
[2019 Monthwise Consumption](#)
[2020 Monthwise Consumption](#)
[Total Consumption Region Wise](#)



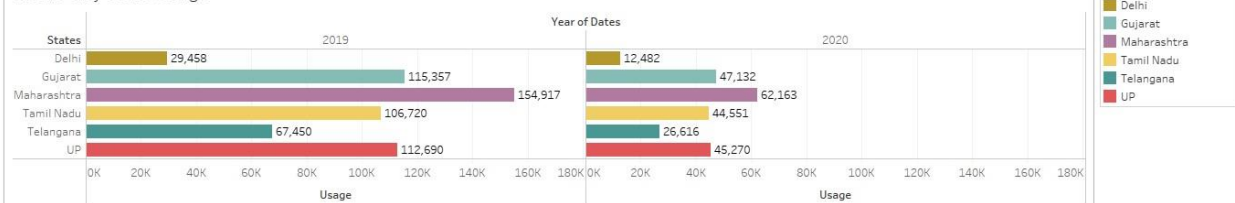


Usage By Region



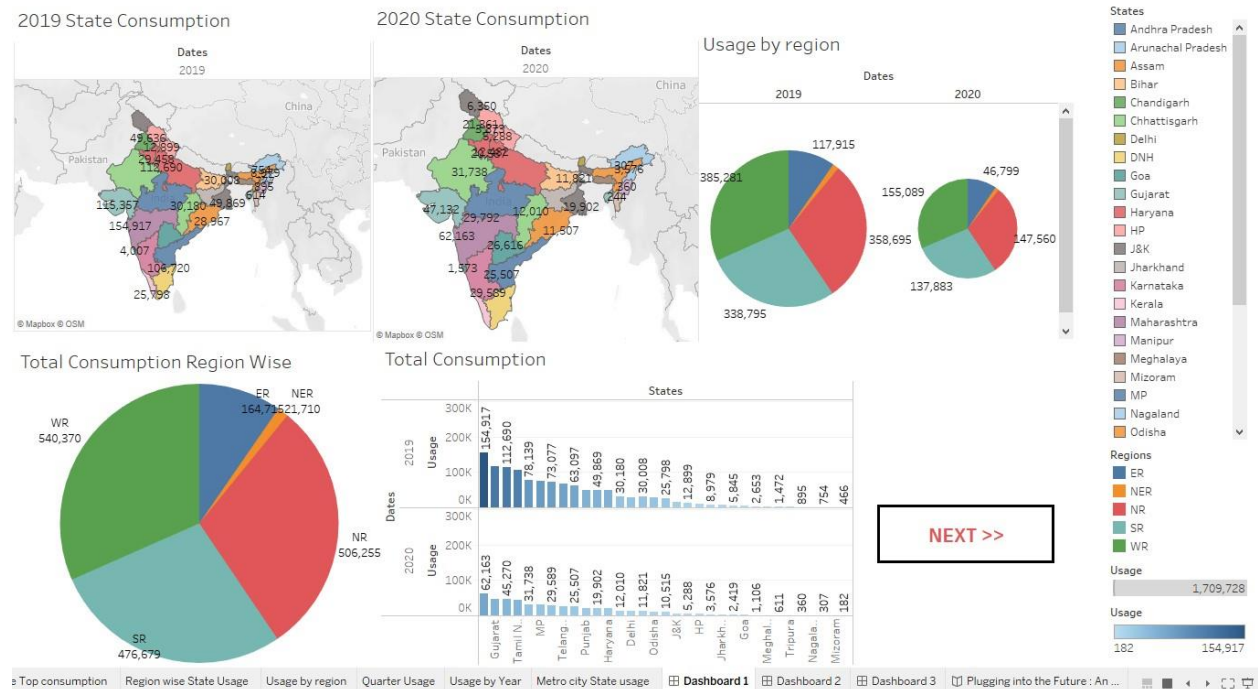
2019 State Consumption 2020 State Consumption Total Consumption Usage By Region Top N Bottom N 2019 Monthwise Consumption 2020 Monthwise Consumption Total Consumption Region Wise

Metro city State usage



mpion Total Consumption Region Wise Usage Before and After Lokdown Month wise Top consumption Region wise State Usage Usage by region Quarter Usage Usage by Year Metro city State usage

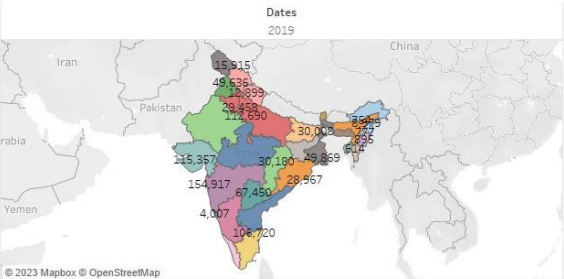
DASHBOARD:



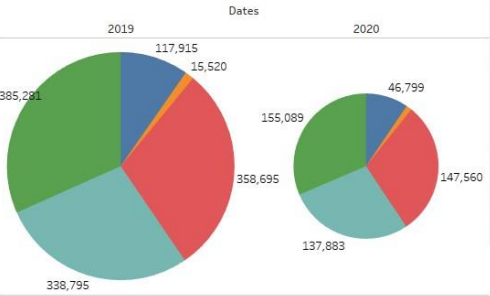
Quarter Usage



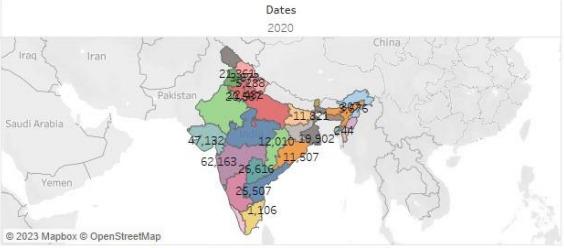
2019 State Consumption



Usage by Year



2020 State Consumption

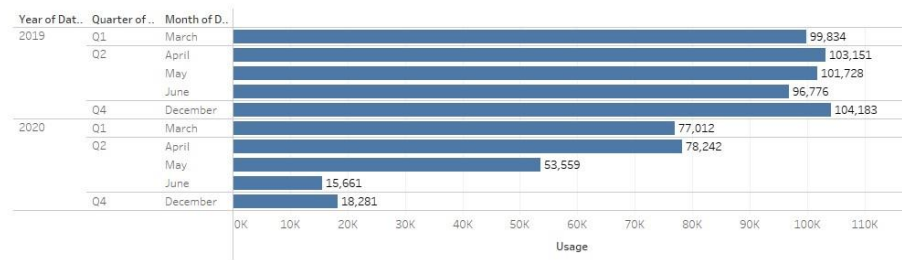


HOME

STORY:

Plugging into the Future : An Exploration of Electricity Consumption Patterns

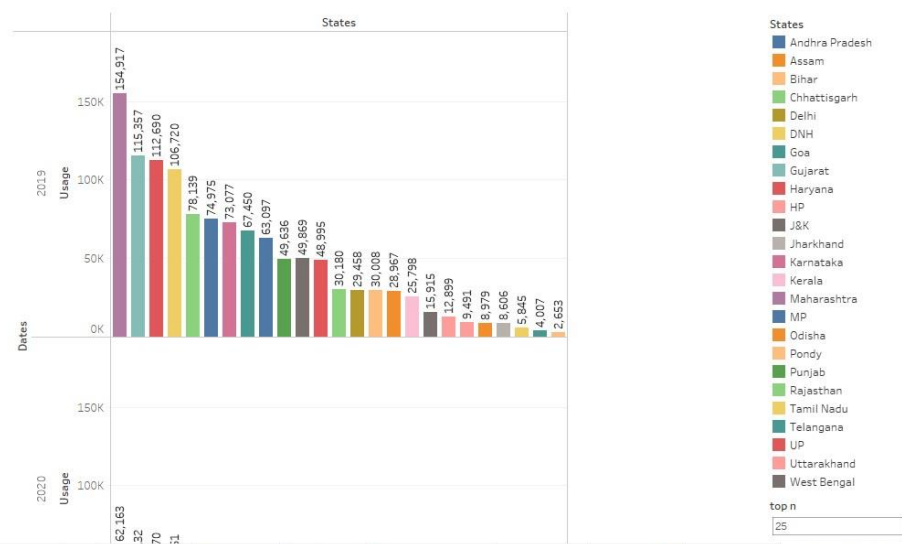
Consumption in India. It shows total Region Consumption of electricity in 2019 & 2020. Here you can see the electricity usage before and during Lockdown.



Top consumption Region wise State Usage Usage by region Quarter Usage Usage by Year Metro city State usage Dashboard 1 Dashboard 2 Dashboard 3 Plugging into the Future : A...

Plugging into the Future : An Exploration of Electricity Consumption Patterns

Consumption of electricity. It shows you that the electricity consumption by Region. By this you can find out the top electricity consuming states in India. By this India.

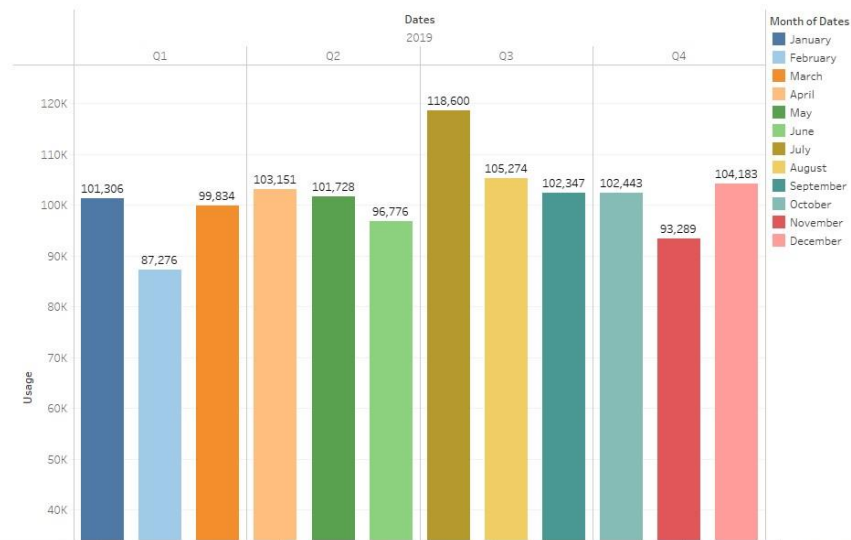


Top consumption Region wise State Usage Usage by region Quarter Usage Usage by Year Metro city State usage Dashboard 1 Dashboard 2 Dashboard 3 Plugging into the Future : A...

Plugging into the Future : An Exploration of Electricity Consumption Patterns

By this you can find out the less electricity consuming states in India.

It shows that 2019 Month wise electricity consumption in India.



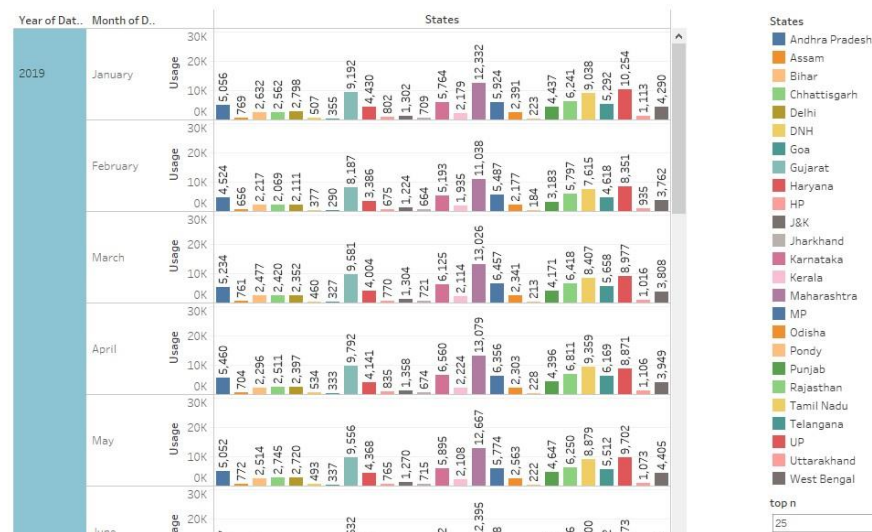
Top consumption Region wise State Usage Usage by region Quarter Usage Usage by Year Metro city State usage Dashboard 1 Dashboard 2 Dashboard 3 Plugging into the Future : A...

Plugging into the Future : An Exploration of Electricity Consumption Patterns

By this you can see the electricity usage before and during Lockdown.

It shows the month wise Top consumption in 2019 & 2020.

By this 2019



Top consumption Region wise State Usage Usage by region Quarter Usage Usage by Year Metro city State usage Dashboard 1 Dashboard 2 Dashboard 3 Plugging into the Future : A...

4. ADVANTAGES & DISADVANTAGES:

ADVANTAGES:

Cost savings: By analyzing electricity consumption patterns, businesses and individuals can identify areas of excessive energy use and make changes to reduce their energy consumption, which can lead to significant cost savings on electricity bills.

Increased efficiency: Analyzing electricity consumption can help businesses and individuals identify inefficiencies in their energy usage and make changes to increase efficiency, such as upgrading to more energy-efficient appliances or lighting systems.

Environmental benefits: Reducing electricity consumption can help to reduce carbon emissions and environmental impact, making it an important part of sustainability efforts.

Predictive maintenance: Analysis of electricity consumption can help identify potential equipment failures or maintenance needs, allowing for proactive maintenance that can prevent downtime and improve equipment lifespan.

Improved load management: By analyzing electricity consumption patterns, businesses can better manage their energy demand, potentially avoiding peak pricing and reducing strain on the power grid.

Energy planning: Analysis of electricity consumption data can help businesses and individuals make informed decisions about energy investments, such as installing solar panels or upgrading to energy-efficient HVAC systems .

DISADVANTAGES:

Limited scope: Analysis of electricity consumption patterns may only provide information on a particular aspect of energy usage, such as the amount of electricity consumed over a specific time period or the usage pattern of a particular appliance. It may not provide a complete picture of overall energy usage or factors that contribute to it.

Lack of context: Analysis of electricity consumption patterns may not provide sufficient context to fully understand the reasons behind energy consumption patterns. For example, a spike in energy usage during a particular time of day may be due to a specific event or circumstance, but without additional context, it may be difficult to determine the cause.

Data accuracy: The accuracy of the data used to analyze electricity consumption patterns is critical. Any errors or inconsistencies in the data can significantly impact the validity of the analysis and the resulting insights

Cost and complexity: Conducting a detailed analysis of electricity consumption patterns can be complex and expensive, requiring specialized equipment and expertise. This may make it difficult for individuals or organizations with limited resources to conduct such an analysis.

Privacy concerns: Analyzing electricity consumption patterns may raise privacy concerns, as it involves collecting and analyzing data on individuals' energy usage patterns. This could potentially reveal personal information or habits that some people may prefer to keep private.

5. APPLICATIONS :

There are many applications of analyzing electricity consumption patterns, including:

Energy Efficiency: Understanding how and when electricity is used can help identify opportunities for energy efficiency improvements. By analyzing consumption patterns, it is possible to identify areas of wastage and take steps to reduce energy consumption.

Demand Response: Electricity consumption patterns can be used to predict peak demand periods, which can be used to implement demand response programs. These programs can incentivize consumers to shift their electricity consumption to off-peak periods, reducing strain on the grid during peak demand periods.

Load Forecasting: Electricity consumption patterns can be used to forecast future electricity demand. Load forecasting is important for energy suppliers to ensure they can meet demand and avoid blackouts or brownouts.

Smart Grid Optimization: Analyzing electricity consumption patterns can help optimize the operation of a smart grid. By collecting and analyzing data on electricity consumption, it is possible to identify areas of inefficiency and take steps to improve the efficiency of the grid.

Carbon Emissions Reduction: Understanding electricity consumption patterns can help identify opportunities to reduce carbon emissions. For example, by identifying times when renewable energy sources are most abundant, it is possible to shift electricity consumption to those times, reducing the need for fossil fuel-powered electricity generation.

Overall, analyzing electricity consumption patterns is a key tool for improving energy efficiency, reducing carbon emissions, and ensuring a reliable supply of electricity.

6. CONCLUSION

Conclusion of electricity consumption patterns

Electricity consumption patterns vary widely depending on several factors such as geographical location, climate, population density, economic development, and lifestyle choices. However, some general trends can be observed.

In developed countries, electricity consumption is typically higher due to higher levels of economic activity, larger homes, and greater reliance on appliances and electronic devices. In contrast, developing countries tend to have lower levels of electricity consumption, often due to lower levels of economic development and less widespread access to electricity.

In terms of seasonality, electricity consumption tends to be higher in the summer and winter months due to increased demand for air conditioning and heating, respectively. There are also daily fluctuations in electricity demand, with peak consumption occurring during daytime hours and lower demand during overnight hours.

Renewable energy sources such as solar and wind power are becoming increasingly popular as a way to reduce reliance on fossil fuels and decrease carbon emissions. However, the intermittent nature of these sources means that energy storage and backup systems are needed to ensure reliable electricity supply.

Overall, understanding electricity consumption patterns is important for policymakers, utility companies, and individuals looking to reduce energy use and decrease environmental impact.

7. Future scope:

Future scope of electricity consumption patterns

The future scope of electricity consumption patterns is expected to be shaped by various factors such as technological advancements, climate change, policy and regulatory changes, and consumer behavior.

One significant trend is the increasing adoption of renewable energy sources such as solar and wind power, which are expected to account for a larger share of the electricity mix in the future. This shift towards renewable energy is likely to change the way electricity is generated, transmitted, and consumed.

Another trend is the development of energy-efficient technologies and smart grid infrastructure, which can help reduce electricity demand and optimize energy usage. With the rise of the Internet of Things (IoT), homes and businesses can be connected to a network of sensors and devices, allowing for more efficient energy use and management.

Consumer behavior is also expected to play a role in shaping electricity consumption patterns. As consumers become more aware of the environmental impact of their energy use, they may seek out energy-efficient appliances and adopt behaviors that reduce their energy consumption.

Overall, the future of electricity consumption patterns is likely to be more sustainable and efficient, driven by technological advancements, policy changes, and consumer behavior.

.....